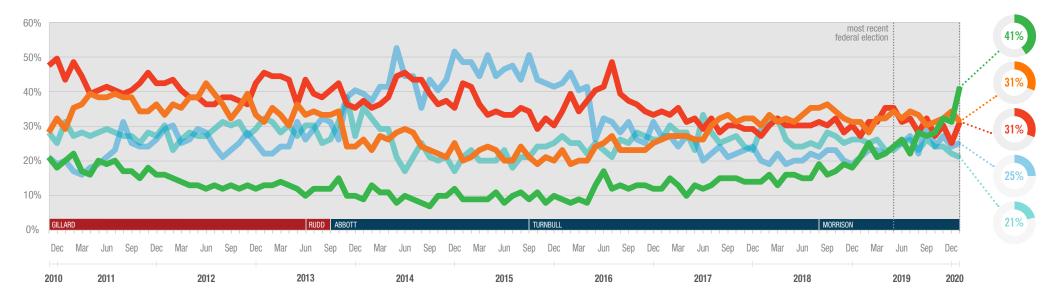
# IPSOS ISSUES MONITOR JANUARY 2020

The top issues facing Australia

Mark Davis Managing Director ANZ mark.davis@ipsos.com (\$ (03) 9946 0826 Lucy Brown Senior Research Manager Ducy.brown@ipsos.com (03) 9946 0888



Each month we ask 1,000 Australians to select the three most important issues facing the nation. The top five issues facing Australia in January 2020 are shown below. A summary of all issues facing Australia can be found overleaf. If you would like to know more about the Ipsos Issues Monitor, or Ipsos Public Affairs, please contact Mark Davis or Lucy Brown.



Cost of Living Environment Healthcare The Economy Crime 31% ..... 21% ..... **JAN 20** 31%..... 25% ..... 41% ..... 24% ..... 34% ..... 35% ..... 24% ..... 23% ..... **MAY 19** 

Party most capable to manage the top issues facing Australia

| COALITION | 23%                                     |
|-----------|-----------------------------------------|
| ALP       | 20%                                     |
| GREENS    | ▼ 21%                                   |
| OTHER     | 5%                                      |
|           | Don't know: <b>19%</b> None: <b>11%</b> |

| 32% |                           |
|-----|---------------------------|
| 26% |                           |
| 5%  |                           |
| 5%  |                           |
|     | Don't know: 21% None: 11% |

| 30% |                                         |
|-----|-----------------------------------------|
| 30% |                                         |
| 6%  |                                         |
| 4%  |                                         |
|     | Don't know: <b>19%</b> None: <b>11%</b> |

| <b>4</b> U /0 |                          |
|---------------|--------------------------|
| 24%           |                          |
| 5%            |                          |
| 5%            |                          |
|               | Don't know: 17% None: 9% |

100



Don't know: 22% None: 12%

329

### **IPSOS ISSUES MONITOR JANUARY 2020**

lpsos

The top issues facing Australia

Mark Davis Managing Director ANZ mark.davis@ipsos.com (03) 9946 0826 Lucy Brown Senior Research Manager Ducy.brown@ipsos.com (03) 9946 0888

|            |                      | 2010 | 2011 | 2012 | 2013 | 2014 | 2015 | 2016 | 2017 | 2018 | JAN<br>2019 | FEB<br>2019 | MAR<br>2019 | APR<br>2019 | MAY<br>2019 | JUN<br>2019 | JUL<br>2019 | AUG<br>2019 | SEP<br>2019 | 0CT<br>2019 | NOV<br>2019 | DEC<br>2019 | JAN<br>2020 |
|------------|----------------------|------|------|------|------|------|------|------|------|------|-------------|-------------|-------------|-------------|-------------|-------------|-------------|-------------|-------------|-------------|-------------|-------------|-------------|
| Ÿ          | Environment          | 20%  | 18%  | 13%  | 12%  | 10%  | 10%  | 12%  | 13%  | 16%  | 21%         | 25%         | 21%         | 22%         | 24%         | 26%         | 22%         | 28%         | 27%         | 28%         | 32%         | 31%         | 41%         |
|            | Cost of Living       | 30%  | 36%  | 36%  | 32%  | 25%  | 21%  | 23%  | 29%  | 33%  | 31%         | 28%         | 32%         | 32%         | 34%         | 32%         | 34%         | 33%         | 30%         | 31%         | 32%         | 34%         | 31%         |
|            | Healthcare           | 48%  | 42%  | 39%  | 41%  | 39%  | 34%  | 38%  | 31%  | 30%  | 27%         | 31%         | 31%         | 35%         | 35%         | 31%         | 32%         | 28%         | 32%         | 27%         | 30%         | 25%         | 31%         |
|            | The Economy          | 20%  | 22%  | 26%  | 29%  | 42%  | 45%  | 33%  | 24%  | 21%  | 21%         | 23%         | 23%         | 22%         | 24%         | 25%         | 27%         | 22%         | 31%         | 24%         | 27%         | 24%         | 25%         |
| <b>@</b> _ | Crime                | 26%  | 28%  | 28%  | 30%  | 24%  | 22%  | 25%  | 27%  | 27%  | 26%         | 25%         | 26%         | 23%         | 23%         | 25%         | 26%         | 23%         | 26%         | 24%         | 24%         | 22%         | 21%         |
|            | Housing              | 24%  | 21%  | 19%  | 18%  | 15%  | 18%  | 20%  | 27%  | 24%  | 23%         | 20%         | 20%         | 19%         | 22%         | 23%         | 19%         | 20%         | 19%         | 19%         | 20%         | 20%         | 18%         |
|            | Unemployment         | 10%  | 10%  | 17%  | 21%  | 26%  | 26%  | 24%  | 23%  | 18%  | 14%         | 15%         | 17%         | 14%         | 15%         | 16%         | 18%         | 15%         | 18%         | 19%         | 17%         | 18%         | 18%         |
|            | Drug Abuse           | 13%  | 12%  | 12%  | 12%  | 13%  | 16%  | 17%  | 16%  | 15%  | 16%         | 16%         | 13%         | 12%         | 12%         | 13%         | 14%         | 16%         | 13%         | 19%         | 13%         | 15%         | 15%         |
|            | Immigration          | 19%  | 23%  | 22%  | 23%  | 20%  | 20%  | 20%  | 19%  | 21%  | 26%         | 19%         | 22%         | 21%         | 18%         | 17%         | 18%         | 17%         | 19%         | 14%         | 17%         | 17%         | 15%         |
|            | Population           | 10%  | 8%   | 7%   | 7%   | 6%   | 6%   | 6%   | 8%   | 13%  | 11%         | 15%         | 11%         | 15%         | 13%         | 11%         | 10%         | 13%         | 13%         | 11%         | 13%         | 13%         | 14%         |
|            | Poverty              | 10%  | 10%  | 10%  | 11%  | 13%  | 12%  | 13%  | 14%  | 15%  | 14%         | 15%         | 13%         | 14%         | 14%         | 17%         | 16%         | 20%         | 17%         | 16%         | 17%         | 18%         | 13%         |
|            | Petrol Prices        | 9%   | 15%  | 14%  | 11%  | 8%   | 4%   | 4%   | 6%   | 11%  | 8%          | 7%          | 9%          | 10%         | 8%          | 9%          | 8%          | 12%         | 7%          | 16%         | 9%          | 8%          | 12%         |
|            | Education            | 15%  | 12%  | 16%  | 19%  | 20%  | 17%  | 18%  | 14%  | 13%  | 14%         | 13%         | 13%         | 13%         | 13%         | 12%         | 13%         | 11%         | 12%         | 10%         | 11%         | 16%         | 10%         |
|            | Personal Debt        | 15%  | 13%  | 12%  | 9%   | 6%   | 5%   | 7%   | 10%  | 10%  | 10%         | 11%         | 11%         | 11%         | 10%         | 10%         | 10%         | 10%         | 9%          | 12%         | 11%         | 11%         | 8%          |
|            | Defence              | 5%   | 4%   | 3%   | 3%   | 8%   | 16%  | 12%  | 14%  | 8%   | 8%          | 8%          | 8%          | 7%          | 9%          | 7%          | 7%          | 7%          | 9%          | 5%          | 6%          | 8%          | 7%          |
|            | Transport            | 10%  | 10%  | 10%  | 9%   | 7%   | 7%   | 8%   | 8%   | 10%  | 9%          | 8%          | 11%         | 9%          | 9%          | 8%          | 9%          | 8%          | 8%          | 9%          | 9%          | 8%          | 7%          |
|            | Taxation             | 6%   | 7%   | 8%   | 6%   | 8%   | 10%  | 10%  | 8%   | 8%   | 8%          | 8%          | 8%          | 9%          | 10%         | 9%          | 8%          | 6%          | 4%          | 6%          | 6%          | 5%          | 5%          |
|            | Indigenous<br>Issues | 4%   | 3%   | 3%   | 2%   | 2%   | 2%   | 3%   | 3%   | 3%   | 4%          | 6%          | 3%          | 5%          | 2%          | 5%          | 5%          | 4%          | 3%          | 4%          | 3%          | 4%          | 3%          |
|            | Racism               | 6%   | 6%   | 5%   | 6%   | 7%   | 8%   | 8%   | 7%   | 5%   | 8%          | 6%          | 6%          | 7%          | 5%          | 5%          | 5%          | 6%          | 4%          | 4%          | 4%          | 4%          | 3%          |

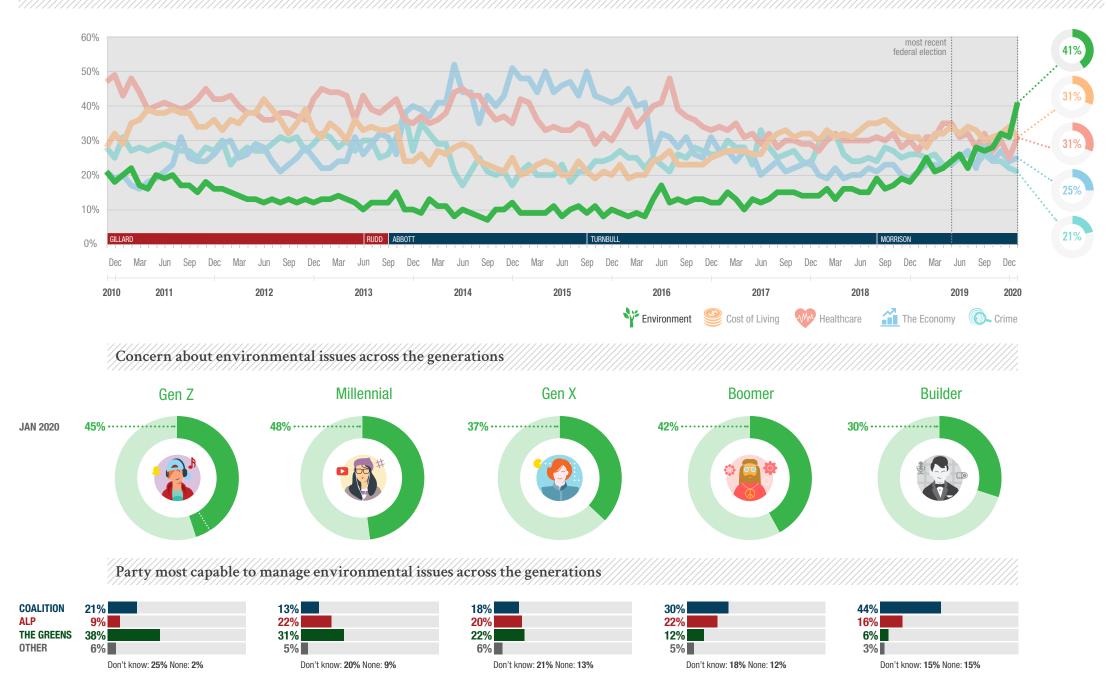


#### **IPSOS ISSUES MONITOR JANUARY 2020**

The top issues facing Australia - a focus on environmental concerns



Joe Curran Senior Research Manager Die.curran@ipsos.com (0) (03) 9946 0847



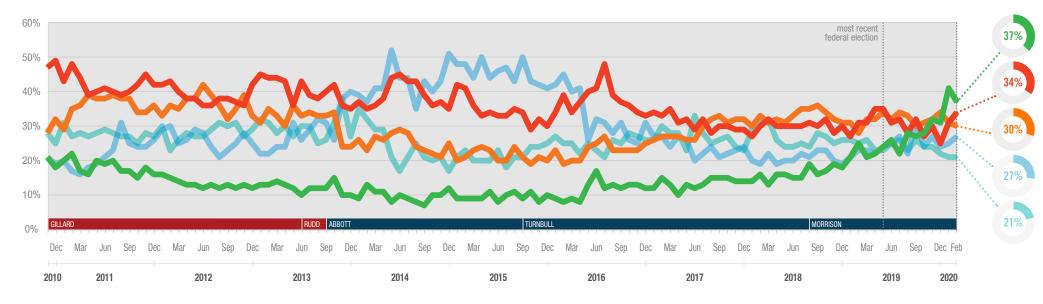
# IPSOS ISSUES MONITOR FEBRUARY 2020

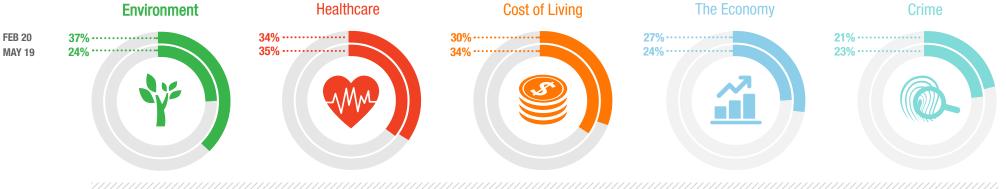
The top issues facing Australia

Mark Davis Managing Director ANZ mark.davis@ipsos.com (\$ (03) 9946 0826 Lucy Brown Senior Research Manager Ducy.brown@ipsos.com (03) 9946 0888



Each month we ask 1,000 Australians to select the three most important issues facing the nation. The top five issues facing Australia in February 2020 are shown below. A summary of all issues facing Australia can be found overleaf. If you would like to know more about the Ipsos Issues Monitor, or Ipsos Public Affairs, please contact Mark Davis or Lucy Brown.





Party most capable to manage the top issues facing Australia

| COALITION | 21%                       |
|-----------|---------------------------|
| ALP       | 19%                       |
| GREENS    | 25%                       |
| OTHER     | 5%                        |
|           | Don't know: 20% None: 10% |

| 27% |                          |
|-----|--------------------------|
| 35% |                          |
| 4%  |                          |
| 5%  |                          |
|     | Don't know: 20% None: 9% |

| 31% |                           |
|-----|---------------------------|
| 27% |                           |
| 3%  |                           |
| 5%  |                           |
|     | Don't know: 23% None: 11% |

| 37% |                           |
|-----|---------------------------|
| 23% |                           |
| 3%  |                           |
| 4%  |                           |
|     | Don't know: 21% None: 11% |

| 30% |                           |
|-----|---------------------------|
| 21% |                           |
| 4%  |                           |
| 6%  |                           |
|     | Don't know: 27% None: 12% |

#### **IPSOS ISSUES MONITOR FEBRUARY 2020**

Ipsos

The top issues facing Australia

Mark Davis Managing Director ANZ mark.davis@ipsos.com (03) 9946 0826 Lucy Brown Senior Research Manager Ducy.brown@ipsos.com (03) 9946 0888



|            |                      | 2010 | 2011 | 2012 | 2013 | 2014 | 2015 | 2016 | 2017 | 2018 | JAN<br>2019 | FEB<br>2019 | MAR<br>2019 | APR<br>2019 | MAY<br>2019 | JUN<br>2019 | JUL<br>2019 | AUG<br>2019 | SEP<br>2019 | 0CT<br>2019 | NOV<br>2019 | DEC<br>2019 | JAN<br>2020 | FEB<br>2020 |
|------------|----------------------|------|------|------|------|------|------|------|------|------|-------------|-------------|-------------|-------------|-------------|-------------|-------------|-------------|-------------|-------------|-------------|-------------|-------------|-------------|
| Y          | Environment          | 20%  | 18%  | 13%  | 12%  | 10%  | 10%  | 12%  | 13%  | 16%  | 21%         | 25%         | 21%         | 22%         | 24%         | 26%         | 22%         | 28%         | 27%         | 28%         | 32%         | 31%         | 41%         | 37%         |
|            | Healthcare           | 48%  | 42%  | 39%  | 41%  | 39%  | 34%  | 38%  | 31%  | 30%  | 27%         | 31%         | 31%         | 35%         | 35%         | 31%         | 32%         | 28%         | 32%         | 27%         | 30%         | 25%         | 31%         | 34%         |
| ٩          | Cost of Living       | 30%  | 36%  | 36%  | 32%  | 25%  | 21%  | 23%  | 29%  | 33%  | 31%         | 28%         | 32%         | 32%         | 34%         | 32%         | 34%         | 33%         | 30%         | 31%         | 32%         | 34%         | 31%         | 30%         |
| <u></u>    | The Economy          | 20%  | 22%  | 26%  | 29%  | 42%  | 45%  | 33%  | 24%  | 21%  | 21%         | 23%         | 23%         | 22%         | 24%         | 25%         | 27%         | 22%         | 31%         | 24%         | 27%         | 24%         | 25%         | 27%         |
| <b>@</b> _ | Crime                | 26%  | 28%  | 28%  | 30%  | 24%  | 22%  | 25%  | 27%  | 27%  | 26%         | 25%         | 26%         | 23%         | 23%         | 25%         | 26%         | 23%         | 26%         | 24%         | 24%         | 22%         | 21%         | 21%         |
|            | Housing              | 24%  | 21%  | 19%  | 18%  | 15%  | 18%  | 20%  | 27%  | 24%  | 23%         | 20%         | 20%         | 19%         | 22%         | 23%         | 19%         | 20%         | 19%         | 19%         | 20%         | 20%         | 18%         | 20%         |
|            | Unemployment         | 10%  | 10%  | 17%  | 21%  | 26%  | 26%  | 24%  | 23%  | 18%  | 14%         | 15%         | 17%         | 14%         | 15%         | 16%         | 18%         | 15%         | 18%         | 19%         | 17%         | 18%         | 18%         | 16%         |
|            | Poverty              | 10%  | 10%  | 10%  | 11%  | 13%  | 12%  | 13%  | 14%  | 15%  | 14%         | 15%         | 13%         | 14%         | 14%         | 17%         | 16%         | 20%         | 17%         | 16%         | 17%         | 18%         | 13%         | 15%         |
|            | Education            | 15%  | 12%  | 16%  | 19%  | 20%  | 17%  | 18%  | 14%  | 13%  | 14%         | 13%         | 13%         | 13%         | 13%         | 12%         | 13%         | 11%         | 12%         | 10%         | 11%         | 16%         | 10%         | 14%         |
|            | Immigration          | 19%  | 23%  | 22%  | 23%  | 20%  | 20%  | 20%  | 19%  | 21%  | 26%         | 19%         | 22%         | 21%         | 18%         | 17%         | 18%         | 17%         | 19%         | 14%         | 17%         | 17%         | 15%         | 14%         |
|            | Drug Abuse           | 13%  | 12%  | 12%  | 12%  | 13%  | 16%  | 17%  | 16%  | 15%  | 16%         | 16%         | 13%         | 12%         | 12%         | 13%         | 14%         | 16%         | 13%         | 19%         | 13%         | 15%         | 15%         | 14%         |
|            | Population           | 10%  | 8%   | 7%   | 7%   | 6%   | 6%   | 6%   | 8%   | 13%  | 11%         | 15%         | 11%         | 15%         | 13%         | 11%         | 10%         | 13%         | 13%         | 11%         | 13%         | 13%         | 14%         | 12%         |
|            | Transport            | 10%  | 10%  | 10%  | 9%   | 7%   | 7%   | 8%   | 8%   | 10%  | 9%          | 8%          | 11%         | 9%          | 9%          | 8%          | 9%          | 8%          | 8%          | 9%          | 9%          | 8%          | 7%          | 9%          |
|            | Petrol Prices        | 9%   | 15%  | 14%  | 11%  | 8%   | 4%   | 4%   | 6%   | 11%  | 8%          | 7%          | 9%          | 10%         | 8%          | 9%          | 8%          | 12%         | 7%          | 16%         | 9%          | 8%          | 12%         | 8%          |
|            | Personal Debt        | 15%  | 13%  | 12%  | 9%   | 6%   | 5%   | 7%   | 10%  | 10%  | 10%         | 11%         | 11%         | 11%         | 10%         | 10%         | 10%         | 10%         | 9%          | 12%         | 11%         | 11%         | 8%          | 8%          |
|            | Taxation             | 6%   | 7%   | 8%   | 6%   | 8%   | 10%  | 10%  | 8%   | 8%   | 8%          | 8%          | 8%          | 9%          | 10%         | 9%          | 8%          | 6%          | 4%          | 6%          | 6%          | 5%          | 5%          | 7%          |
|            | Defence              | 5%   | 4%   | 3%   | 3%   | 8%   | 16%  | 12%  | 14%  | 8%   | 8%          | 8%          | 8%          | 7%          | 9%          | 7%          | 7%          | 7%          | 9%          | 5%          | 6%          | 8%          | 7%          | 6%          |
|            | Indigenous<br>Issues | 4%   | 3%   | 3%   | 2%   | 2%   | 2%   | 3%   | 3%   | 3%   | 4%          | 6%          | 3%          | 5%          | 2%          | 5%          | 5%          | 4%          | 3%          | 4%          | 3%          | 4%          | 3%          | 5%          |
|            | Racism               | 6%   | 6%   | 5%   | 6%   | 7%   | 8%   | 8%   | 7%   | 5%   | 8%          | 6%          | 6%          | 7%          | 5%          | 5%          | 5%          | 6%          | 4%          | 4%          | 4%          | 4%          | 3%          | 5%          |

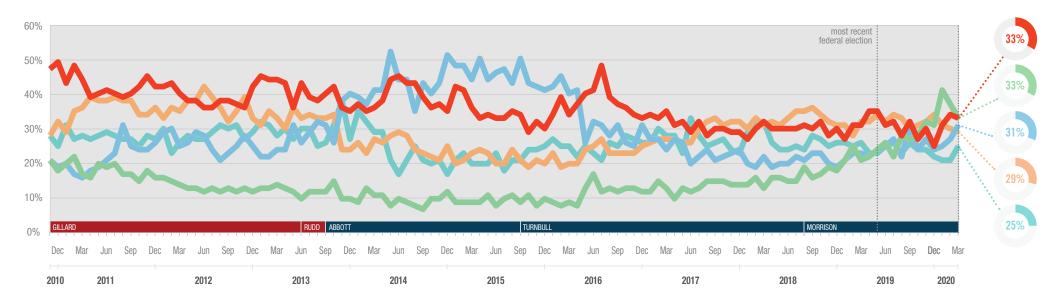
# IPSOS ISSUES MONITOR MARCH 2020

The top issues facing Australia

Mark Davis Managing Director ANZ mark.davis@ipsos.com (\$ (03) 9946 0826 Lucy Brown Senior Research Manager Ducy.brown@ipsos.com (03) 9946 0888



Each month we ask 1,000 Australians to select the three most important issues facing the nation. The top five issues facing Australia in March 2020 are shown below. A summary of all issues facing Australia can be found overleaf. If you would like to know more about the Ipsos Issues Monitor, or Ipsos Public Affairs, please contact Mark Davis or Lucy Brown.





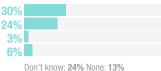
| COALITION | 28%                       |
|-----------|---------------------------|
| ALP       | 33%                       |
| GREENS    | <b>5%</b>                 |
| OTHER     | 4%                        |
|           | Don't know: 19% None: 10% |

| 22% |                                         |
|-----|-----------------------------------------|
| 22% |                                         |
| 22% |                                         |
| 5%  |                                         |
|     | Don't know: <b>19%</b> None: <b>10%</b> |

| 38%        |   |
|------------|---|
|            |   |
| <b>27%</b> |   |
| 4%         |   |
| 3%         |   |
|            | D |

Don't know: 18% None: 10%

| 31% |                      |           | 3 |
|-----|----------------------|-----------|---|
| 28% |                      |           | 2 |
| 4%  |                      |           |   |
| 4%  |                      |           |   |
| .,. | n't know: <b>21%</b> | None: 12% |   |



© 2020 Ipsos. All rights reserved.



#### **IPSOS ISSUES MONITOR MARCH 2020**

The top issues facing Australia

Mark Davis Managing Director ANZ mark.davis@ipsos.com (03) 9946 0826 Lucy Brown Senior Research Manager Ducy.brown@ipsos.com (03) 9946 0888



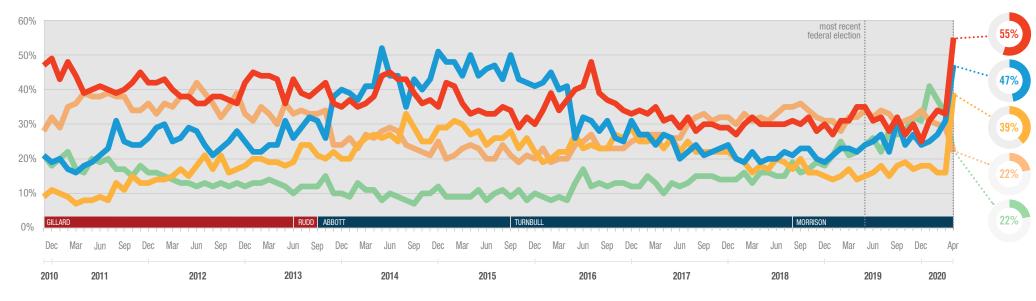
|          |                   | 2010 | 2011        | 2012 | 2013 | 2014 | 2015 | 2016 | 2017 | 2018 | 2019 | JAN 2020 | FEB 2020 | MAR 2020 |
|----------|-------------------|------|-------------|------|------|------|------|------|------|------|------|----------|----------|----------|
|          | Healthcare        | 48%  | <b>42</b> % | 39%  | 41%  | 39%  | 34%  | 38%  | 31%  | 30%  | 30%  | 31%      | 34%      | 33%      |
| Ŷ        | Environment       | 20%  | 18%         | 13%  | 12%  | 10%  | 10%  | 12%  | 13%  | 16%  | 26%  | 41%      | 37%      | 33%      |
|          | The Economy       | 20%  | 22%         | 26%  | 29%  | 42%  | 45%  | 33%  | 24%  | 21%  | 24%  | 25%      | 27%      | 31%      |
|          | Cost of Living    | 30%  | 36%         | 36%  | 32%  | 25%  | 21%  | 23%  | 29%  | 33%  | 32%  | 31%      | 30%      | 29%      |
| <b>_</b> | Crime             | 26%  | 28%         | 28%  | 30%  | 24%  | 22%  | 25%  | 27%  | 27%  | 24%  | 21%      | 21%      | 25%      |
|          | Housing           | 24%  | 21%         | 19%  | 18%  | 15%  | 18%  | 20%  | 27%  | 24%  | 20%  | 18%      | 20%      | 18%      |
|          | Immigration       | 19%  | 23%         | 22%  | 23%  | 20%  | 20%  | 20%  | 19%  | 21%  | 19%  | 15%      | 14%      | 17%      |
|          | Unemployment      | 10%  | 10%         | 17%  | 21%  | 26%  | 26%  | 24%  | 23%  | 18%  | 16%  | 18%      | 16%      | 16%      |
|          | Poverty           | 10%  | 10%         | 10%  | 11%  | 13%  | 12%  | 13%  | 14%  | 15%  | 16%  | 13%      | 15%      | 16%      |
|          | Education         | 15%  | 12%         | 16%  | 19%  | 20%  | 17%  | 18%  | 14%  | 13%  | 13%  | 10%      | 14%      | 13%      |
|          | Drug Abuse        | 13%  | 12%         | 12%  | 12%  | 13%  | 16%  | 17%  | 16%  | 15%  | 14%  | 15%      | 14%      | 12%      |
|          | Population        | 10%  | 8%          | 7%   | 7%   | 6%   | 6%   | 6%   | 8%   | 13%  | 12%  | 14%      | 12%      | 12%      |
|          | Personal Debt     | 15%  | 13%         | 12%  | 9%   | 6%   | 5%   | 7%   | 10%  | 10%  | 10%  | 8%       | 8%       | 9%       |
|          | Petrol Prices     | 9%   | 15%         | 14%  | 11%  | 8%   | 4%   | 4%   | 6%   | 11%  | 9%   | 12%      | 8%       | 8%       |
|          | Transport         | 10%  | 10%         | 10%  | 9%   | 7%   | 7%   | 8%   | 8%   | 10%  | 9%   | 7%       | 9%       | 7%       |
|          | Taxation          | 6%   | 7%          | 8%   | 6%   | 8%   | 10%  | 10%  | 8%   | 8%   | 7%   | 5%       | 7%       | 7%       |
|          | Defence           | 5%   | 4%          | 3%   | 3%   | 8%   | 16%  | 12%  | 14%  | 8%   | 7%   | 7%       | 6%       | 7%       |
|          | Indigenous Issues | 4%   | 3%          | 3%   | 2%   | 2%   | 2%   | 3%   | 3%   | 3%   | 4%   | 3%       | 5%       | 4%       |
|          | Racism            | 6%   | 6%          | 5%   | 6%   | 7%   | 8%   | 8%   | 7%   | 5%   | 5%   | 3%       | 5%       | 4%       |
|          |                   |      |             |      |      |      |      |      |      |      |      |          |          |          |

### **IPSOS ISSUES MONITOR APRIL 2020**

#### The top issues facing Australia – concerns during COVID-19

David Elliott Director, Public Affairs David.Elliott@ipsos.com (02) 9900 5159

The Ipsos Issues Monitor is Australia's longest running ongoing survey of community concerns. We've checked-in with 1000 Australians' worries each and every month for more than a decade. So, what are we most concerned about amid the COVID-19 crisis, how much have our worries changed and which political party do we believe is most capable to navigate these waters?



The Economy Cost of Living Healthcare Unemployment The Environment 47% ..... 22%------**APR 20** 55% ..... 39% ..... 22% ..... 35% ..... 24% ..... 15% ..... 34% ..... 24% ..... **MAY 19** 

Party most capable to manage the top issues facing Australia

| COALITION | 34%                      |
|-----------|--------------------------|
| ALP       | 29%                      |
| GREENS    | 7%                       |
| OTHER     | 3%                       |
|           | Don't know: 21% None: 5% |

lpsos

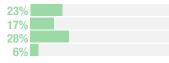
| 43% |                          |
|-----|--------------------------|
| 22% |                          |
| 5%  |                          |
| 3%  |                          |
|     | Don't know: 21% None: 6% |

| 34% |                          |
|-----|--------------------------|
| 28% |                          |
| 6%  |                          |
| 3%  |                          |
|     | Don't know: 22% None: 7% |

| 4% |       |       |     |       |    |
|----|-------|-------|-----|-------|----|
|    | Don't | know: | 24% | None: | 8% |

33%

6%



Don't know: 22% None: 5%



#### **IPSOS ISSUES MONITOR APRIL 2020**

The top issues facing Australia – concerns during COVID-19

David Elliott Director, Public Affairs David.Elliott@ipsos.com



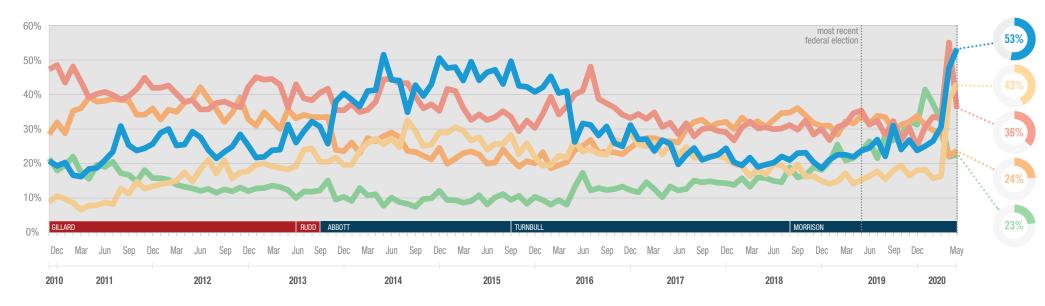
|    |                   | 2010 | 2011 | 2012 | 2013 | 2014 | 2015 | 2016 | 2017 | 2018 | 2019 | JAN 2020 | FEB 2020 | MAR 2020 | APR 2020 |
|----|-------------------|------|------|------|------|------|------|------|------|------|------|----------|----------|----------|----------|
| W  | Healthcare        | 48%  | 42%  | 39%  | 41%  | 39%  | 34%  | 38%  | 31%  | 30%  | 30%  | 31%      | 34%      | 33%      | 55%      |
|    | The Economy       | 20%  | 22%  | 26%  | 29%  | 42%  | 45%  | 33%  | 24%  | 21%  | 24%  | 25%      | 27%      | 31%      | 47%      |
| To | Unemployment      | 10%  | 10%  | 17%  | 21%  | 26%  | 26%  | 24%  | 23%  | 18%  | 16%  | 18%      | 16%      | 16%      | 39%      |
| 9  | Cost of Living    | 30%  | 36%  | 36%  | 32%  | 25%  | 21%  | 23%  | 29%  | 33%  | 32%  | 31%      | 30%      | 29%      | 22%      |
| Ÿ  | Environment       | 20%  | 18%  | 13%  | 12%  | 10%  | 10%  | 12%  | 13%  | 16%  | 26%  | 41%      | 37%      | 33%      | 22%      |
|    | Crime             | 26%  | 28%  | 28%  | 30%  | 24%  | 22%  | 25%  | 27%  | 27%  | 24%  | 21%      | 21%      | 25%      | 13%      |
|    | Poverty           | 10%  | 10%  | 10%  | 11%  | 13%  | 12%  | 13%  | 14%  | 15%  | 16%  | 13%      | 15%      | 16%      | 13%      |
|    | Housing           | 24%  | 21%  | 19%  | 18%  | 15%  | 18%  | 20%  | 27%  | 24%  | 20%  | 18%      | 20%      | 18%      | 13%      |
|    | Education         | 15%  | 12%  | 16%  | 19%  | 20%  | 17%  | 18%  | 14%  | 13%  | 13%  | 10%      | 14%      | 13%      | 12%      |
|    | Personal Debt     | 15%  | 13%  | 12%  | 9%   | 6%   | 5%   | 7%   | 10%  | 10%  | 10%  | 8%       | 8%       | 9%       | 12%      |
|    | Immigration       | 19%  | 23%  | 22%  | 23%  | 20%  | 20%  | 20%  | 19%  | 21%  | 19%  | 15%      | 14%      | 17%      | 11%      |
|    | Drug Abuse        | 13%  | 12%  | 12%  | 12%  | 13%  | 16%  | 17%  | 16%  | 15%  | 14%  | 15%      | 14%      | 12%      | 9%       |
|    | Population        | 10%  | 8%   | 7%   | 7%   | 6%   | 6%   | 6%   | 8%   | 13%  | 12%  | 14%      | 12%      | 12%      | 7%       |
|    | Taxation          | 6%   | 7%   | 8%   | 6%   | 8%   | 10%  | 10%  | 8%   | 8%   | 7%   | 5%       | 7%       | 7%       | 6%       |
|    | Transport         | 10%  | 10%  | 10%  | 9%   | 7%   | 7%   | 8%   | 8%   | 10%  | 9%   | 7%       | 9%       | 7%       | 4%       |
|    | Racism            | 6%   | 6%   | 5%   | 6%   | 7%   | 8%   | 8%   | 7%   | 5%   | 5%   | 3%       | 5%       | 4%       | 4%       |
|    | Petrol Prices     | 9%   | 15%  | 14%  | 11%  | 8%   | 4%   | 4%   | 6%   | 11%  | 9%   | 12%      | 8%       | 8%       | 4%       |
|    | Defence           | 5%   | 4%   | 3%   | 3%   | 8%   | 16%  | 12%  | 14%  | 8%   | 7%   | 7%       | 6%       | 7%       | 4%       |
|    | Indigenous Issues | 4%   | 3%   | 3%   | 2%   | 2%   | 2%   | 3%   | 3%   | 3%   | 4%   | 3%       | 5%       | 4%       | 3%       |

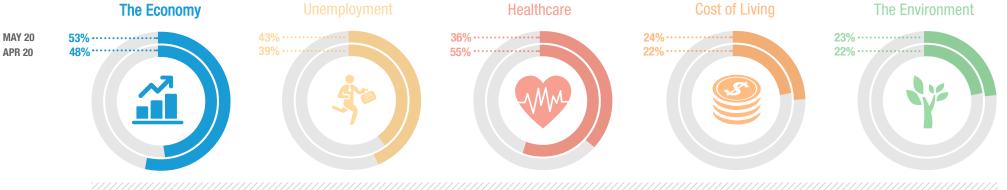
#### **IPSOS ISSUES MONITOR MAY 2020**

#### The top issues facing Australia – concerns during COVID-19

Mark Davis Managing Director Australia and New Zealand, Public Affairs Mark.Davis@ipsos.com (\$ (03) 9946 0826

The Ipsos Issues Monitor is Australia's longest running ongoing survey of community concerns. We've checked-in with 1000 Australians' worries each and every month for more than a decade. So, what are we most concerned about amid the COVID-19 crisis, how much have our worries changed and which political party do we believe is most capable to navigate these waters?





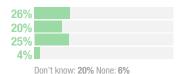
Party most capable to manage the top issues facing Australia

| COALITION | 42%                      |
|-----------|--------------------------|
| ALP       | 26%                      |
| GREENS    | 4%                       |
| OTHER     | 3%                       |
|           | Don't know: 20% None: 5% |

| 34% |                          |
|-----|--------------------------|
| 31% |                          |
| 4%  |                          |
| 3%  |                          |
|     | Don't know: 22% None: 5% |

| 3% |                          |
|----|--------------------------|
| 3% |                          |
| 5% |                          |
| 3% |                          |
|    | Don't know: 21% None: 5% |

| 37% |                          |
|-----|--------------------------|
| 27% |                          |
| 5%  |                          |
| 3%  |                          |
|     | Don't know: 21% None: 7% |



© 2020 Ipsos. All rights reserved.



#### **IPSOS ISSUES MONITOR MAY 2020**

The top issues facing Australia – concerns during COVID-19

Mark Davis

Managing Director Australia and New Zealand, Public Affairs

Mark.Davis@ipsos.com

**(**03) 9946 0826



|    |                   | 2010 | 2011 | 2012       | 2013 | 2014 | 2015 | 2016 | 2017 | 2018 | 2019 | JAN 2020 | FEB 2020 | MAR 2020 | APR 2020 | MAY 2020 |
|----|-------------------|------|------|------------|------|------|------|------|------|------|------|----------|----------|----------|----------|----------|
|    | The Economy       | 20%  | 22%  | <b>26%</b> | 29%  | 42%  | 45%  | 33%  | 24%  | 21%  | 24%  | 25%      | 27%      | 31%      | 48%      | 53%      |
| S  | Unemployment      | 10%  | 10%  | 17%        | 21%  | 26%  | 26%  | 24%  | 23%  | 18%  | 16%  | 18%      | 16%      | 16%      | 39%      | 43%      |
| WM | Healthcare        | 48%  | 42%  | 39%        | 41%  | 39%  | 34%  | 38%  | 31%  | 30%  | 30%  | 31%      | 34%      | 33%      | 55%      | 36%      |
| 9  | Cost of Living    | 30%  | 36%  | 36%        | 32%  | 25%  | 21%  | 23%  | 29%  | 33%  | 32%  | 31%      | 30%      | 29%      | 22%      | 24%      |
| Ÿ  | Environment       | 20%  | 18%  | 13%        | 12%  | 10%  | 10%  | 12%  | 13%  | 16%  | 26%  | 41%      | 37%      | 33%      | 22%      | 23%      |
|    | Crime             | 26%  | 28%  | 28%        | 30%  | 24%  | 22%  | 25%  | 27%  | 27%  | 24%  | 21%      | 21%      | 25%      | 13%      | 15%      |
|    | Housing           | 24%  | 21%  | 19%        | 18%  | 15%  | 18%  | 20%  | 27%  | 24%  | 20%  | 18%      | 20%      | 18%      | 13%      | 15%      |
|    | Education         | 15%  | 12%  | 16%        | 19%  | 20%  | 17%  | 18%  | 14%  | 13%  | 13%  | 10%      | 14%      | 13%      | 12%      | 14%      |
|    | Poverty           | 10%  | 10%  | 10%        | 11%  | 13%  | 12%  | 13%  | 14%  | 15%  | 16%  | 13%      | 15%      | 16%      | 13%      | 14%      |
|    | Personal Debt     | 15%  | 13%  | 12%        | 9%   | 6%   | 5%   | 7%   | 10%  | 10%  | 10%  | 8%       | 8%       | 9%       | 12%      | 12%      |
|    | Immigration       | 19%  | 23%  | 22%        | 23%  | 20%  | 20%  | 20%  | 19%  | 21%  | 19%  | 15%      | 14%      | 17%      | 11%      | 10%      |
|    | Drug Abuse        | 13%  | 12%  | 12%        | 12%  | 13%  | 16%  | 17%  | 16%  | 15%  | 14%  | 15%      | 14%      | 12%      | 9%       | 9%       |
|    | Population        | 10%  | 8%   | 7%         | 7%   | 6%   | 6%   | 6%   | 8%   | 13%  | 12%  | 14%      | 12%      | 12%      | 7%       | 7%       |
|    | Taxation          | 6%   | 7%   | 8%         | 6%   | 8%   | 10%  | 10%  | 8%   | 8%   | 7%   | 5%       | 7%       | 7%       | 6%       | 6%       |
|    | Transport         | 10%  | 10%  | 10%        | 9%   | 7%   | 7%   | 8%   | 8%   | 10%  | 9%   | 7%       | 9%       | 7%       | 4%       | 4%       |
|    | Defence           | 5%   | 4%   | 3%         | 3%   | 8%   | 16%  | 12%  | 14%  | 8%   | 7%   | 7%       | 6%       | 7%       | 4%       | 4%       |
|    | Racism            | 6%   | 6%   | 5%         | 6%   | 7%   | 8%   | 8%   | 7%   | 5%   | 5%   | 3%       | 5%       | 4%       | 4%       | 4%       |
|    | Petrol Prices     | 9%   | 15%  | 14%        | 11%  | 8%   | 4%   | 4%   | 6%   | 11%  | 9%   | 12%      | 8%       | 8%       | 4%       | 4%       |
|    | Indigenous Issues | 4%   | 3%   | 3%         | 2%   | 2%   | 2%   | 3%   | 3%   | 3%   | 4%   | 3%       | 5%       | 4%       | 3%       | 3%       |

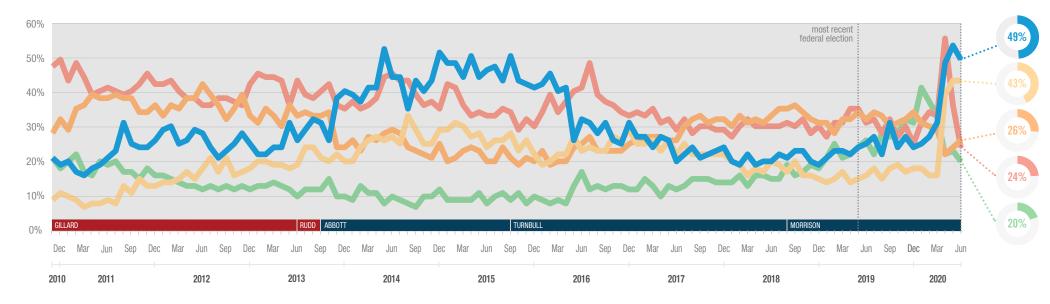


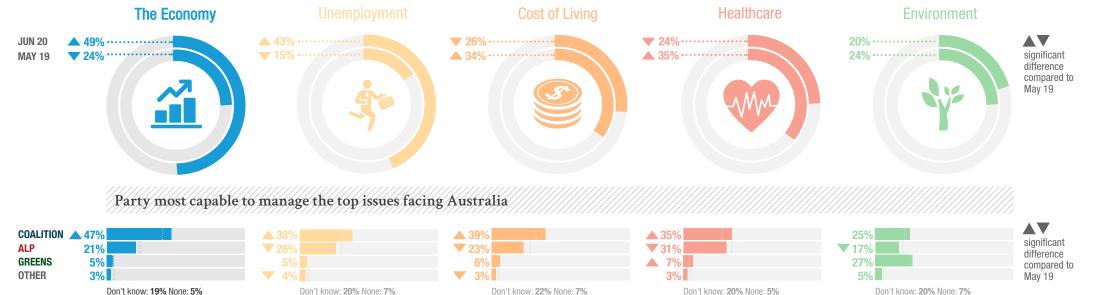
The top issues facing Australia

Mark Davis Managing Director ANZ mark.davis@ipsos.com (\$ (03) 9946 0826 Lucy Brown Senior Research Manager Ducy.brown@ipsos.com (03) 9946 0888



Each month we ask 1,000 Australians to select the three most important issues facing the nation. The top five issues facing Australia in June 2020 are shown below. A summary of all issues facing Australia can be found overleaf. If you would like to know more about the Ipsos Issues Monitor, or Ipsos Public Affairs, please contact Mark Davis.





© 2020 Ipsos. All rights reserved.

#### **IPSOS ISSUES MONITOR JUNE 2020**

The top issues facing Australia

Mark Davis Managing Director ANZ mark.davis@ipsos.com (03) 9946 0826 Lucy Brown Senior Research Manager Ducy.brown@ipsos.com (03) 9946 0888



|    |                   | 2010 | 2011 | 2012       | 2013 | 2014       | 2015 | 2016 | 2017 | 2018 | 2019 | JAN 2020 | FEB 2020 | MAR 2020 | APR 2020 | MAY 2020 | JUN 2020 |
|----|-------------------|------|------|------------|------|------------|------|------|------|------|------|----------|----------|----------|----------|----------|----------|
|    | The Economy       | 20%  | 22%  | <b>26%</b> | 29%  | <b>42%</b> | 45%  | 33%  | 24%  | 21%  | 24%  | 25%      | 27%      | 31%      | 48%      | 53%      | 49%      |
| To | Unemployment      | 10%  | 10%  | 17%        | 21%  | 26%        | 26%  | 24%  | 23%  | 18%  | 16%  | 18%      | 16%      | 16%      | 39%      | 43%      | 43%      |
|    | Cost of Living    | 30%  | 36%  | 36%        | 32%  | 25%        | 21%  | 23%  | 29%  | 33%  | 32%  | 31%      | 30%      | 29%      | 22%      | 24%      | 26%      |
|    | Healthcare        | 48%  | 42%  | 39%        | 41%  | 39%        | 34%  | 38%  | 31%  | 30%  | 30%  | 31%      | 34%      | 33%      | 55%      | 36%      | 24%      |
| Ŷ  | Environment       | 20%  | 18%  | 13%        | 12%  | 10%        | 10%  | 12%  | 13%  | 16%  | 26%  | 41%      | 37%      | 33%      | 22%      | 23%      | 20%      |
|    | Crime             | 26%  | 28%  | 28%        | 30%  | 24%        | 22%  | 25%  | 27%  | 27%  | 24%  | 21%      | 21%      | 25%      | 13%      | 15%      | 18%      |
|    | Poverty           | 10%  | 10%  | 10%        | 11%  | 13%        | 12%  | 13%  | 14%  | 15%  | 16%  | 13%      | 15%      | 16%      | 13%      | 14%      | 17%      |
|    | Housing           | 24%  | 21%  | 19%        | 18%  | 15%        | 18%  | 20%  | 27%  | 24%  | 20%  | 18%      | 20%      | 18%      | 13%      | 15%      | 17%      |
|    | Drug Abuse        | 13%  | 12%  | 12%        | 12%  | 13%        | 16%  | 17%  | 16%  | 15%  | 14%  | 15%      | 14%      | 12%      | 9%       | 9%       | 12%      |
|    | Education         | 15%  | 12%  | 16%        | 19%  | 20%        | 17%  | 18%  | 14%  | 13%  | 13%  | 10%      | 14%      | 13%      | 12%      | 14%      | 10%      |
|    | Immigration       | 19%  | 23%  | 22%        | 23%  | 20%        | 20%  | 20%  | 19%  | 21%  | 19%  | 15%      | 14%      | 17%      | 11%      | 10%      | 10%      |
|    | Personal Debt     | 15%  | 13%  | 12%        | 9%   | 6%         | 5%   | 7%   | 10%  | 10%  | 10%  | 8%       | 8%       | 9%       | 12%      | 12%      | 10%      |
|    | Racism            | 6%   | 6%   | 5%         | 6%   | 7%         | 8%   | 8%   | 7%   | 5%   | 5%   | 3%       | 5%       | 4%       | 4%       | 4%       | 9%       |
|    | Population        | 10%  | 8%   | 7%         | 7%   | 6%         | 6%   | 6%   | 8%   | 13%  | 12%  | 14%      | 12%      | 12%      | 7%       | 7%       | 7%       |
|    | Indigenous Issues | 4%   | 3%   | 3%         | 2%   | 2%         | 2%   | 3%   | 3%   | 3%   | 4%   | 3%       | 5%       | 4%       | 3%       | 3%       | 7%       |
|    | Taxation          | 6%   | 7%   | 8%         | 6%   | 8%         | 10%  | 10%  | 8%   | 8%   | 7%   | 5%       | 7%       | 7%       | 6%       | 6%       | 6%       |
|    | Petrol Prices     | 9%   | 15%  | 14%        | 11%  | 8%         | 4%   | 4%   | 6%   | 11%  | 9%   | 12%      | 8%       | 8%       | 4%       | 4%       | 5%       |
|    | Transport         | 10%  | 10%  | 10%        | 9%   | 7%         | 7%   | 8%   | 8%   | 10%  | 9%   | 7%       | 9%       | 7%       | 4%       | 4%       | 5%       |
|    | Defence           | 5%   | 4%   | 3%         | 3%   | 8%         | 16%  | 12%  | 14%  | 8%   | 7%   | 7%       | 6%       | 7%       | 4%       | 4%       | 4%       |

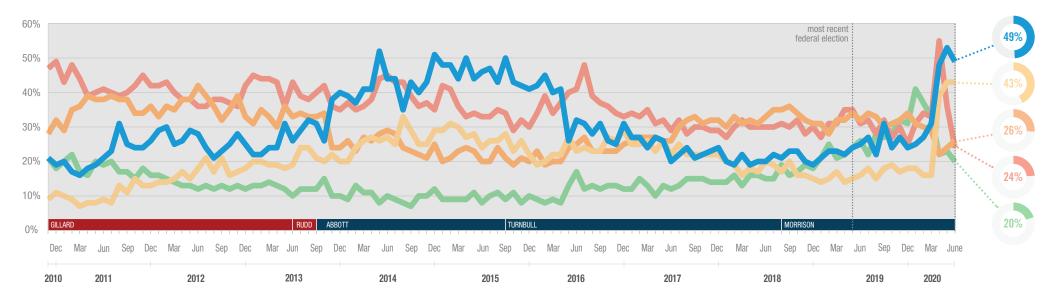
Ipsos

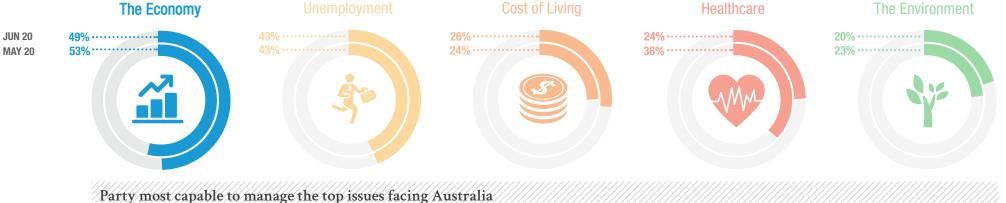
### **IPSOS ISSUES MONITOR JUNE 2020**

#### The top issues facing Australia - concerns during COVID-19

Mark Davis Managing Director Australia and New Zealand, Public Affairs Mark.Davis@ipsos.com (03) 9946 0826

The Ipsos Issues Monitor is Australia's longest running ongoing survey of community concerns. We've checked-in with 1000 Australians' worries each and every month for more than a decade. So, what are we most concerned about amid the COVID-19 crisis, how much have our worries changed and which political party do we believe is most capable to navigate these waters?



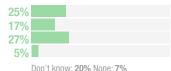


| COALITION | 47%                                    |
|-----------|----------------------------------------|
| ALP       | 21%                                    |
| GREENS    | 5%                                     |
| OTHER     | 3%                                     |
|           | Don't know: <b>19%</b> None: <b>5%</b> |

| 38% |                          |
|-----|--------------------------|
| 26% |                          |
| 5%  |                          |
| 4%  |                          |
|     | Don't know: 20% None: 7% |

| 39% |                          |
|-----|--------------------------|
| 23% |                          |
| 6%  |                          |
| 3%  |                          |
|     | Don't know: 22% None: 7% |

35% 31% 3% Don't know: 20% None: 5%



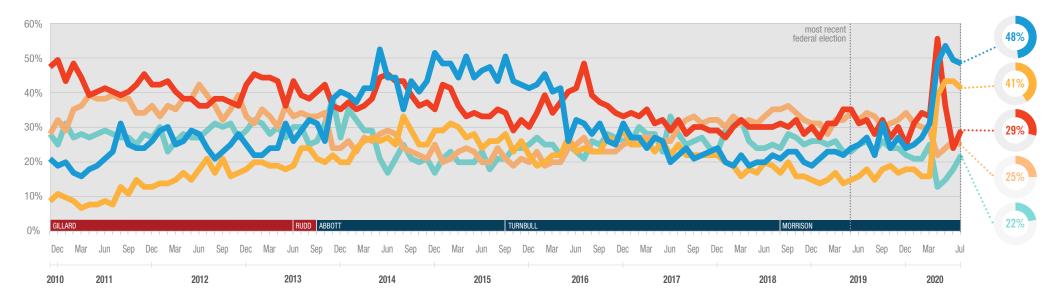
© 2020 Ipsos. All rights reserved.

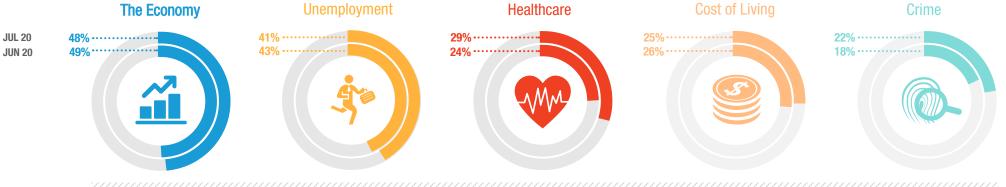
### **IPSOS ISSUES MONITOR JULY 2020**

#### The top issues facing Australia – concerns during COVID-19

Mark Davis Managing Director, Public Affairs, Australia and New Zealand Mark.Davis@ipsos.com (03) 9946 0888

The Ipsos Issues Monitor is Australia's longest running ongoing survey of community concerns. We've checked-in with 1000 Australians' worries each and every month for more than a decade. So, what are we most concerned about amid the COVID-19 crisis, how much have our worries changed and which political party do we believe is most capable to navigate these waters?





Party most capable to manage the top issues facing Australia

| COALITION | 43%                      |
|-----------|--------------------------|
| ALP       | 23%                      |
| GREENS    | <b>6%</b>                |
| OTHER     | 4%                       |
|           | Don't know: 19% None: 6% |

| 36%              |                                        |
|------------------|----------------------------------------|
| <mark>29%</mark> |                                        |
| 5%               |                                        |
| 3%               |                                        |
|                  | Don't know: <b>20%</b> None: <b>6%</b> |

| 32% |                                        |
|-----|----------------------------------------|
| 31% |                                        |
| 7%  |                                        |
| 4%  |                                        |
|     | Don't know: <b>20%</b> None: <b>7%</b> |

| 36% |                                        |
|-----|----------------------------------------|
| 25% |                                        |
| 6%  |                                        |
| 3%  |                                        |
|     | Don't know: <b>22%</b> None: <b>8%</b> |

| 37%  |                          |
|------|--------------------------|
|      |                          |
| 20%  |                          |
| 7%   |                          |
| 1 /0 |                          |
| 3%   |                          |
| 0/0  |                          |
|      | Don't know: 25% None: 8% |

© 2020 Ipsos. All rights reserved.



#### **IPSOS ISSUES MONITOR JULY 2020**

The top issues facing Australia – concerns during COVID-19

Mark Davis

Managing Director, Public Affairs, Australia and New Zealand

Mark.Davis@ipsos.com

**(**03) 9946 0888



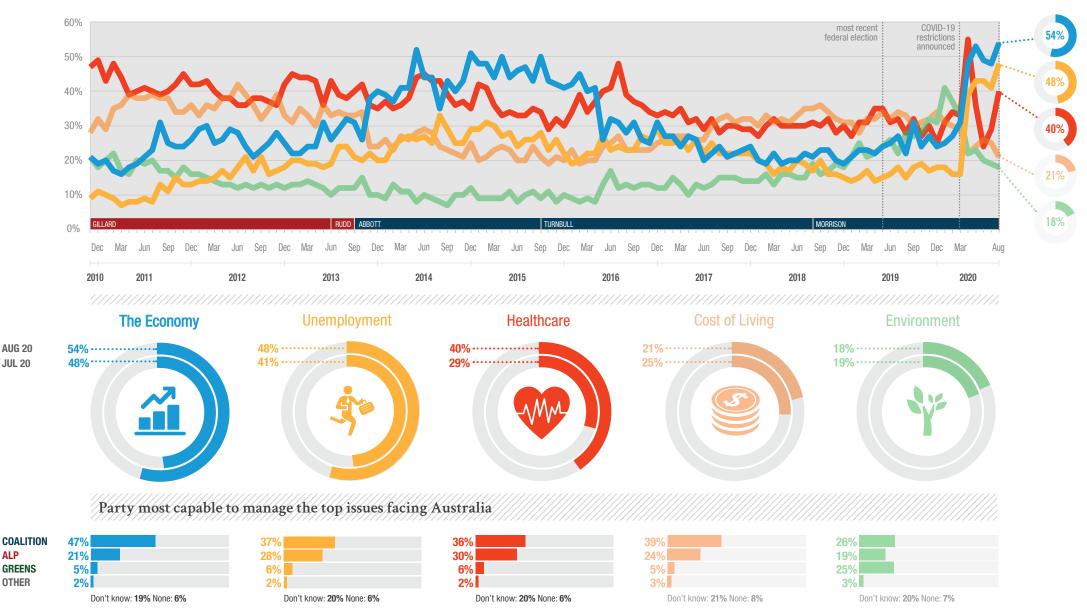
|          |                   | 2010 | 2011 | 2012       | 2013       | 2014 | 2015 | 2016 | 2017 | 2018 | 2019 | JAN 2020 | FEB 2020 | MAR 2020 | APR 2020 | MAY 2020 | JUN 2020 | JUL 2020 |
|----------|-------------------|------|------|------------|------------|------|------|------|------|------|------|----------|----------|----------|----------|----------|----------|----------|
|          | The Economy       | 20%  | 22%  | <b>26%</b> | <b>29%</b> | 42%  | 45%  | 33%  | 24%  | 21%  | 24%  | 25%      | 27%      | 31%      | 48%      | 53%      | 49%      | 48%      |
| S        | Unemployment      | 10%  | 10%  | 17%        | 21%        | 26%  | 26%  | 24%  | 23%  | 18%  | 16%  | 18%      | 16%      | 16%      | 39%      | 43%      | 43%      | 41%      |
|          | Healthcare        | 48%  | 42%  | 39%        | 41%        | 39%  | 34%  | 38%  | 31%  | 30%  | 30%  | 31%      | 34%      | 33%      | 55%      | 36%      | 24%      | 29%      |
|          | Cost of Living    | 30%  | 36%  | 36%        | 32%        | 25%  | 21%  | 23%  | 29%  | 33%  | 32%  | 31%      | 30%      | 29%      | 22%      | 24%      | 26%      | 25%      |
| <b>_</b> | Crime             | 26%  | 28%  | 28%        | 30%        | 24%  | 22%  | 25%  | 27%  | 27%  | 24%  | 21%      | 21%      | 25%      | 13%      | 15%      | 18%      | 22%      |
|          | Environment       | 20%  | 18%  | 13%        | 12%        | 10%  | 10%  | 12%  | 13%  | 16%  | 26%  | 41%      | 37%      | 33%      | 22%      | 23%      | 20%      | 19%      |
|          | Poverty           | 10%  | 10%  | 10%        | 11%        | 13%  | 12%  | 13%  | 14%  | 15%  | 16%  | 13%      | 15%      | 16%      | 13%      | 14%      | 17%      | 16%      |
|          | Housing           | 24%  | 21%  | 19%        | 18%        | 15%  | 18%  | 20%  | 27%  | 24%  | 20%  | 18%      | 20%      | 18%      | 13%      | 15%      | 17%      | 16%      |
|          | Immigration       | 19%  | 23%  | 22%        | 23%        | 20%  | 20%  | 20%  | 19%  | 21%  | 19%  | 15%      | 14%      | 17%      | 11%      | 10%      | 10%      | 12%      |
|          | Drug Abuse        | 13%  | 12%  | 12%        | 12%        | 13%  | 16%  | 17%  | 16%  | 15%  | 14%  | 15%      | 14%      | 12%      | 9%       | 9%       | 12%      | 12%      |
|          | Education         | 15%  | 12%  | 16%        | 19%        | 20%  | 17%  | 18%  | 14%  | 13%  | 13%  | 10%      | 14%      | 13%      | 12%      | 14%      | 10%      | 10%      |
|          | Defence           | 5%   | 4%   | 3%         | 3%         | 8%   | 16%  | 12%  | 14%  | 8%   | 7%   | 7%       | 6%       | 7%       | 4%       | 4%       | 4%       | 9%       |
|          | Racism            | 6%   | 6%   | 5%         | 6%         | 7%   | 8%   | 8%   | 7%   | 5%   | 5%   | 3%       | 5%       | 4%       | 4%       | 4%       | 9%       | 9%       |
|          | Personal Debt     | 15%  | 13%  | 12%        | 9%         | 6%   | 5%   | 7%   | 10%  | 10%  | 10%  | 8%       | 8%       | 9%       | 12%      | 12%      | 10%      | 9%       |
|          | Taxation          | 6%   | 7%   | 8%         | 6%         | 8%   | 10%  | 10%  | 8%   | 8%   | 7%   | 5%       | 7%       | 7%       | 6%       | 6%       | 6%       | 6%       |
|          | Population        | 10%  | 8%   | 7%         | 7%         | 6%   | 6%   | 6%   | 8%   | 13%  | 12%  | 14%      | 12%      | 12%      | 7%       | 7%       | 7%       | 6%       |
|          | Indigenous Issues | 4%   | 3%   | 3%         | 2%         | 2%   | 2%   | 3%   | 3%   | 3%   | 4%   | 3%       | 5%       | 4%       | 3%       | 3%       | 7%       | 6%       |
|          | Transport         | 10%  | 10%  | 10%        | 9%         | 7%   | 7%   | 8%   | 8%   | 10%  | 9%   | 7%       | 9%       | 7%       | 4%       | 4%       | 5%       | 5%       |
|          | Petrol Prices     | 9%   | 15%  | 14%        | 11%        | 8%   | 4%   | 4%   | 6%   | 11%  | 9%   | 12%      | 8%       | 8%       | 4%       | 4%       | 5%       | 3%       |

### **IPSOS ISSUES MONITOR AUGUST 2020**

#### The top issues facing Australia - concerns during COVID-19

**Mark Davis** Managing Director, Public Affairs, Australia and New Zealand Mark.Davis@ipsos.com (03) 9946 0888

The Ipsos Issues Monitor is Australia's longest running ongoing survey of community concerns. We've checked-in with 1000 Australians' worries each and every month for more than a decade. So, what are we most concerned about amid the COVID-19 crisis, how much have our worries changed and which political party do we believe is most capable to navigate these waters?



1033 interviews were conducted via online panel between August 5 - 9, 2020 among Australian adults aged 18+. Data is weighted to match the profile of the Australian population. See www.ipsos.com/en-au/lssues-Monitor for further details.

ALP



#### **IPSOS ISSUES MONITOR AUGUST 2020**

The top issues facing Australia – concerns during COVID-19

Mark Davis Managing Director, Public Affairs, Australia and New Zealand

Mark.Davis@ipsos.com
(03) 9946 0888



| The The | ne Economy      | 20% |     |     |            |            |     |     |     |     |     |     |     |     |     |     |            |     |     |
|---------|-----------------|-----|-----|-----|------------|------------|-----|-----|-----|-----|-----|-----|-----|-----|-----|-----|------------|-----|-----|
| Un 🖓    |                 |     | 22% | 26% | <b>29%</b> | <b>42%</b> | 45% | 33% | 24% | 21% | 24% | 25% | 27% | 31% | 48% | 53% | <b>49%</b> | 48% | 54% |
|         | nemployment     | 10% | 10% | 17% | 21%        | 26%        | 26% | 24% | 23% | 18% | 16% | 18% | 16% | 16% | 39% | 43% | 43%        | 41% | 48% |
|         | ealthcare       | 48% | 42% | 39% | 41%        | 39%        | 34% | 38% | 31% | 30% | 30% | 31% | 34% | 33% | 55% | 36% | 24%        | 29% | 40% |
| Co:     | ost of Living   | 30% | 36% | 36% | 32%        | 25%        | 21% | 23% | 29% | 33% | 32% | 31% | 30% | 29% | 22% | 24% | 26%        | 25% | 21% |
| En      | nvironment      | 20% | 18% | 13% | 12%        | 10%        | 10% | 12% | 13% | 16% | 26% | 41% | 37% | 33% | 22% | 23% | 20%        | 19% | 18% |
|         | rime            | 26% | 28% | 28% | 30%        | 24%        | 22% | 25% | 27% | 27% | 24% | 21% | 21% | 25% | 13% | 15% | 18%        | 22% | 16% |
|         | ousing          | 24% | 21% | 19% | 18%        | 15%        | 18% | 20% | 27% | 24% | 20% | 18% | 20% | 18% | 13% | 15% | 17%        | 16% | 14% |
| Po      | overty          | 10% | 10% | 10% | 11%        | 13%        | 12% | 13% | 14% | 15% | 16% | 13% | 15% | 16% | 13% | 14% | 17%        | 16% | 14% |
| Im      | nmigration      | 19% | 23% | 22% | 23%        | 20%        | 20% | 20% | 19% | 21% | 19% | 15% | 14% | 17% | 11% | 10% | 10%        | 12% | 10% |
|         | lucation        | 15% | 12% | 16% | 19%        | 20%        | 17% | 18% | 14% | 13% | 13% | 10% | 14% | 13% | 12% | 14% | 10%        | 10% | 9%  |
| Pei     | ersonal Debt    | 15% | 13% | 12% | 9%         | 6%         | 5%  | 7%  | 10% | 10% | 10% | 8%  | 8%  | 9%  | 12% | 12% | 10%        | 9%  | 9%  |
|         | rug Abuse       | 13% | 12% | 12% | 12%        | 13%        | 16% | 17% | 16% | 15% | 14% | 15% | 14% | 12% | 9%  | 9%  | 12%        | 12% | 9%  |
|         | opulation       | 10% | 8%  | 7%  | 7%         | 6%         | 6%  | 6%  | 8%  | 13% | 12% | 14% | 12% | 12% | 7%  | 7%  | 7%         | 6%  | 7%  |
|         | digenous Issues | 4%  | 3%  | 3%  | 2%         | 2%         | 2%  | 3%  | 3%  | 3%  | 4%  | 3%  | 5%  | 4%  | 3%  | 3%  | 7%         | 6%  | 6%  |
| Ra      | acism           | 6%  | 6%  | 5%  | 6%         | 7%         | 8%  | 8%  | 7%  | 5%  | 5%  | 3%  | 5%  | 4%  | 4%  | 4%  | 9%         | 9%  | 6%  |
| De      | efence          | 5%  | 4%  | 3%  | 3%         | 8%         | 16% | 12% | 14% | 8%  | 7%  | 7%  | 6%  | 7%  | 4%  | 4%  | 4%         | 9%  | 5%  |
| Tra     | ansport         | 10% | 10% | 10% | 9%         | 7%         | 7%  | 8%  | 8%  | 10% | 9%  | 7%  | 9%  | 7%  | 4%  | 4%  | 5%         | 5%  | 5%  |
|         | ixation         | 6%  | 7%  | 8%  | 6%         | 8%         | 10% | 10% | 8%  | 8%  | 7%  | 5%  | 7%  | 7%  | 6%  | 6%  | 6%         | 6%  | 4%  |
| Pet     | etrol Prices    | 9%  | 15% | 14% | 11%        | 8%         | 4%  | 4%  | 6%  | 11% | 9%  | 12% | 8%  | 8%  | 4%  | 4%  | 5%         | 3%  | 3%  |

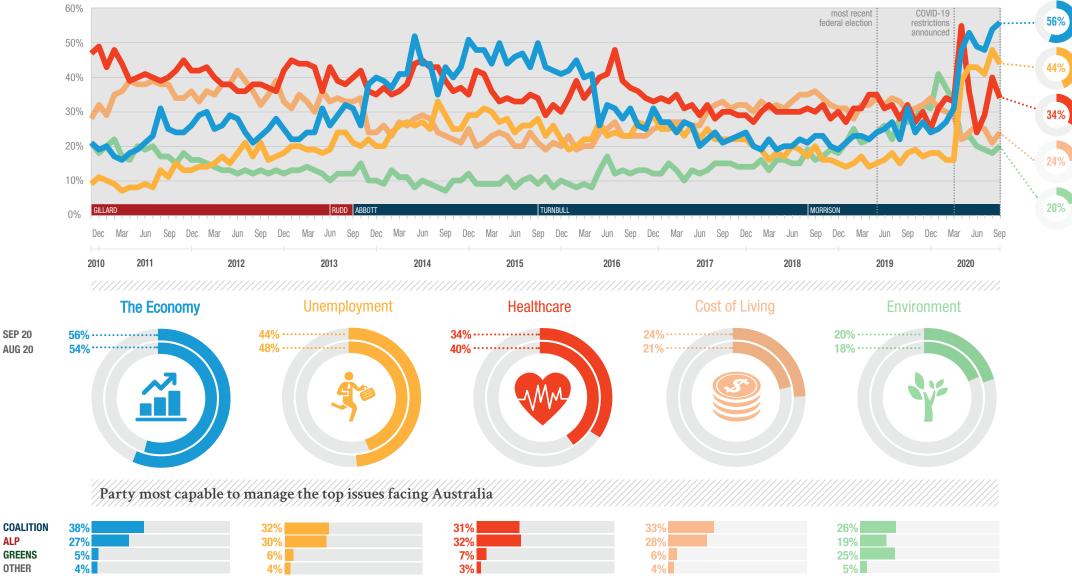
The precision of lpsos online polls are calculated using a credibility interval with a poll of 1,000 accurate to +/- 3.5 percentage points and of 500 accurate to +/- 4.8 percentage points. For more information on the lpsos use of credibility intervals, please visit the lpsos website: https://www.ipsos.com/sites/default/files/2017-03/lpsosPA\_CredibilityIntervals.pdf

### **IPSOS ISSUES MONITOR SEPTEMBER 2020**

The top issues facing Australia - concerns during COVID-19

**Mark Davis** Managing Director, Public Affairs, Australia and New Zealand Mark.Davis@ipsos.com (03) 9946 0888

The Ipsos Issues Monitor is Australia's longest running ongoing survey of community concerns. We've checked-in with 1000 Australians' worries each and every month for more than a decade. So, what are we most concerned about amid the COVID-19 crisis, how much have our worries changed and which political party do we believe is most capable to navigate these waters?



Don't know: 19% None: 6%

Don't know: 20% None: 7%

Don't know: 20% None: 6%

1045 interviews were conducted via online panel between September 3 - 7, 2020 among Australian adults aged 18+. Data is weighted to match the profile of the Australian population. See www.ipsos.com/en-au/issues-monitor for further details.

Don't know: 19% None: 7%

Don't know: 20% None: 9%

ALP

# lpsos

#### **IPSOS ISSUES MONITOR SEPTEMBER 2020**

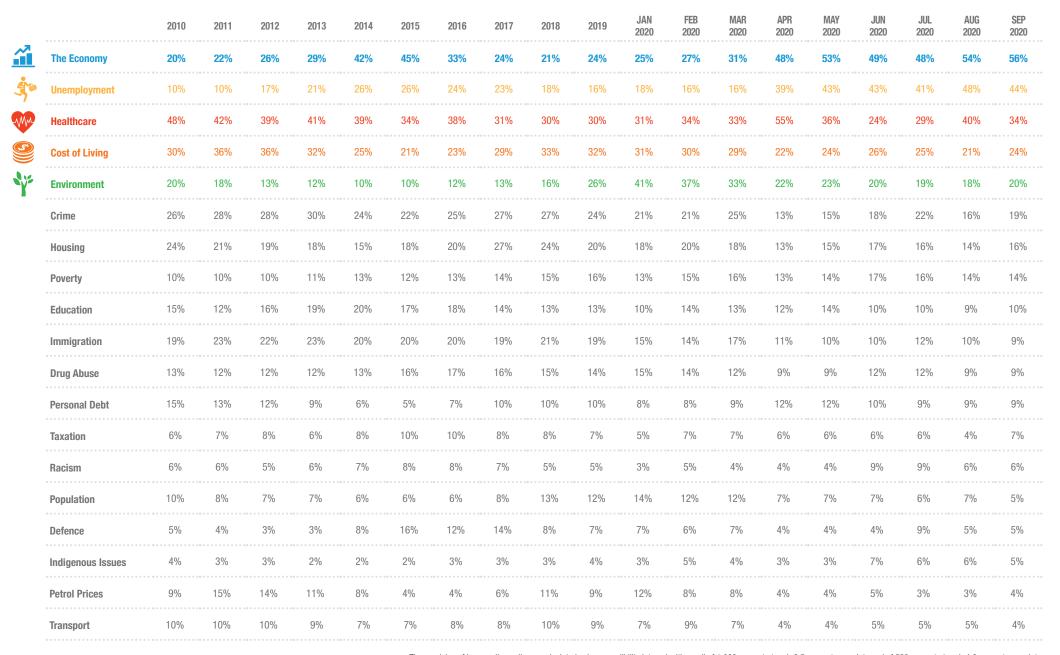
The top issues facing Australia – concerns during COVID-19

Mark Davis

Managing Director, Public Affairs, Australia and New Zealand

Mark.Davis@ipsos.com





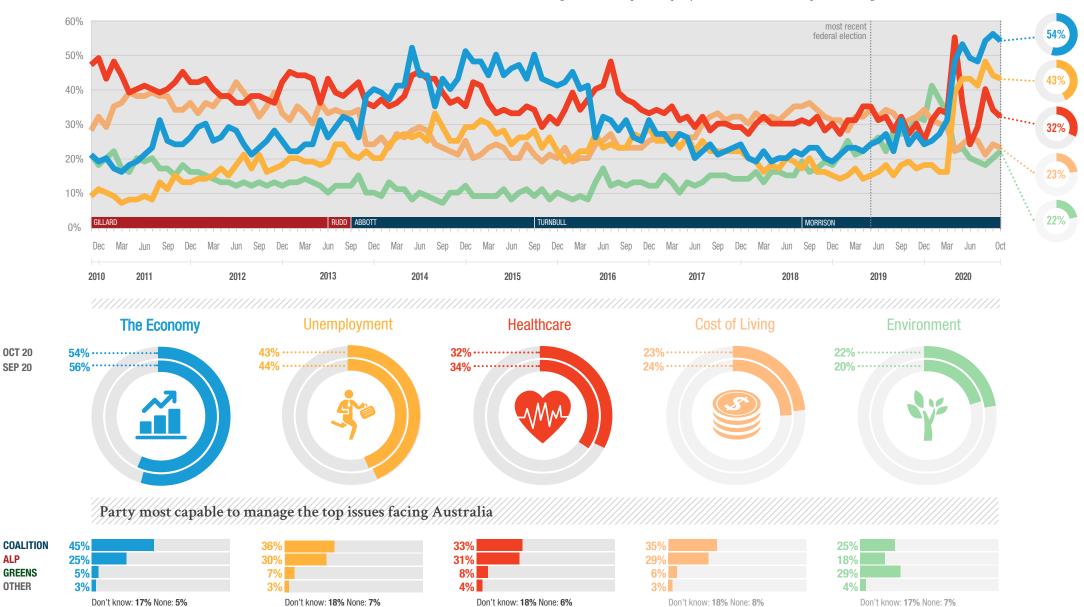
The precision of lpsos online polls are calculated using a credibility interval with a poll of 1,000 accurate to +/- 3.5 percentage points and of 500 accurate to +/- 4.8 percentage points. For more information on the lpsos use of credibility intervals, please visit the lpsos website: https://www.ipsos.com/sites/default/files/2017-03/lpsosPA\_CredibilityIntervals.pdf

### **IPSOS ISSUES MONITOR OCTOBER 2020**

#### The top issues facing Australia – concerns during COVID-19

Mark Davis Managing Director, Public Affairs, Australia and New Zealand Mark.Davis@ipsos.com (\$ (03) 9946 0888

The Ipsos Issues Monitor is Australia's longest running ongoing survey of community concerns. We've checked-in with 1000 Australians' worries each and every month for more than a decade. So, what are we most concerned about amid the COVID-19 crisis, how much have our worries changed and which political party do we believe is most capable to navigate these waters?



1025 interviews were conducted via online panel between October 8 - 12, 2020 among Australian adults aged 18+. Data is weighted to match the profile of the Australian population. See www.ipsos.com/en-au/lssues-Monitor for further details.



#### **IPSOS ISSUES MONITOR OCTOBER 2020**

The top issues facing Australia – concerns during COVID-19

**Mark Davis** Managing Director, Public Affairs, Australia and New Zealand Mark.Davis@ipsos.com



(03) 9946 0888



|          |                   | 2010 | 2011 | 2012 | 2013       | 2014       | 2015 | 2016 | 2017 | 2018 | 2019 | JAN 2020   | FEB 2020 | MAR 2020 | APR 2020 | MAY 2020 | JUN 2020   | JUL 2020 | AUG 2020 | SEP 2020 | OCT 2020 |
|----------|-------------------|------|------|------|------------|------------|------|------|------|------|------|------------|----------|----------|----------|----------|------------|----------|----------|----------|----------|
| <u> </u> | The Economy       | 20%  | 22%  | 26%  | <b>29%</b> | <b>42%</b> | 45%  | 33%  | 24%  | 21%  | 24%  | <b>25%</b> | 27%      | 31%      | 48%      | 53%      | <b>49%</b> | 48%      | 54%      | 56%      | 54%      |
|          | Unemployment      | 10%  | 10%  | 17%  | 21%        | 26%        | 26%  | 24%  | 23%  | 18%  | 16%  | 18%        | 16%      | 16%      | 39%      | 43%      | 43%        | 41%      | 48%      | 44%      | 43%      |
| WM       | Healthcare        | 48%  | 42%  | 39%  | 41%        | 39%        | 34%  | 38%  | 31%  | 30%  | 30%  | 31%        | 34%      | 33%      | 55%      | 36%      | 24%        | 29%      | 40%      | 34%      | 32%      |
| 9        | Cost of Living    | 30%  | 36%  | 36%  | 32%        | 25%        | 21%  | 23%  | 29%  | 33%  | 32%  | 31%        | 30%      | 29%      | 22%      | 24%      | 26%        | 25%      | 21%      | 24%      | 23%      |
| Ŷ        | Environment       | 20%  | 18%  | 13%  | 12%        | 10%        | 10%  | 12%  | 13%  | 16%  | 26%  | 41%        | 37%      | 33%      | 22%      | 23%      | 20%        | 19%      | 18%      | 20%      | 22%      |
|          | Crime             | 26%  | 28%  | 28%  | 30%        | 24%        | 22%  | 25%  | 27%  | 27%  | 24%  | 21%        | 21%      | 25%      | 13%      | 15%      | 18%        | 22%      | 16%      | 19%      | 18%      |
|          | Poverty           | 10%  | 10%  | 10%  | 11%        | 13%        | 12%  | 13%  | 14%  | 15%  | 16%  | 13%        | 15%      | 16%      | 13%      | 14%      | 17%        | 16%      | 14%      | 14%      | 17%      |
|          | Housing           | 24%  | 21%  | 19%  | 18%        | 15%        | 18%  | 20%  | 27%  | 24%  | 20%  | 18%        | 20%      | 18%      | 13%      | 15%      | 17%        | 16%      | 14%      | 16%      | 16%      |
|          | Education         | 15%  | 12%  | 16%  | 19%        | 20%        | 17%  | 18%  | 14%  | 13%  | 13%  | 10%        | 14%      | 13%      | 12%      | 14%      | 10%        | 10%      | 9%       | 10%      | 13%      |
|          | Personal Debt     | 15%  | 13%  | 12%  | 9%         | 6%         | 5%   | 7%   | 10%  | 10%  | 10%  | 8%         | 8%       | 9%       | 12%      | 12%      | 10%        | 9%       | 9%       | 9%       | 10%      |
|          | Drug Abuse        | 13%  | 12%  | 12%  | 12%        | 13%        | 16%  | 17%  | 16%  | 15%  | 14%  | 15%        | 14%      | 12%      | 9%       | 9%       | 12%        | 12%      | 9%       | 9%       | 9%       |
|          | Immigration       | 19%  | 23%  | 22%  | 23%        | 20%        | 20%  | 20%  | 19%  | 21%  | 19%  | 15%        | 14%      | 17%      | 11%      | 10%      | 10%        | 12%      | 10%      | 9%       | 8%       |
|          | Population        | 10%  | 8%   | 7%   | 7%         | 6%         | 6%   | 6%   | 8%   | 13%  | 12%  | 14%        | 12%      | 12%      | 7%       | 7%       | 7%         | 6%       | 7%       | 5%       | 7%       |
|          | Taxation          | 6%   | 7%   | 8%   | 6%         | 8%         | 10%  | 10%  | 8%   | 8%   | 7%   | 5%         | 7%       | 7%       | 6%       | 6%       | 6%         | 6%       | 4%       | 7%       | 7%       |
|          | Transport         | 10%  | 10%  | 10%  | 9%         | 7%         | 7%   | 8%   | 8%   | 10%  | 9%   | 7%         | 9%       | 7%       | 4%       | 4%       | 5%         | 5%       | 5%       | 4%       | 6%       |
|          | Racism            | 6%   | 6%   | 5%   | 6%         | 7%         | 8%   | 8%   | 7%   | 5%   | 5%   | 3%         | 5%       | 4%       | 4%       | 4%       | 9%         | 9%       | 6%       | 6%       | 5%       |
|          | Defence           | 5%   | 4%   | 3%   | 3%         | 8%         | 16%  | 12%  | 14%  | 8%   | 7%   | 7%         | 6%       | 7%       | 4%       | 4%       | 4%         | 9%       | 5%       | 5%       | 5%       |
|          | Indigenous Issues | 4%   | 3%   | 3%   | 2%         | 2%         | 2%   | 3%   | 3%   | 3%   | 4%   | 3%         | 5%       | 4%       | 3%       | 3%       | 7%         | 6%       | 6%       | 5%       | 4%       |
|          | Petrol Prices     | 9%   | 15%  | 14%  | 11%        | 8%         | 4%   | 4%   | 6%   | 11%  | 9%   | 12%        | 8%       | 8%       | 4%       | 4%       | 5%         | 3%       | 3%       | 4%       | 3%       |
|          |                   |      |      |      |            |            |      |      |      |      |      |            |          |          |          |          |            |          |          |          |          |

© 2020 lpsos. All rights reserved.

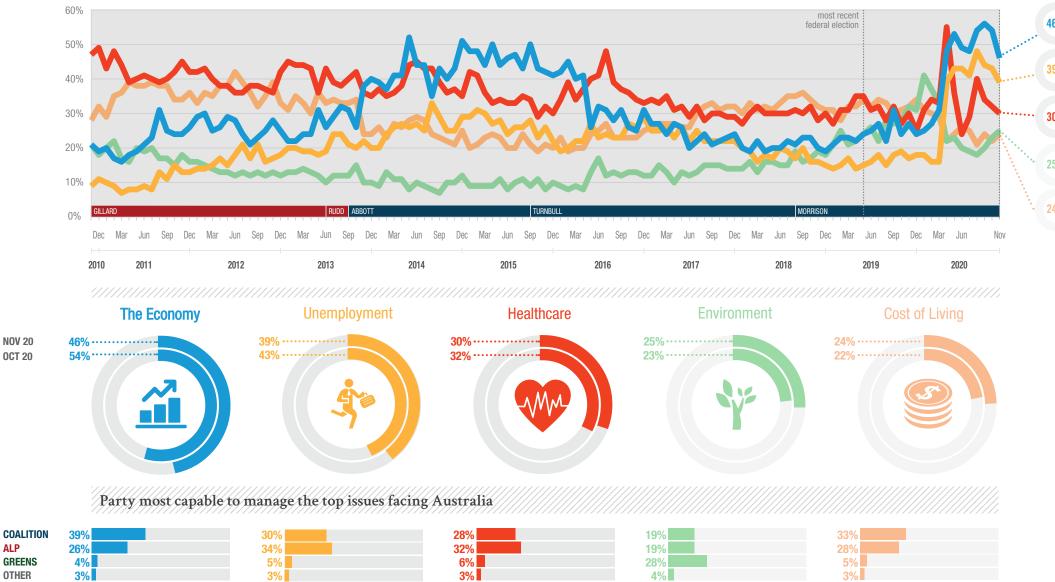
The precision of lpsos online polls are calculated using a credibility interval with a poll of 1,000 accurate to +/- 3.5 percentage points. For more information on the lpsos use of credibility intervals, please visit the lpsos website: https://www.ipsos.com/sites/default/files/2017-03/lpsosPA\_CredibilityIntervals.pdf.

### **IPSOS ISSUES MONITOR NOVEMBER 2020**

The top issues facing Australia - concerns during COVID-19

**Mark Davis** Managing Director, Public Affairs, Australia and New Zealand Mark.Davis@ipsos.com (03) 9946 0888

The Ipsos Issues Monitor is Australia's longest running ongoing survey of community concerns. We've checked-in with 1000 Australians' worries each and every month for more than a decade. So, what are we most concerned about amid the COVID-19 crisis, how much have our worries changed and which political party do we believe is most capable to navigate these waters?



Don't know: 21% None: 7%

Don't know: 21% None: 7%

Don't know: 23% None: 8%

Don't know: 21% None: 8% Don't know: 22% None: 10%

1013 interviews were conducted via online panel between November 4 - 8, 2020 among Australian adults aged 18+. Data is weighted to match the profile of the Australian population. See www.ipsos.com/en-au/Issues-Monitor for further details.

ALP

#### **IPSOS ISSUES MONITOR NOVEMBER 2020**

The top issues facing Australia – concerns during COVID-19

**Mark Davis** Managing Director, Public Affairs, Australia and New Zealand Mark.Davis@ipsos.com



|         |                      | 2010 | 2011 | 2012       | 2013       | 2014       | 2015 | 2016 | 2017 | 2018 | 2019 | JAN 2020 | FEB 2020 | MAR 2020 | APR 2020 | MAY 2020 | JUN 2020   | JUL 2020 | AUG 2020 | SEP 2020 | OCT 2020 | NOV 2020 |
|---------|----------------------|------|------|------------|------------|------------|------|------|------|------|------|----------|----------|----------|----------|----------|------------|----------|----------|----------|----------|----------|
| <u></u> | The Economy          | 20%  | 22%  | <b>26%</b> | <b>29%</b> | <b>42%</b> | 45%  | 33%  | 24%  | 21%  | 24%  | 25%      | 27%      | 31%      | 48%      | 53%      | <b>49%</b> | 48%      | 54%      | 56%      | 54%      | 46%      |
| S       | Unemployment         | 10%  | 10%  | 17%        | 21%        | 26%        | 26%  | 24%  | 23%  | 18%  | 16%  | 18%      | 16%      | 16%      | 39%      | 43%      | 43%        | 41%      | 48%      | 44%      | 43%      | 39%      |
|         | Healthcare           | 48%  | 42%  | 39%        | 41%        | 39%        | 34%  | 38%  | 31%  | 30%  | 30%  | 31%      | 34%      | 33%      | 55%      | 36%      | 24%        | 29%      | 40%      | 34%      | 32%      | 30%      |
| Ÿ       | Environment          | 20%  | 18%  | 13%        | 12%        | 10%        | 10%  | 12%  | 13%  | 16%  | 26%  | 41%      | 37%      | 33%      | 22%      | 23%      | 20%        | 19%      | 18%      | 20%      | 23%      | 25%      |
|         | Cost of Living       | 30%  | 36%  | 36%        | 32%        | 25%        | 21%  | 23%  | 29%  | 33%  | 32%  | 31%      | 30%      | 29%      | 22%      | 24%      | 26%        | 25%      | 21%      | 24%      | 22%      | 24%      |
|         | Crime                | 26%  | 28%  | 28%        | 30%        | 24%        | 22%  | 25%  | 27%  | 27%  | 24%  | 21%      | 21%      | 25%      | 13%      | 15%      | 18%        | 22%      | 16%      | 19%      | 17%      | 20%      |
|         | Housing              | 24%  | 21%  | 19%        | 18%        | 15%        | 18%  | 20%  | 27%  | 24%  | 20%  | 18%      | 20%      | 18%      | 13%      | 15%      | 17%        | 16%      | 14%      | 16%      | 16%      | 16%      |
|         | Poverty              | 10%  | 10%  | 10%        | 11%        | 13%        | 12%  | 13%  | 14%  | 15%  | 16%  | 13%      | 15%      | 16%      | 13%      | 14%      | 17%        | 16%      | 14%      | 14%      | 17%      | 15%      |
|         | Education            | 15%  | 12%  | 16%        | 19%        | 20%        | 17%  | 18%  | 14%  | 13%  | 13%  | 10%      | 14%      | 13%      | 12%      | 14%      | 10%        | 10%      | 9%       | 10%      | 12%      | 12%      |
|         | Drug Abuse           | 13%  | 12%  | 12%        | 12%        | 13%        | 16%  | 17%  | 16%  | 15%  | 14%  | 15%      | 14%      | 12%      | 9%       | 9%       | 12%        | 12%      | 9%       | 9%       | 9%       | 11%      |
|         | Personal Debt        | 15%  | 13%  | 12%        | 9%         | 6%         | 5%   | 7%   | 10%  | 10%  | 10%  | 8%       | 8%       | 9%       | 12%      | 12%      | 10%        | 9%       | 9%       | 9%       | 9%       | 10%      |
|         | Immigration          | 19%  | 23%  | 22%        | 23%        | 20%        | 20%  | 20%  | 19%  | 21%  | 19%  | 15%      | 14%      | 17%      | 11%      | 10%      | 10%        | 12%      | 10%      | 9%       | 8%       | 10%      |
|         | Taxation             | 6%   | 7%   | 8%         | 6%         | 8%         | 10%  | 10%  | 8%   | 8%   | 7%   | 5%       | 7%       | 7%       | 6%       | 6%       | 6%         | 6%       | 4%       | 7%       | 7%       | 7%       |
|         | Population           | 10%  | 8%   | 7%         | 7%         | 6%         | 6%   | 6%   | 8%   | 13%  | 12%  | 14%      | 12%      | 12%      | 7%       | 7%       | 7%         | 6%       | 7%       | 5%       | 7%       | 7%       |
|         | Defence              | 5%   | 4%   | 3%         | 3%         | 8%         | 16%  | 12%  | 14%  | 8%   | 7%   | 7%       | 6%       | 7%       | 4%       | 4%       | 4%         | 9%       | 5%       | 5%       | 5%       | 6%       |
|         | Indigenous<br>Issues | 4%   | 3%   | 3%         | 2%         | 2%         | 2%   | 3%   | 3%   | 3%   | 4%   | 3%       | 5%       | 4%       | 3%       | 3%       | 7%         | 6%       | 6%       | 5%       | 4%       | 6%       |
|         | Racism               | 6%   | 6%   | 5%         | 6%         | 7%         | 8%   | 8%   | 7%   | 5%   | 5%   | 3%       | 5%       | 4%       | 4%       | 4%       | 9%         | 9%       | 6%       | 6%       | 6%       | 5%       |
|         | Petrol Prices        | 9%   | 15%  | 14%        | 11%        | 8%         | 4%   | 4%   | 6%   | 11%  | 9%   | 12%      | 8%       | 8%       | 4%       | 4%       | 5%         | 3%       | 3%       | 4%       | 3%       | 5%       |
|         | Transport            | 10%  | 10%  | 10%        | 9%         | 7%         | 7%   | 8%   | 8%   | 10%  | 9%   | 7%       | 9%       | 7%       | 4%       | 4%       | 5%         | 5%       | 5%       | 4%       | 6%       | 5%       |

The precision of lpsos online polls are calculated using a credibility interval with a poll of 1,000 accurate to +/- 3.5 percentage points. For more information on the lpsos use of credibility intervals, please visit the lpsos website: https://www.ipsos.com/sites/default/files/2017-03/lpsosPA\_CredibilityIntervals.pdf.

Ipsos

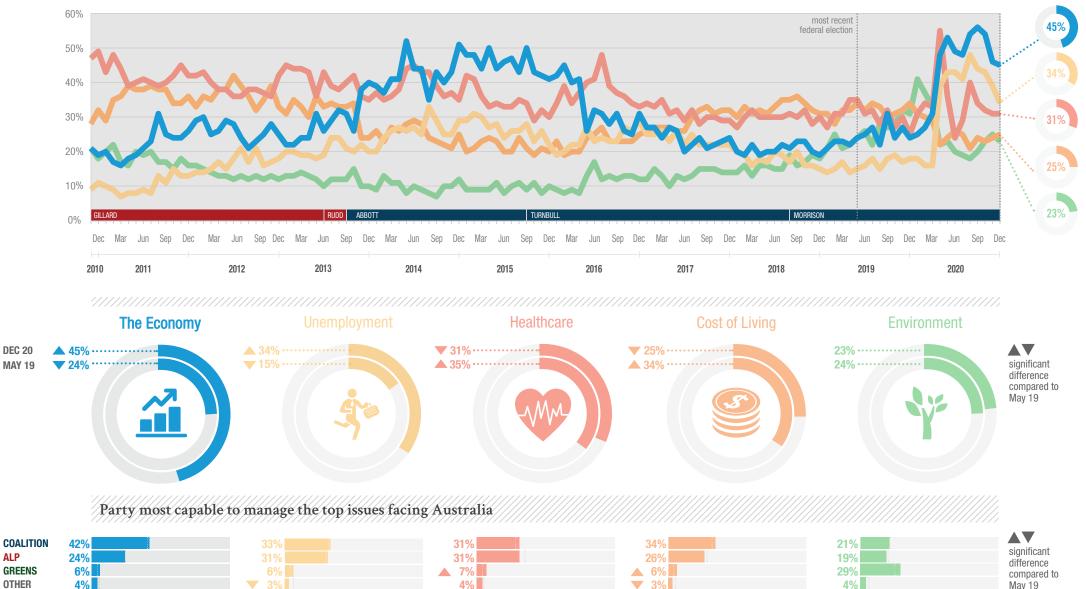
### **IPSOS ISSUES MONITOR DECEMBER 2020**

Mark Davis (03) 9946 0826

Managing Director ANZ mark.davis@ipsos.com

The top issues facing Australia

Each month we ask 1,000 Australians to select the three most important issues facing the nation. The top five issues facing Australia from December 2020 are shown below. A summary of all issues facing Australia can be found overleaf. If you would like to know more about the Ipsos Issues Monitor, or Ipsos Public Affairs, please contact Mark Davis.



Don't know: 48% None: 6%

Don't know: 20% None: 7%

Don't know: 21% None: 7%

Don't know: 21% None: 9%

3085 interviews were conducted via online panel between October 8 - December 6 2020 among Australian adults aged 18+. Data is weighted to match the profile of the Australian population. See www.ipsos.com/en-au/Issues-Monitor for further details.

Don't know: 20% None: 7%

ALP

#### **IPSOS ISSUES MONITOR DECEMBER 2020**

Mark Davis Managing Director ANZ mark.davis@ipsos.com (03) 9946 0826



The top issues facing Australia

|                   | 2010 | 2011 | 2012       | 2013       | 2014 | 2015 | 2016 | 2017 | 2018 | 2019 | JAN<br>2020 | FEB<br>2020 | MAR<br>2020 | APR<br>2020 | MAY<br>2020 | JUN<br>2020 | JUL<br>2020 | AUG<br>2020 | SEP<br>2020 | 0CT<br>2020 | NOV<br>2020 |     |
|-------------------|------|------|------------|------------|------|------|------|------|------|------|-------------|-------------|-------------|-------------|-------------|-------------|-------------|-------------|-------------|-------------|-------------|-----|
| The Economy       | 20%  | 22%  | <b>26%</b> | <b>29%</b> | 42%  | 45%  | 33%  | 24%  | 21%  | 24%  | 25%         | 27%         | 31%         | 48%         | 53%         | 49%         | 48%         | 54%         | 56%         | 54%         | 46%         |     |
| Unemployment      | 10%  | 10%  | 17%        | 21%        | 26%  | 26%  | 24%  | 23%  | 18%  | 16%  | 18%         | 16%         | 16%         | 39%         | 43%         | 43%         | 41%         | 48%         | 44%         | 43%         | 39%         |     |
| Healthcare        | 48%  | 42%  | 39%        | 41%        | 39%  | 34%  | 38%  | 31%  | 30%  | 30%  | 31%         | 34%         | 33%         | 55%         | 36%         | 24%         | 29%         | 40%         | 34%         | 32%         | 31%         |     |
| Cost of Living    | 30%  | 36%  | 36%        | 32%        | 25%  | 21%  | 23%  | 29%  | 33%  | 32%  | 31%         | 30%         | 29%         | 22%         | 24%         | 26%         | 25%         | 21%         | 24%         | 23%         | 24%         |     |
| Environment       | 20%  | 18%  | 13%        | 12%        | 10%  | 10%  | 12%  | 13%  | 16%  | 26%  | 41%         | 37%         | 33%         | 22%         | 23%         | 20%         | 19%         | 18%         | 20%         | 23%         | 25%         |     |
| Housing           | 24%  | 21%  | 19%        | 18%        | 15%  | 18%  | 20%  | 27%  | 24%  | 20%  | 18%         | 20%         | 18%         | 13%         | 15%         | 17%         | 16%         | 14%         | 16%         | 16%         | 16%         |     |
| Crime             | 26%  | 28%  | 28%        | 30%        | 24%  | 22%  | 25%  | 27%  | 27%  | 24%  | 21%         | 21%         | 25%         | 13%         | 15%         | 18%         | 22%         | 16%         | 19%         | 17%         | 20%         |     |
| Poverty           | 10%  | 10%  | 10%        | 11%        | 13%  | 12%  | 13%  | 14%  | 15%  | 16%  | 13%         | 15%         | 16%         | 13%         | 14%         | 17%         | 16%         | 14%         | 14%         | 17%         | 16%         | 0.0 |
| Drug Abuse        | 13%  | 12%  | 12%        | 12%        | 13%  | 16%  | 17%  | 16%  | 15%  | 14%  | 15%         | 14%         | 12%         | 9%          | 9%          | 12%         | 12%         | 9%          | 9%          | 9%          | 11%         | *** |
| Defence           | 5%   | 4%   | 3%         | 3%         | 8%   | 16%  | 12%  | 14%  | 8%   | 7%   | 7%          | 6%          | 7%          | 4%          | 4%          | 4%          | 9%          | 5%          | 5%          | 5%          | 6%          | ••• |
| Immigration       | 19%  | 23%  | 22%        | 23%        | 20%  | 20%  | 20%  | 19%  | 21%  | 19%  | 15%         | 14%         | 17%         | 11%         | 10%         | 10%         | 12%         | 10%         | 9%          | 8%          | 10%         |     |
| Education         | 15%  | 12%  | 16%        | 19%        | 20%  | 17%  | 18%  | 14%  | 13%  | 13%  | 10%         | 14%         | 13%         | 12%         | 14%         | 10%         | 10%         | 9%          | 10%         | 12%         | 11%         |     |
| Personal Debt     | 15%  | 13%  | 12%        | 9%         | 6%   | 5%   | 7%   | 10%  | 10%  | 10%  | 8%          | 8%          | 9%          | 12%         | 12%         | 10%         | 9%          | 9%          | 9%          | 9%          | 10%         | * 0 |
| Population        | 10%  | 8%   | 7%         | 7%         | 6%   | 6%   | 6%   | 8%   | 13%  | 12%  | 14%         | 12%         | 12%         | 7%          | 7%          | 7%          | 6%          | 7%          | 5%          | 7%          | 7%          | ••• |
| Taxation          | 6%   | 7%   | 8%         | 6%         | 8%   | 10%  | 10%  | 8%   | 8%   | 7%   | 5%          | 7%          | 7%          | 6%          | 6%          | 6%          | 6%          | 4%          | 7%          | 7%          | 7%          |     |
| Racism            | 6%   | 6%   | 5%         | 6%         | 7%   | 8%   | 8%   | 7%   | 5%   | 5%   | 3%          | 5%          | 4%          | 4%          | 4%          | 9%          | 9%          | 6%          | 6%          | 5%          | 5%          |     |
| Indigenous Issues | 4%   | 3%   | 3%         | 2%         | 2%   | 2%   | 3%   | 3%   | 3%   | 4%   | 3%          | 5%          | 4%          | 3%          | 3%          | 7%          | 6%          | 6%          | 5%          | 4%          | 6%          |     |
| Transport         | 10%  | 10%  | 10%        | 9%         | 7%   | 7%   | 8%   | 8%   | 10%  | 9%   | 7%          | 9%          | 7%          | 4%          | 4%          | 5%          | 5%          | 5%          | 4%          | 6%          | 5%          | ••  |
| Petrol Prices     | 9%   | 15%  | 14%        | 11%        | 8%   | 4%   | 4%   | 6%   | 11%  | 9%   | 12%         | 8%          | 8%          | 4%          | 4%          | 5%          | 3%          | 3%          | 4%          | 3%          | 5%          |     |

© 2021 Ipsos. All rights reserved.

Ipsos

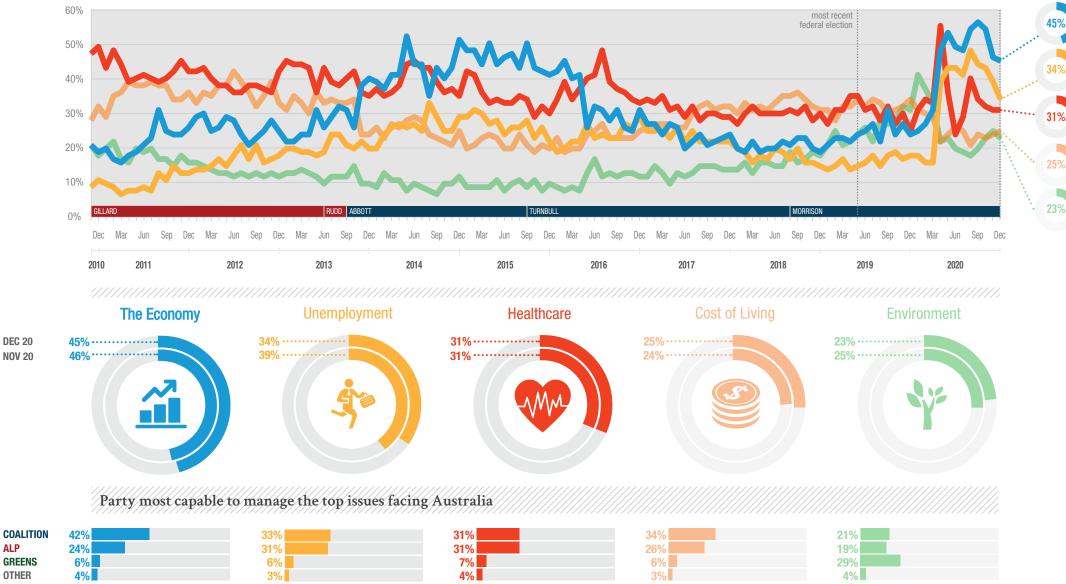
The precision of Ipsos online polls are calculated using a credibility interval with a poll of 1,000 accurate to +/- 3.5 percentage points. For more information on the Ipsos use of credibility intervals, please visit the Ipsos website: https://www.ipsos.com/sites/default/files/2017-03/IpsosPA\_CredibilityIntervals.pdf.

### **IPSOS ISSUES MONITOR DECEMBER 2020**

The top issues facing Australia - concerns during COVID-19

**Mark Davis** Managing Director, Public Affairs, Australia and New Zealand Mark.Davis@ipsos.com (03) 9946 0888

The Ipsos Issues Monitor is Australia's longest running ongoing survey of community concerns. We've checked-in with 1000 Australians' worries each and every month for more than a decade. So, what are we most concerned about amid the COVID-19 crisis, how much have our worries changed and which political party do we believe is most capable to navigate these waters?



Don't know: 18% None: 6%

Don't know: 20% None: 7%

| 4% |                          |
|----|--------------------------|
|    |                          |
|    | Don't know: 21% None: 7% |

1047 interviews were conducted via online panel between December 2 - 6, 2020 among Australian adults aged 18+. Data is weighted to match the profile of the Australian population. See www.ipsos.com/en-au/Issues-Monitor for further details.

Don't know: 20% None: 7%

Don't know: 21% None: 9%

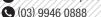
ALP

# lpsos

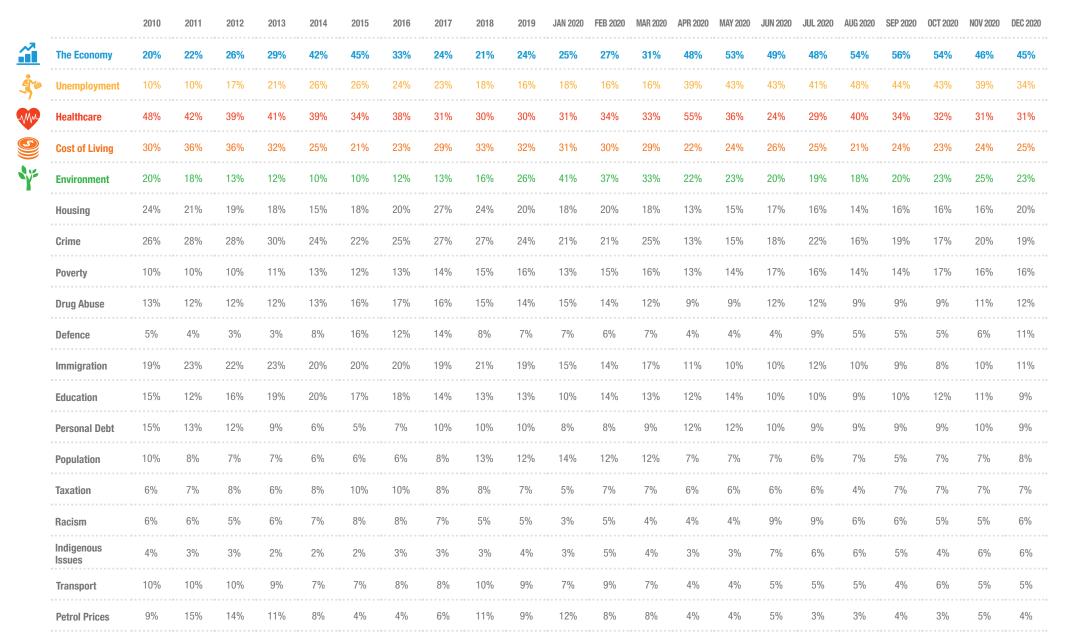
#### **IPSOS ISSUES MONITOR DECEMBER 2020**

The top issues facing Australia – concerns during COVID-19

Mark Davis Managing Director, Public Affairs, Australia and New Zealand Mark.Davis@ipsos.com



03) 9946 0888



The precision of Ipsos online polls are calculated using a credibility interval with a poll of 1,000 accurate to +/- 3.5 percentage points.

© 2020 lpsos. All rights reserved.

For more information on the lpsos use of credibility intervals, please visit the lpsos website: https://www.ipsos.com/sites/default/files/2017-03/lpsosPA\_CredibilityIntervals.pdf.