IPSOS Global Advisor

ATTITUDES TOWARDS SOCIALIST IDEALS IN THE 21st CENTURY

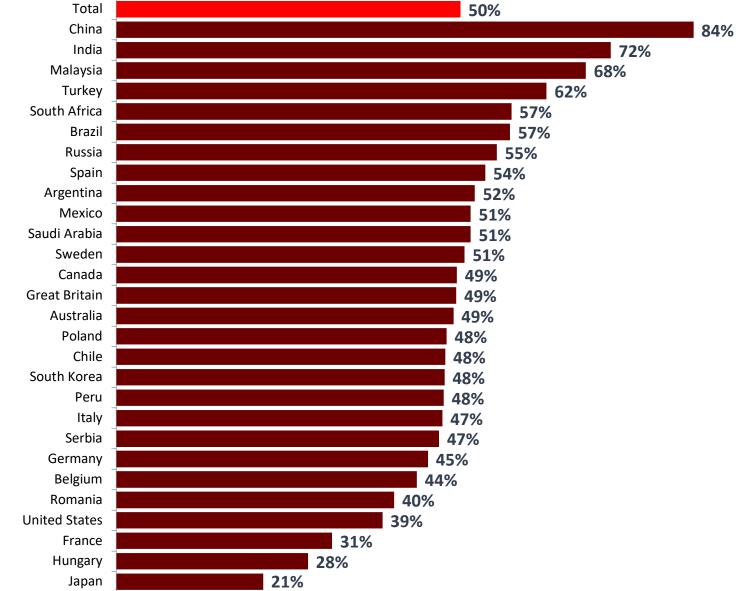
Ipsos Social Research Institute

© 2018 Ipsos. All rights reserved. Contains Ipsos' Confidential and Proprietary information and may not be disclosed or reproduced without the prior written consent of Ipsos.



Half of the respondents globally think that at present socialist ideals are of great value for societal progress – Chinese are most likely to agree, Japanese are the least likely.

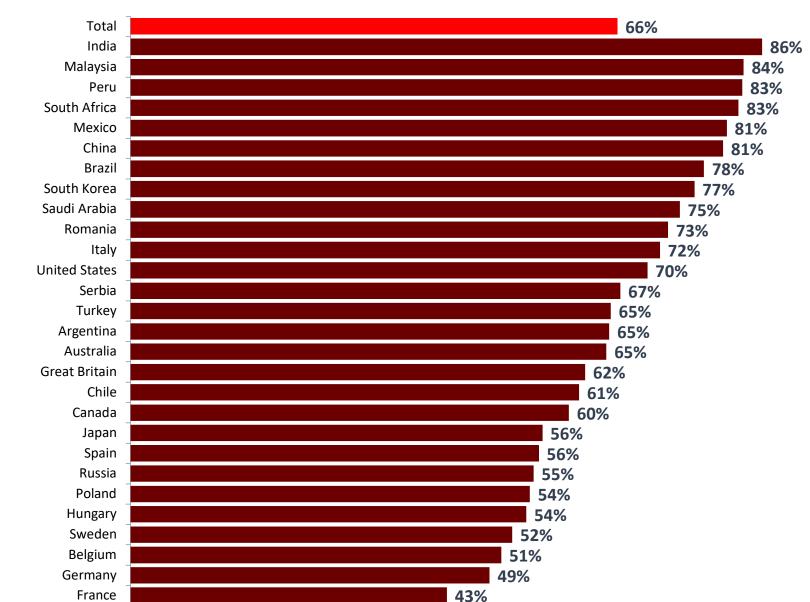
Q. Do you agree or disagree with the following statements: at present, socialist ideals are of great value for societal progress





Two thirds believe that free market competition brings out the best in people. Indians are most likely to agree while only 49 percent of Germans and 43 percent of the French agree.

Q. Do you agree or disagree with the following statements: free market competition brings out the best in people



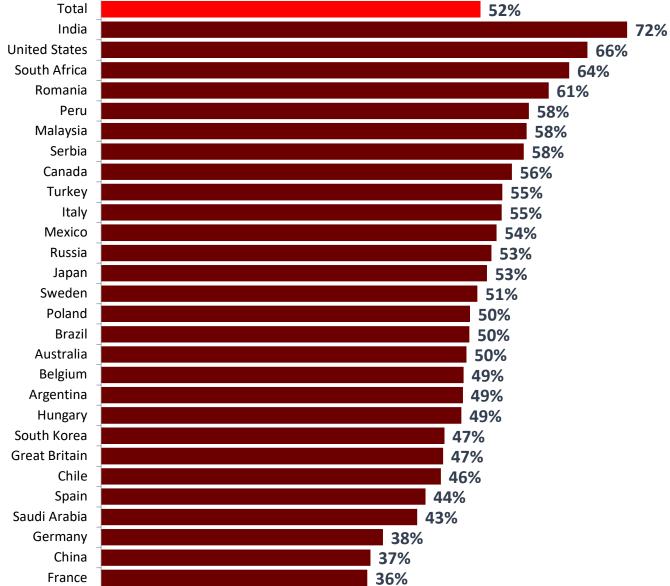
% STRONGLY/SOMEWHAT AGREE





Overall, more than half of the people think that individual freedom is more important than social justice. Indians are most likely to believe this whereas people in Germany, China and France are least likely to think this.

Q. Do you agree or disagree with the following statements: individual freedom is more important than social justice

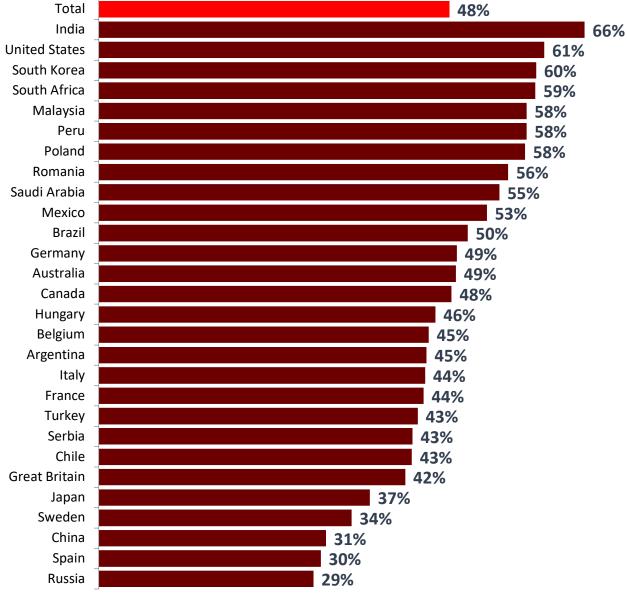






Almost half of all respondents think that socialism is a system of political oppression, mass surveillance and state terror. People from India and the USA are most likely to agree whereas people from China, Spain and Russia agree least likely to hold this opinion.

Q. Do you agree or disagree with the following statements: socialism (in France only: use socialist collectivism) is a system of political oppression mass surveillance and state terror

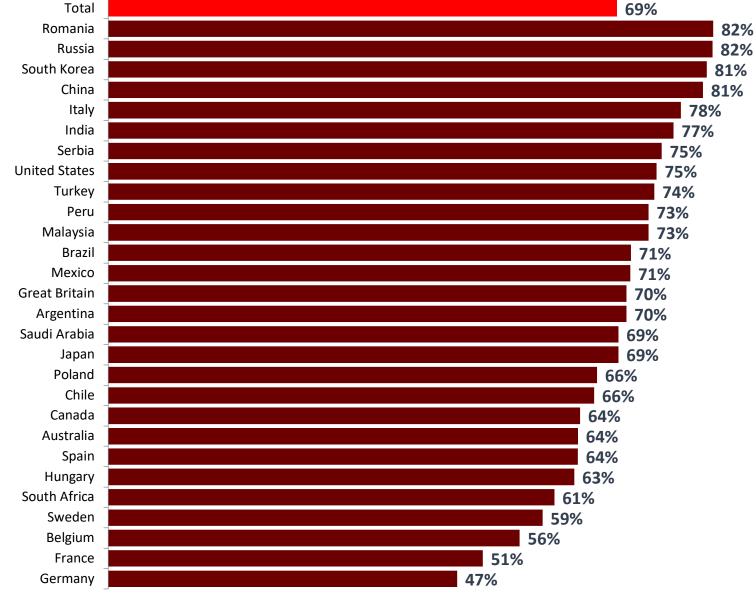




Globally, nearly seven in ten people think that it is right for those who are talented to earn more than those who are less gifted. Romanians and Russians agree with this statement most frequently whereas Germans are least likely to agree.

Q. Do you agree or disagree with the following statements: it is right for those who are talented to earn more than those who are less gifted



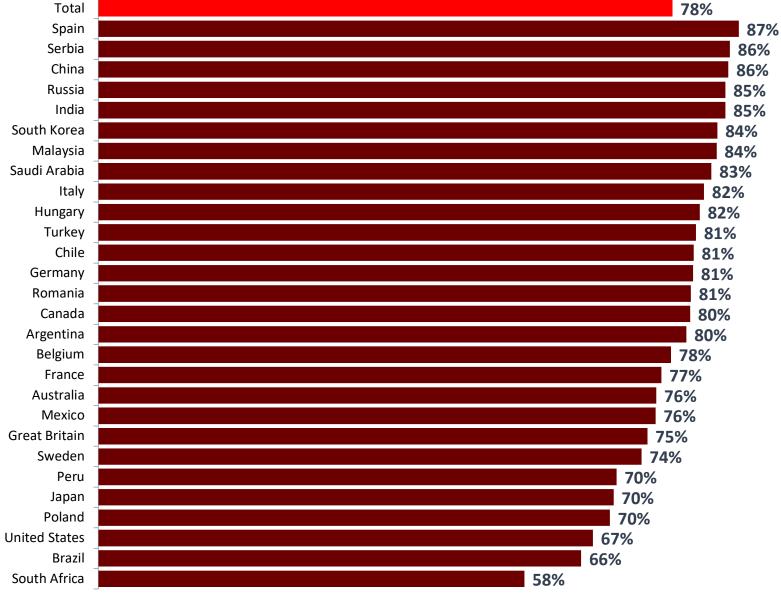




Overall, nearly eight in ten people think that the rich should be taxed more to support the poor. People from Spain agree most often and people from South Africa least often.

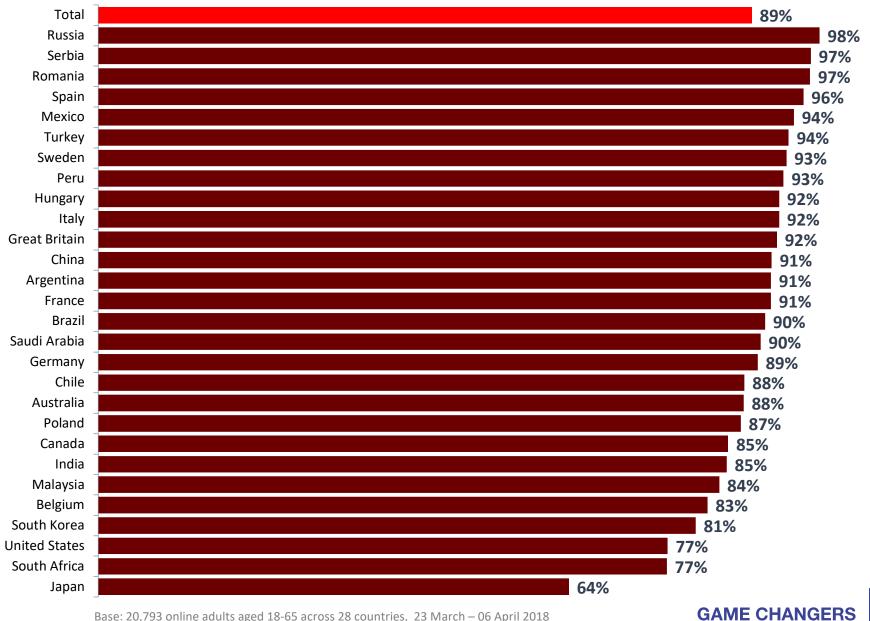
Q. Consider the following statements. Do you agree or disagree? In my country - the rich should be taxed more to support the poor





Globally, almost nine in ten people have the opinion that education should be free of charge. **Russians agree with this** statement most often whereas people in Japan agree least frequently.

Q2. Consider the following statements. Do you agree or disagree? In my country education should be free of charge



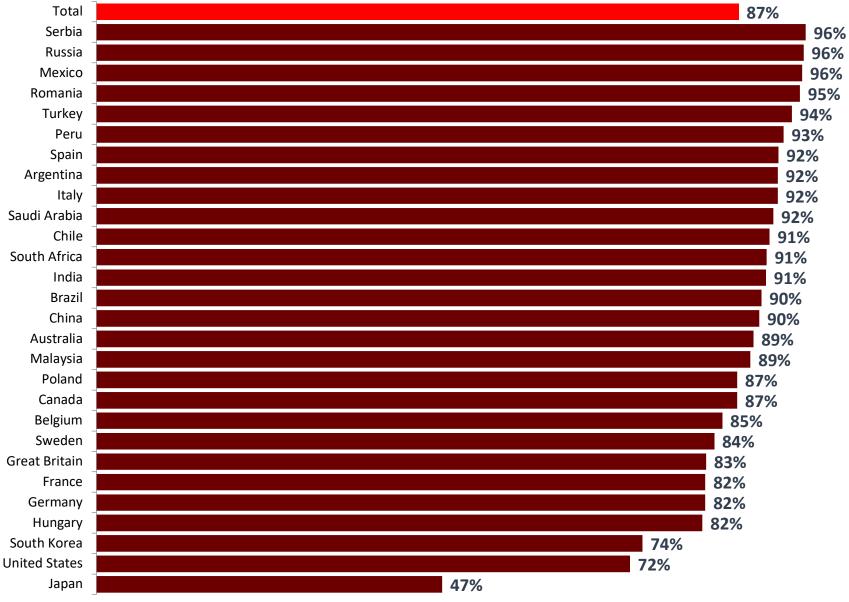
psos

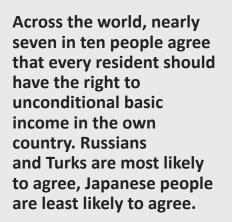
% STRONGLY/SOMEWHAT AGREE

Overall, almost nine in ten people agree that free healthcare is a human right in their country. Citizens of Serbia, Russia and Mexico agree most frequently whereas the Japans agree least frequently.

Q. Consider the following statements. Do you agree or disagree? In my country - free healthcare is a human right

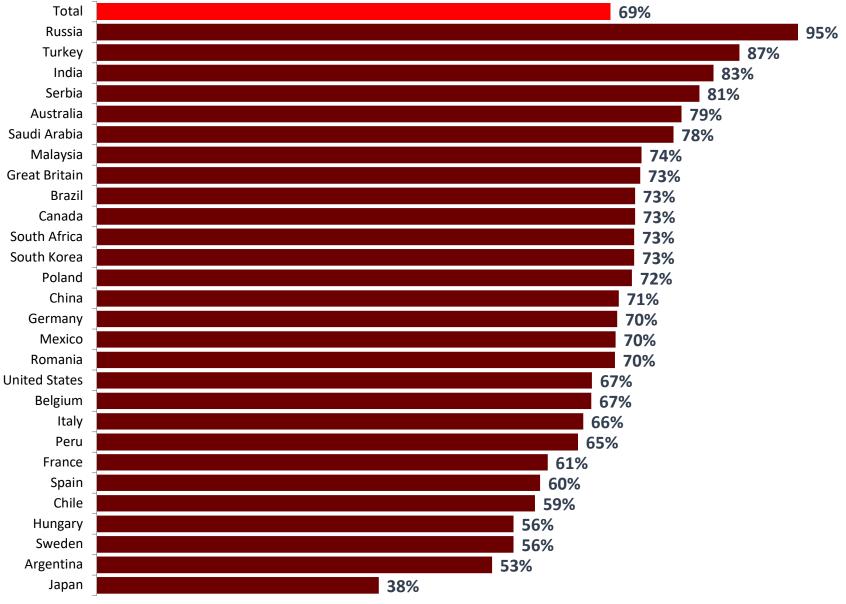






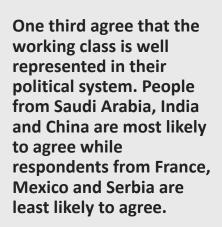
Q. Consider the following statements. Do you agree or disagree? In my country - every resident should have the right to unconditional basic income



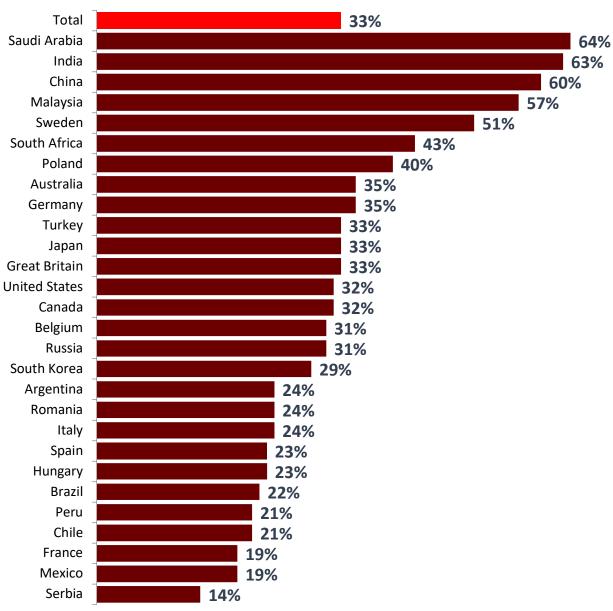


Base: 20,793 online adults aged 18-65 across 28 countries, 23 March – 06 April 2018

psos



Q. Consider the following statements. Do you agree or disagree? In my country - the working classes are well represented in our political system







Globally, six in ten people say their outlook of life and their opinions on issues that are important differ from the opinions of people in other countries. Russians are most likely and Australians least likely to think this way.

Q. Generally speaking, do you think that your outlook on life, your opinions on issues that are important, etc. are the same or different from people from other countries (i.e. Canadians, Germans) generally

% STRONGLY/SOMEWHAT DI	FFERENT
------------------------	---------

% STRONGLY/SOMEWHAT SAME

Total	62%	38%	
Russia	81%	19%	
Romania	77%	23%	
Turkey	74%	26%	
South Africa	74%	26%	
Japan	74%	26%	
Malaysia	74%	26%	
India	73%	27%	
Serbia	69%	31%	
United States	66%	34%	
Brazil	65%	35%	
Italy	63%	37%	
Mexico	63%	37%	
Germany	63%	37%	
Hungary	61%	39%	
France	60%	40%	
Peru	59%	41%	
Belgium	58%	42%	
Sweden	58%	43%	
Argentina	56%	44%	
Poland	56%	44%	
China	55%	45%	
Spain	55%	45%	
South Korea	54%	46%	
Canada	53%	47%	
Saudi Arabia	53%	47%	
Chile	51%	49%	
Great Britain	50%	50%	
Australia	47%	53%	



Methodology

- In total 20,793 interviews were conducted between 23 March – 6 April, 2018.
- The survey was conducted in 28 countries around the world, via the Ipsos Online Panel system in Argentina, Australia, Belgium, Brazil, Canada, Chile, China, France, Germany, Hungary, India, Italy, Japan, Malaysia, Mexico, Peru, Poland, Rumania, Russia, Saudi Arabia, Serbia, South Africa, South Korea, Spain, Sweden, Turkey, Great Britain, and the USA.
- Approximately 1000 individuals aged 18-65 were surveyed in Australia, Brazil, Canada, China, France, Italy, Japan, Romania, Russia, Spain, Great Britain, and the USA. Approximately 500 individuals aged 18-65 were surveyed in Argentina, Belgium, Chile, Hungary, India, Malaysia, Mexico, Peru, Poland, Saudi Arabia, Serbia, South Africa, South Korea, Sweden, Turkey.
- Where results do not sum to 100 or the 'difference' appears to be+-1 more/less than the actual, this may be due to rounding, multiple responses or the exclusion of don't knows or not stated responses.

 The data are weighted to match the profile of the population. 17 of the 28 countries surveyed generate nationally representative samples in their countries (Argentina, Australia, Belgium, Canada, France, Germany, Great Britain, Hungary, Italy, Japan, Poland, Rumania, Serbia, South Korea, Spain, Sweden, and United States). Brazil, Chile, China, India, Malaysia, Mexico, Peru, Russia, Saudi Arabia, South Africa and Turkey produce a national sample that is considered to represent a more affluent, connected population. These are still a vital social group to understand in these countries, representing an important and emerging middle class.

www.lpsos.com

FOR MORE INFORMATION PLEASE CONTACT:

Robert Grimm

Robert.grimm@ipsos.com

+49 (0)30 30306457900

Gudrun Witt

Gudrun.witt@ipsos.com

+49 (0)40 800964179

www.lpsos.com

