WHAT WORRIES THE



May

2018

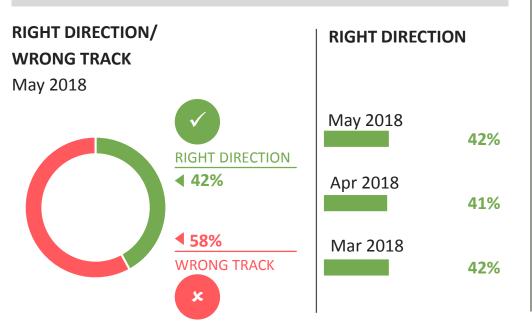


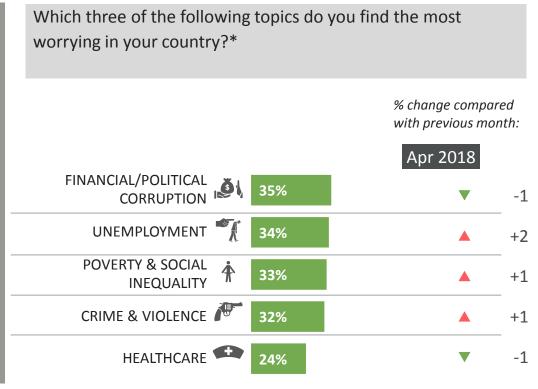
WORLD SUMMARY: MAY 2018

The majority (58%) of people around the world think things in their country are on the wrong track.

Financial/political corruption currently occupies the top spot for global concern with 35% saying this.

Generally speaking, would you say things in this country are heading in the right direction, or are they off on the wrong track?





Base: Representative sample of adults aged 16-64 in 28 participating countries. c.18,000 per month Source: Global Advisor

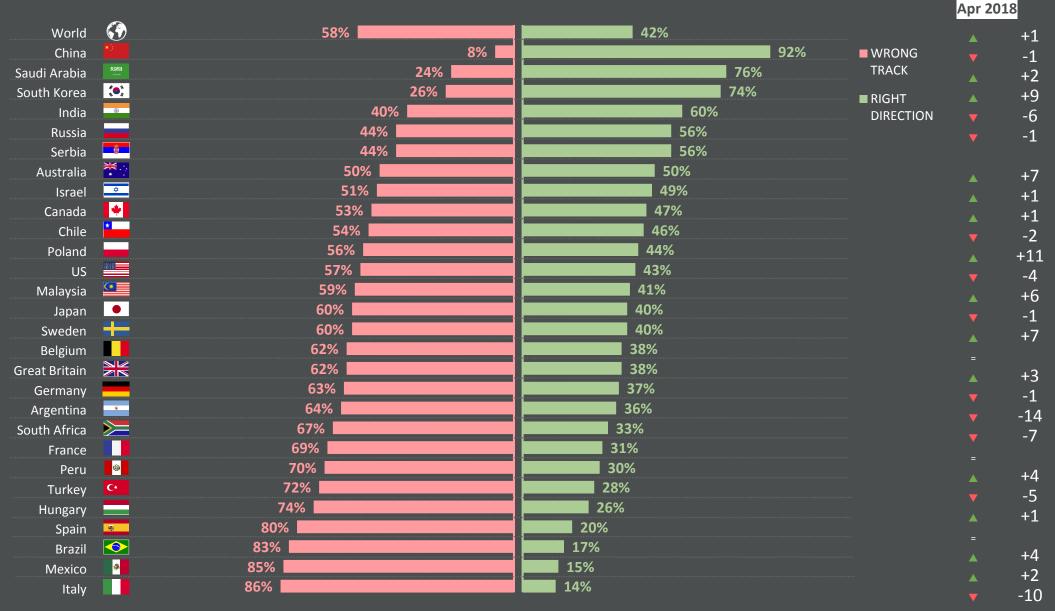
^{*}Please note that participants in China were not shown the full list of topics for this question. Financial/political corruption, poverty and social inequality, taxes, and rise of extremism were excluded from the list shown to Chinese participants.

COUNTRY COMPARISON

Ipsos Public Affairs

RIGHT DIRECTION/WRONG TRACK

% change compared with previous month:

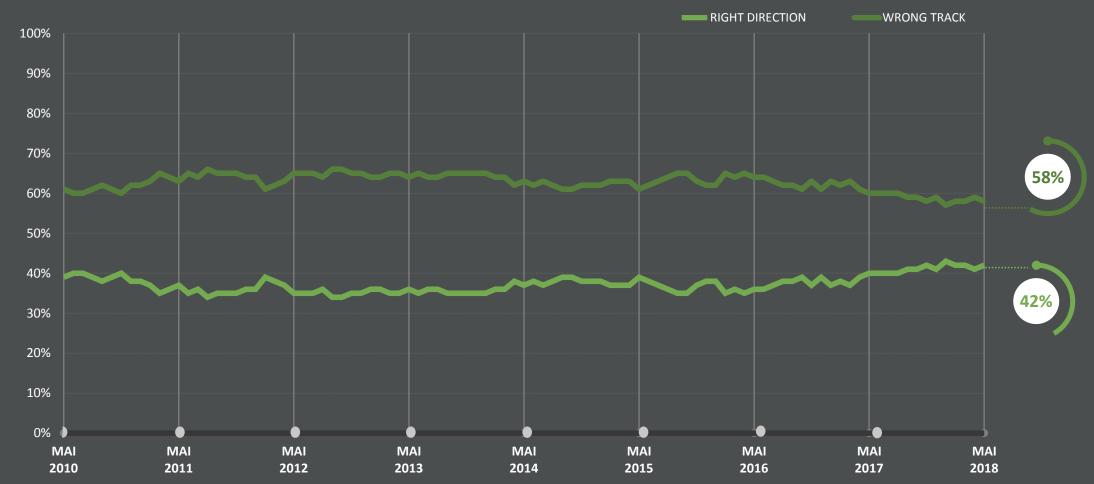


Base: Representative sample of 21,268 adults aged 16-64 in 28 participating countries, April 20th 2018 - May 4th 2018.



WORLD: RIGHT DIRECTION/ WRONG TRACK

Generally speaking, would you say things in this country are heading in the right direction, or are they off on the wrong track?



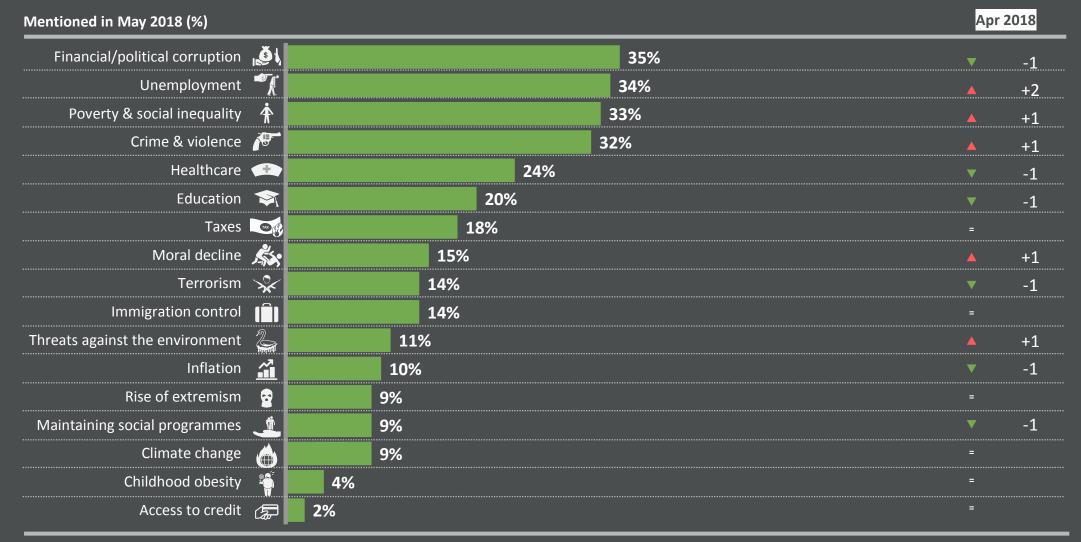
Base: Representative sample of adults aged 16-64, c.18,000 – 20,000 per month.

Source: Global Advisor

WORLD WORRIES

Which three of the following topics do you find the most worrying in your country?

% change compared with previous month:



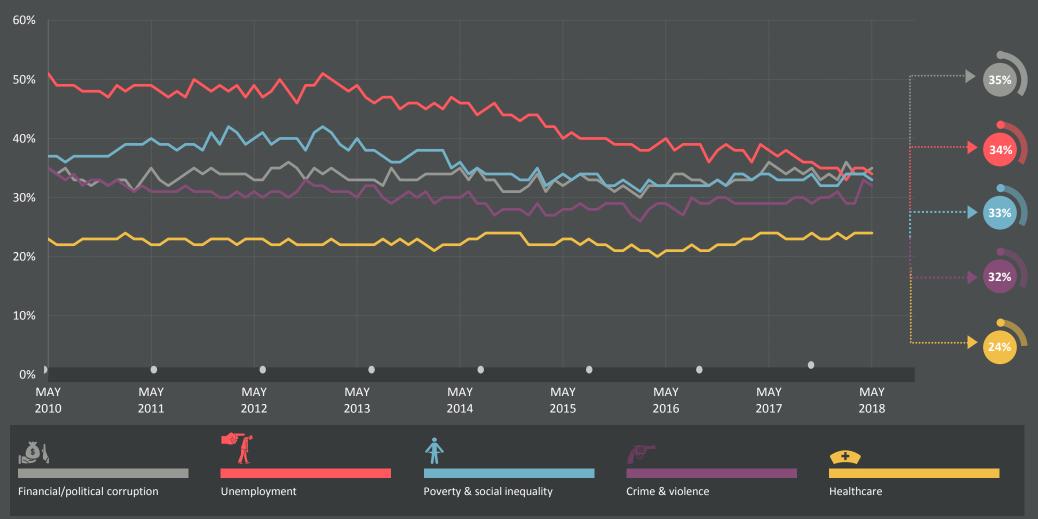
Base: Representative sample of adults aged 16-64. May 2018: 21,268; April 2018: 19,771. Source: Global Advisor



THE WORLD'S CURRENT TOP 5 WORRIES:

LONG-TERM TRENDS

Which three of the following topics do you find the most worrying in your country?



Base: Representative sample of adults aged 16-64, c.18,000-20,000 per month. Source: Global Advisor





WORLD WORRIES

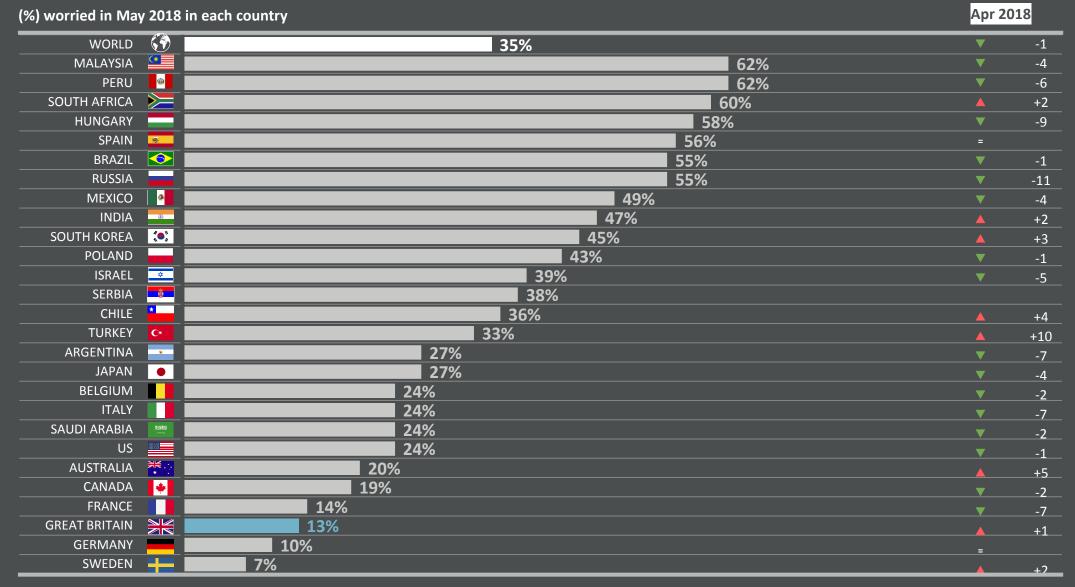
COUNTRY COMPARISON

Country comparison of all 17 concerns

1 | FINANCIAL/POLITICAL CORRUPTION

Which three of the following topics do you find the most worrying in your country?

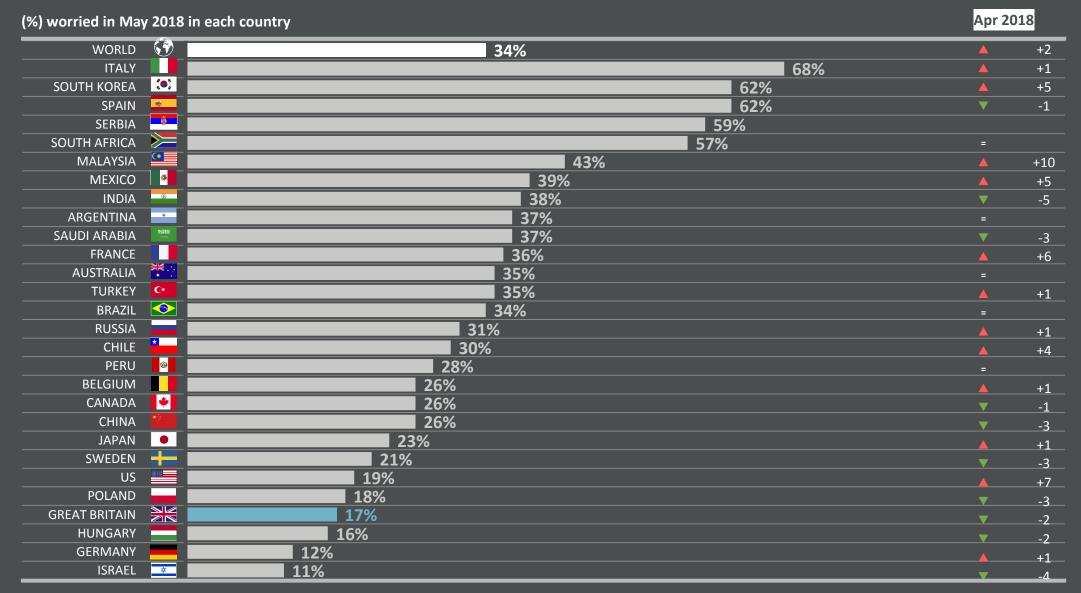
% change compared with previous month:



2 | UNEMPLOYMENT AND JOBS

Which three of the following topics do you find the most worrying in your country?

% change compared with previous month:

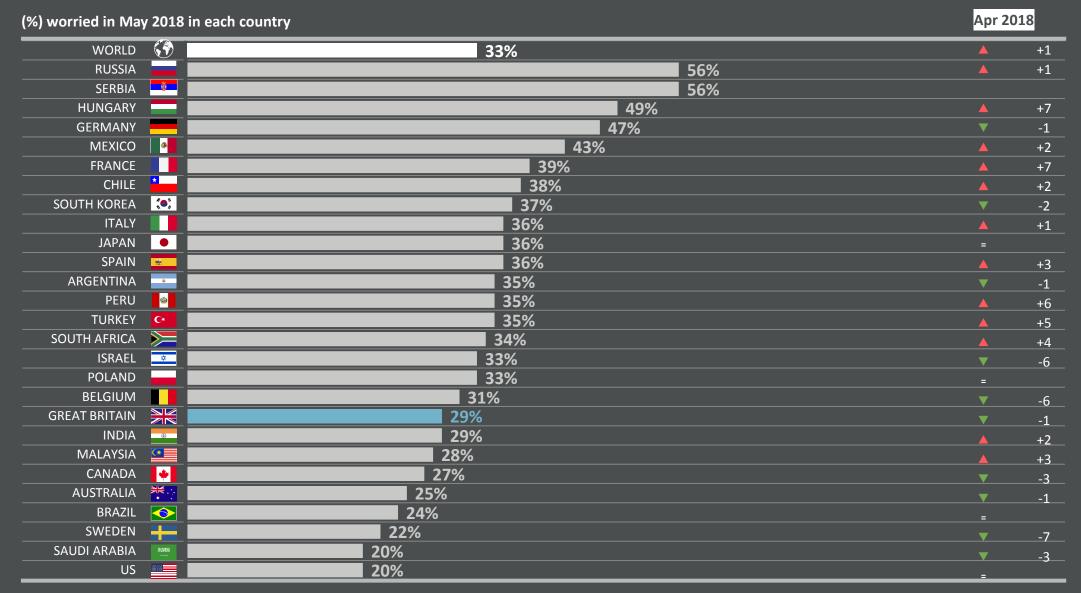




3 | POVERTY & SOCIAL INEQUALITY

Which three of the following topics do you find the most worrying in your country?

% change compared with previous month:

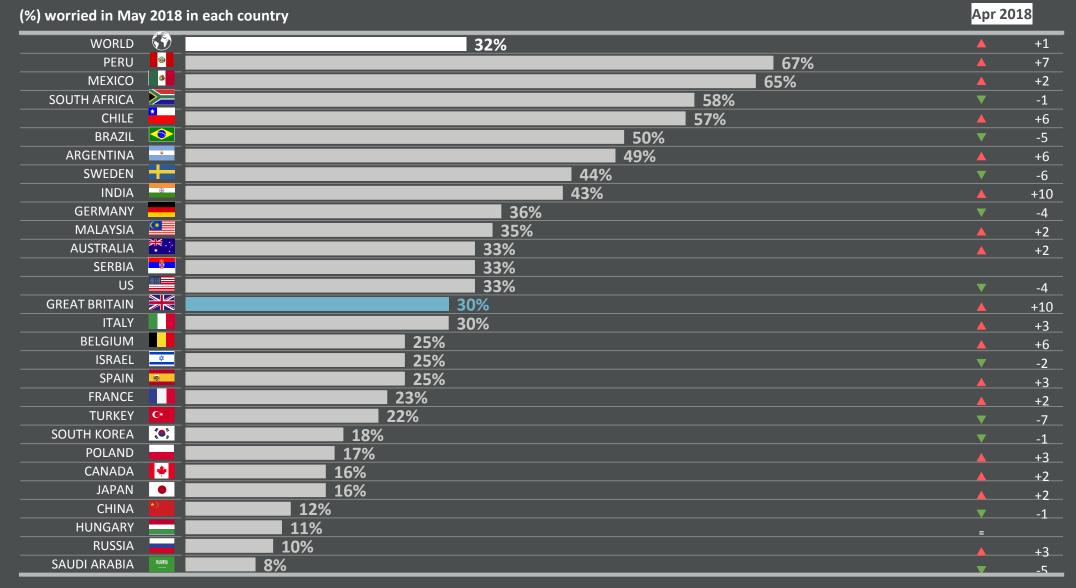




4 | CRIME & VIOLENCE

Which three of the following topics do you find the most worrying in your country?

% change compared with previous month:

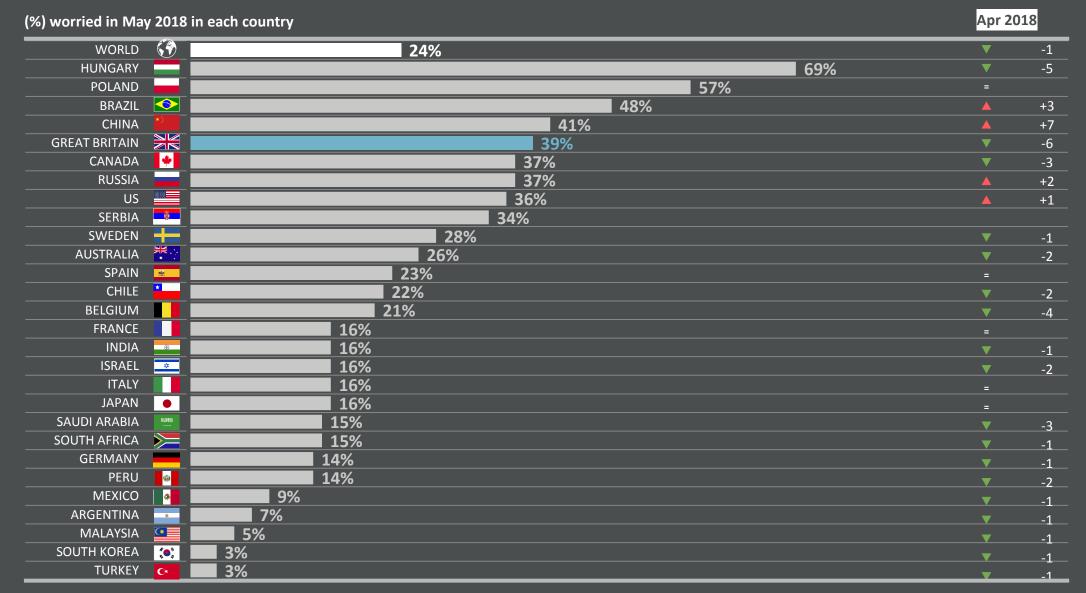




5 | HEALTHCARE

Which three of the following topics do you find the most worrying in your country?

% change compared with previous month:





6 | EDUCATION

Which three of the following topics do you find the most worrying in your country?

% change compared with previous month:

(%) worried in May	, 2018	in each country	Apr 2	018
WORLD		20%	▼	-1
CHILE	×	38%	▼	-6
PERU	©	38%	▼	-5
ARGENTINA	*	34%	A	+4
HUNGARY		33%	▼	-1
MEXICO		33%	A	+5
BRAZIL		32%	A	+1
TURKEY	C*	30%	A	+1
ISRAEL	❖	29%	=	
CHINA	**	24%		-4
SAUDI ARABIA	5970	23%		+1
RUSSIA		20%		+6
SOUTH AFRICA		20%		+1
SPAIN	<u>®</u> ** ∴	18%	▼	-1
AUSTRALIA	****	17%		-1
INDIA		17%		-2
FRANCE US		15%		-1
GREAT BRITAIN		15%		-1
SERBIA		14% 14%		+2
SOUTH KOREA	(•)	14%		
CANADA	*	13%		+3
GERMANY		13%	▼	-1 +1
JAPAN		13%		+ <u>1</u>
POLAND		10%	V	 +1
BELGIUM	П	9%	→	+1 -2
SWEDEN		9%	`	
ITALY		8%	`	-3 -2
MALAYSIA		8%		

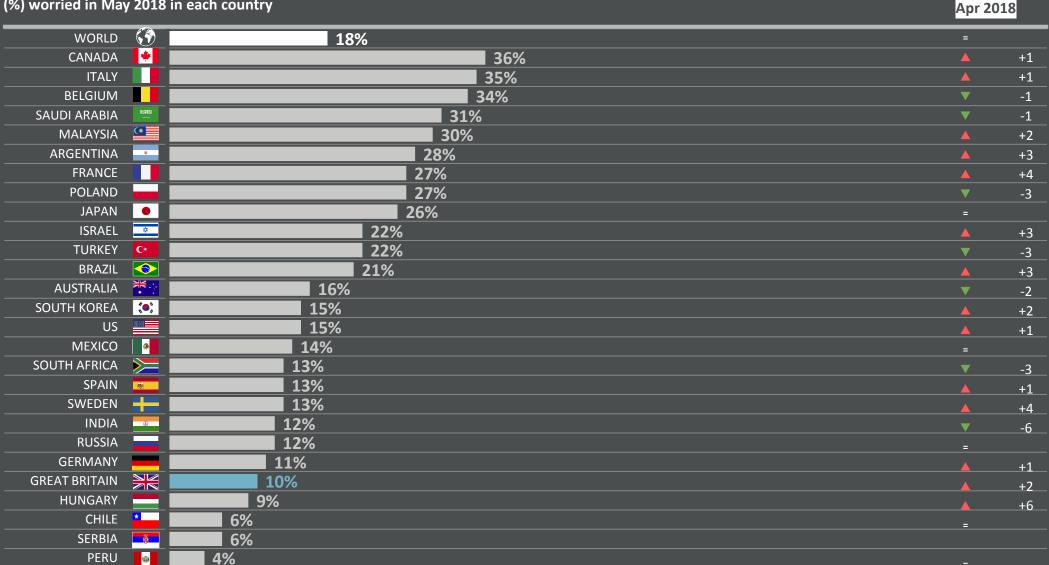


TAXES

Which three of the following topics do you find the most worrying in your country?

% change compared with previous month:

(%)) worried in	May 2018 in	each country
-----	--------------	-------------	--------------



8 MORAL DECLINE

Which three of the following topics do you find the most worrying in your country?

% change compared with previous month:

A 2010

(%) worried in Ma	y 2018	in each country	Apr	2018
WORLD		15%	<u> </u>	+1
CHINA		28%	▼	-9
MALAYSIA		27%	=	
SERBIA		26%		
SAUDI ARABIA	5:319	23%	A	+3
JAPAN	•	22%	▼	-4
US		22%	▼	-1
ISRAEL	❖	20%	<u> </u>	+3
GERMANY		19%	<u> </u>	+2
SOUTH KOREA	(0)	19%	A	+1
GREAT BRITAIN		16%	▲	+2
INDIA	8	14%	<u> </u>	+3
POLAND		14%	=	
BELGIUM		13%	<u> </u>	+1
FRANCE		13%	<u> </u>	+1
HUNGARY		13%		+1_
RUSSIA		13%	▼_	-3
TURKEY	C*	13%		+3
AUSTRALIA	*	11%	▼	-2
CANADA	*	11%	▼	-1
ITALY		11%		
PERU SWEDEN		11%		
CHILE	*	11%		+1_
SOUTH AFRICA		10%		+2
MEXICO		10%	A	+2
BRAZIL		8%	▼ :	-1_
SPAIN		7% 7% 7%	▼	-1_
ARGENTINA	469	6%	=	
ARGENTINA		0/6	<u> </u>	_2

9 | TERRORISM

Which three of the following topics do you find the most worrying in your country?

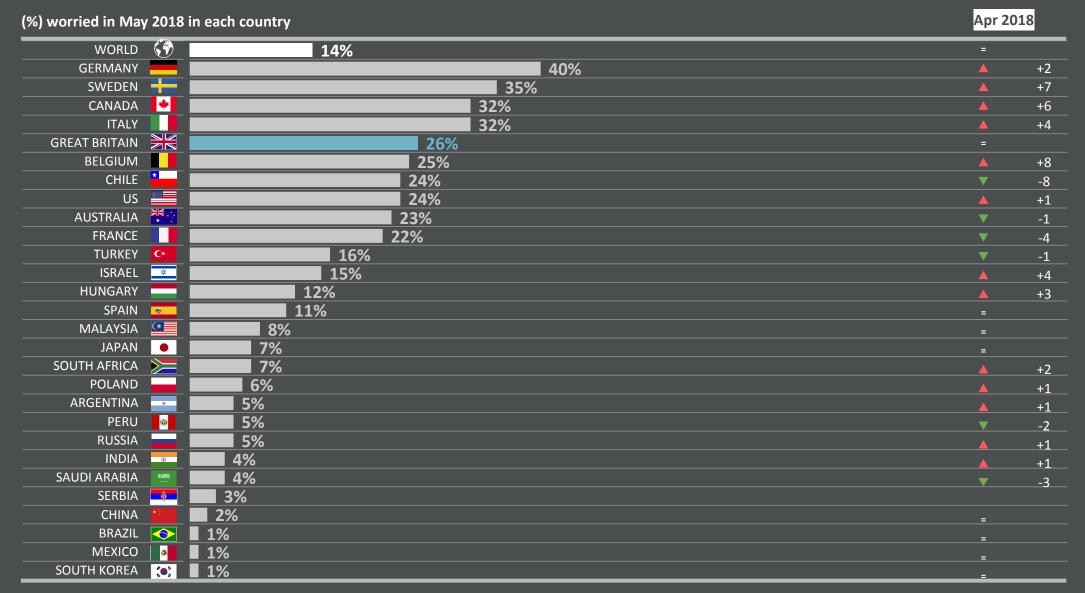
% change compared with previous month:

(%) worried in Ma	y 2018	in each country	Apr 20	18
WORLD		14%	▼	-1
ISRAEL	*	42%	▼	-1
FRANCE		36%	▼	-13
TURKEY	C×.	35%	▼	-10
GREAT BRITAIN		28%	▼	-1
US		28%	▼	-3
GERMANY		24%	A	+1
SAUDI ARABIA	\$5309 —	22%	▼	-3
SWEDEN	+	21%	A	+7
BELGIUM		19%	▼	-4
INDIA	0	19%	▼	-2
			=	
CANADA	*	11%	A	+3
ITALY		10%	A	+2
SPAIN	總	10%	▼	-1
MALAYSIA		8%	A	+2
PERU	٥	8%	<u> </u>	+2
CHINA	*)	7%		+1
JAPAN	•	7%	▼	-2
POLAND		5%	=	
RUSSIA		5%	▼	-2
SERBIA	***	5%		
MEXICO		4%		+2
BRAZIL		3%		+1_
CHILE	*	3%	=	
ARGENTINA	*	2 %		+1
SOUTH AFRICA		2 %	=	
HUNGARY		1 %	▼	-1
SOUTH KOREA	(•)	■ 1%	▼	1

10 | IMMIGRATION CONTROL

Which three of the following topics do you find the most worrying in your country?

% change compared with previous month:



11 | THREATS AGAINST THE ENVIRONMENT

Which three of the following topics do you find the most worrying in your country?

% change compared with previous month:

A 2010

(%) worried in Ma	y 2018	in each country	Apr	2018
WORLD		11%	<u> </u>	+1
CHINA		44%	A	+4
SOUTH KOREA	(•)	20%	▼	-1
SWEDEN	#	17%	A	+3
GERMANY		16%	A	+3
BELGIUM		15%	▼	-1
INDIA	(8)	15%	A	+1
CANADA	*	14%	A	+1
FRANCE		14%	A	+3
AUSTRALIA	*	13%	<u> </u>	+1
POLAND		12%	-	
RUSSIA		12%	<u> </u>	+4
GREAT BRITAIN		10%	=	
JAPAN	•	10%	▼	-1
PERU	0	10%		+3
US		10%	<u> </u>	+4
CHILE	*	9%	▼	-1
SAUDI ARABIA	\$200 —	9%	<u> </u>	+2
MEXICO		8%	<u>▼</u>	-2
ISRAEL	❖	7%	<u> </u>	+3
MALAYSIA		7%	▼	-1
SERBIA	*	7%		
ITALY		6%	<u> </u>	+1
SPAIN	瘢	5%	<u> </u>	+1_
BRAZIL	6	4%	-	
HUNGARY		3%	=	
SOUTH AFRICA		3%	<u> </u>	+1_
TURKEY	C*	2%	▼	-1
ARGENTINA	*	■ 1%		_1

12 | INFLATION

Which three of the following topics do you find the most worrying in your country?

% change compared with previous month:

(%) worried in Ma	y 2018	in each country	Арі	2018
WORLD		10%	▼	-1
ARGENTINA	*	54%	▼	-2
CHINA		34%	<u> </u>	+1
TURKEY	C+	26%		+2
AUSTRALIA	*	15%	A	+2
MALAYSIA		15%	▼	-9
RUSSIA		15%	▼	-2
CANADA	*	13%	▼	-1
MEXICO	φ.	12%	▼	-3
SAUDI ARABIA	5570	10%	▼	-2
SOUTH AFRICA		10%	<u> </u>	+1
BRAZIL		9%	<u> </u>	+1
INDIA	3	9%	▼	-1
JAPAN		9%	<u> </u>	+3
GREAT BRITAIN		8%	▼	-2
SOUTH KOREA	(•)	8%	▼	-4
PERU	@	7 %	<u> </u>	+1
BELGIUM		6%	=	
US		6%	<u> </u>	+2
CHILE	*	5%	<u> </u>	+1
FRANCE	Щ	5%		+2
GERMANY		3%		+1
POLAND		3%	_	5
HUNGARY		2 %	-	
ISRAEL	*	2%		+1_
ITALY		2 %	<u> </u>	-1_
SPAIN	<u>@</u>	2%	=	
SWEDEN		2%		+2
SERBIA		■ 1 %		

13 | RISE OF EXTREMISM

Which three of the following topics do you find the most worrying in your country?

% change compared with previous month:

(%) worried in Ma	y 2018	in each country	A	pr 201	. 8
WORLD		9%		=	
SWEDEN	—	23%	٧	▼	-1
BELGIUM		22%		<u> </u>	+10
GERMANY		20%	7	▼	-4
GREAT BRITAIN		18%	7	▼	-5
FRANCE		17%	,	▼	-2
ISRAEL	*	17%	4	A	+5
TURKEY	C*	14%	4	A	+4
US		14%	· ·	▼	-4
POLAND		11%		=	
INDIA	***	10%	A	A	+2
AUSTRALIA	*	9%		=	
HUNGARY		8%		A	+3
MALAYSIA		8%	Y	▼	-4
SPAIN	櫛	8%	Y	▼	-3
SAUDI ARABIA	5.519	7%			+1
CANADA	*	6%	•	▼	-1
JAPAN	•	5%	Y	▼	-1
SOUTH KOREA	(0)	5%		=	
ITALY		4%	1	▼	-3
RUSSIA		4%	•	▼	-1
SOUTH AFRICA	>=	4%		▼	-2
BRAZIL	(4)	3%		=	
SERBIA		3%			
ARGENTINA	*	2%		=	
CHILE	*	2%		=	
MEXICO	Q.	■ 1%		=	
PERU	@	*		V	1

14 | MAINTAINING SOCIAL PROGRAMMES

Which three of the following topics do you find the most worrying in your country?

% change compared with previous month:

(%) worried in Ma	y 2018	in each country	Apr 201	T8
WORLD		9%	▼	-1
JAPAN		37%	A	+3
CHINA	*)	34%	A	+7
SWEDEN		20%	▼	-9
POLAND		18%	A	+7
GREAT BRITAIN		14%	▼	-2
SOUTH KOREA	(*)	14%	▼	-8
SPAIN	極	10%	▼	-1
AUSTRALIA	**:	9%	▼	-4
RUSSIA		9%	▼	-2
CANADA	*	8%	▼	-2
ISRAEL	*	8%	=	
BELGIUM		7%	▼	-4
ITALY		7%	▼	-1
SAUDI ARABIA	\$200 	7%	A	+2
SERBIA		7%		
US		7%	=	
GERMANY		6%	▼	-1
HUNGARY		5 %	▼	-1
CHILE	*	4%	▼	-1
ARGENTINA	*	3%	▼	-1
FRANCE		3%	=	
INDIA	(1)	3%	<u> </u>	+1
TURKEY	C*	3%	<u> </u>	+2
BRAZIL		2%	▼	1
MALAYSIA		2%	=	
MEXICO		2%	▼	-1
PERU	@	2%	=	
SOUTH AFRICA		2%	V	-1

15 | CLIMATE CHANGE

Which three of the following topics do you find the most worrying in your country?

% change compared with previous month:

(%) worried in May	y 2018	in each country	Apr 2	018
WORLD		9%	=	
CHINA		31%	A	+9
AUSTRALIA	* :	20%	A	+2
CANADA	*	19%	_	+2
GERMANY		17%	_	+1
SAUDI ARABIA	5,970	15%	_	+7
JAPAN	•	13%	▼	-3
SOUTH KOREA	(0)	13%	▼	-2
SWEDEN	<u> = </u>	13%	▼	-1
BELGIUM		12%	=	
FRANCE		12%	_	+3
		12%	A	+1
INDIA	4	11%	▼	-4
GREAT BRITAIN		9%	A	+1
SPAIN	緞	7%	=	
POLAND		6%	▼	-1
PERU	©	6%	A	+2
MEXICO	0.	5%	▼	-4
CHILE	*	4%	▼	-2
HUNGARY		4%	=	
ITALY		4%	<u> </u>	+1
MALAYSIA		4%		+1
ISRAEL	≎	3%	=	
RUSSIA		3%		+1
SERBIA		3%		
TURKEY	C*	3%		-1_
ARGENTINA	*	2%	▼	-1
SOUTH AFRICA		2 %		-1
BRAZIL	(3)	■ 1%		

16 | CHILDHOOD OBESITY

Which three of the following topics do you find the most worrying in your country?

% change compared with previous month:

(%) worried in May	y 2018	in each country	,	Apr 201	18
WORLD		4%		=	
SAUDI ARABIA	5910	13%		=	
POLAND		11%		A	+5
AUSTRALIA	*	6%		▼	-2
CHILE	*	6%		▼	-2
CHINA	*)	5 %		▼	-2
GREAT BRITAIN		5 %		=	
BELGIUM		4%		▼	-1
GERMANY		4%		A	+1
HUNGARY		4%		A	+2
INDIA	1	4%		=	
ISRAEL	*	4%		=	
MALAYSIA		4%		A	+1
MEXICO	9	4%		▼	-1
US		4%		=	
CANADA		3%		▼	-1
SERBIA		3%			
TURKEY	C*	3%		A	+2
ARGENTINA	*	2%		A	+1
RUSSIA		2%		=	
SPAIN	無	2%		=	
SWEDEN	#	2%		▼	-2
BRAZIL		1 %		=	
FRANCE		1 %		▼	-1
ITALY		1 %		=	
JAPAN		1 %		=	
PERU	#	1 %		=	
SOUTH KOREA		■ 1%		=	
SOUTH AFRICA		*		V	-1



17 | ACCESS TO CREDIT

Which three of the following topics do you find the most worrying in your country?

% change compared with previous month:

(%) worried in May	y 2018	in each country	Apr	r 2018
WORLD		2 %	-	
SAUDI ARABIA	5,510	5%	<u> </u>	+1
CHINA		4%	▼	-1
RUSSIA		4%		+1
ARGENTINA	*	3%	=	
CANADA	*	3%	<u> </u>	+1
CHILE	*	3%	<u> </u>	+2
GREAT BRITAIN		3%	<u> </u>	+1
MALAYSIA		3%	=	
POLAND		3%	▼	-1
SOUTH KOREA	(0)	3%	<u> </u>	+1
SWEDEN	+	3%	<u> </u>	+1
AUSTRALIA	*	2 %	=	
BELGIUM		2 %	▼	-1
HUNGARY		2 %	▼	-1
JAPAN	•	2 %	=	
BRAZIL	<u> </u>	■ 1%	▼	-1
FRANCE		■ 1%	-	
GERMANY		■ 1%	=	
INDIA	(3)	■ 1%	<u> </u>	-1
ISRAEL	❖	■ 1%	=	
ITALY		■ 1%	_	-2
MEXICO		■ 1%	_	-1
PERU	6	<u>1</u> 1%	=	
SERBIA		<u>1</u> %		
SOUTH AFRICA		1 %	<u> </u>	-1
SPAIN	極	1 %		+1_
TURKEY	C×	1 %	<u> </u>	-1
US		■ 1%		



METHODOLOGY

METHODOLOGY

The survey is conducted monthly in 28 countries around the world via the Ipsos Online Panel system. The countries included are Argentina, Australia, Belgium, Brazil, Canada, Chile, China, France, Great Britain, Germany, Hungary, India, Israel, Italy, Japan, Malaysia, Mexico, Peru, Poland, Russia, Saudi Arabia, Serbia, South Africa, South Korea, Spain, Sweden, Turkey and the United States of America.

A survey with an unweighted probability sample of this size would have an estimated margin of error of \pm -3.1 percentage points for a sample of 1,000 and an estimated margin of error of \pm -4.5 percentage points for a 500 sample 19 times out of 20.

An international sample of 21,268 adults aged 18-64 in Canada, Israel and the US, and aged 16-64 in all other countries, were interviewed between April 20th 2018 and May 4th 2018.

In 17 of the 28 countries surveyed internet penetration is sufficiently high to think of the samples as representative of the wider population within the age ranges covered: Argentina, Australia, Belgium, Canada, France, Germany, Hungary, Israel, Italy, Japan, Poland, Serbia, South Korea, Spain, Sweden, Great Britain and United States.

Approximately 1000+ individuals participated on a country by country basis via the Ipsos Online Panel with the exception of Argentina, Belgium, Hungary, India, Israel, Mexico, Peru, Poland, Russia, Saudi Arabia, South Africa, South Korea, Sweden and Turkey, where each have a sample of approximately 500+.

Brazil, Chile, China, India, Malaysia, Mexico, Russia, Peru, Saudi Arabia, South Africa and Turkey have lower levels of internet penetration and so these samples should not be considered nationally representative, and instead be considered to represent a more affluent, connected population. These are still a vital social group to understand in these countries, representing an important and emerging middle class.

Weighting has been employed to balance demographics and ensure that the sample's composition reflects that of the adult population according to the most recent country census data.



APPENDIX

FOR MORE INFORMATION

Simon Atkinson

Chief Knowledge Officer

simon.atkinson@ipsos.com

Bobby Duffy

Managing Director of Social Research

bobby.duffy@ipsos.com

