

IPSOS ISSUES MONITOR JUNE 2018

The top issues facing Australia

Daniel Evans
Deputy Managing Director

■ dan.evans@ipsos.com

(03) 9946 0850

Research Manager

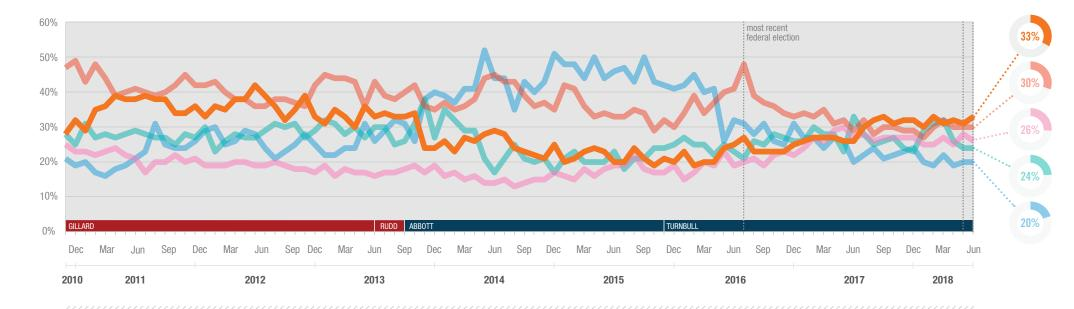
lucy.hedt@ipso

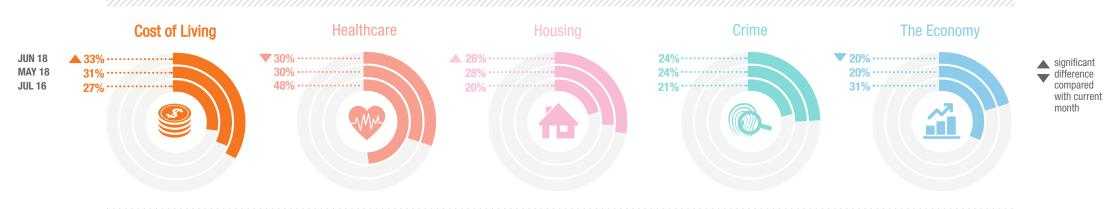
Lucy Hedt



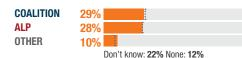


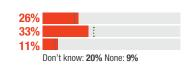
Each month we ask 1,000 Australians to select the three most important issues facing the nation. The top five issues facing Australia in June 2018 are shown below. A summary of all issues facing Australia can be found overleaf. If you would like to know more about the Ipsos Issues Monitor, or Ipsos Public Affairs, please contact Daniel Evans or Lucy Hedt.

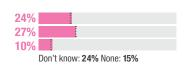


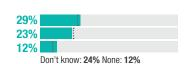


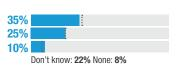
Party most capable to manage the top issues facing Australia















IPSOS ISSUES MONITOR JUNE 2018

The top issues facing Australia

Indigenous Issues

4%

3%

3%

2%

2%

2%

3%

3%

Daniel Evans
Deputy Managing Director

■ dan.evans@ipsos.com

3%

3%

3%

2%

4%

3%

Research Manager

lucy.hedt@ipsos.com

Lucy Hedt

■ lucy.hedt@ipsos.co
(03) 9946 0832



	777.	/////	/////	7
10	(03)	9946	0850	

		2010	2011	2012	2013	2014	2015	2016	2017	JAN 2018	FEB 2018	MAR 2018	APR 2018	MAY 2018	JUN 2018
	Cost of Living	30%	36%	36%	32%	25%	21%	23%	29%	30%	33%	31%	32 %	31%	33%
WW.	Healthcare	48%	42%	39%	41%	39%	34%	38%	31%	27%	30%	32%	30%	30%	30%
	Housing	24%	21%	19%	18%	15%	18%	20%	27%	25%	25%	27%	25%	28%	26%
	Crime	26%	28%	28%	30%	24%	22%	25%	27%	29%	31%	32%	26%	24%	24%
	The Economy	20%	22%	26%	29%	42%	45%	33%	24%	20%	19%	22%	19%	20%	20%
	Unemployment	10%	10%	17%	21%	26%	26%	24%	23%	20%	19%	16%	18%	17%	20%
	Immigration	19%	23%	22%	23%	20%	20%	20%	19%	22%	17%	21%	21%	21%	20%
	Environment	20%	18%	13%	12%	10%	10%	12%	13%	14%	16%	13%	16%	16%	15%
	Poverty	10%	10%	10%	11%	13%	12%	13%	14%	15%	16%	15%	16%	17%	15%
	Drug Abuse	13%	12%	12%	12%	13%	16%	17%	16%	16%	17%	16%	16%	15%	15%
	Petrol Prices	9%	15%	14%	11%	8%	4%	4%	6%	9%	7%	7%	8%	9%	14%
	Education	15%	12%	16%	19%	20%	17%	18%	14%	14%	13%	14%	12%	16%	12%
	Population	10%	8%	7%	7%	6%	6%	6%	8%	10%	9%	12%	15%	13%	11%
	Transport	10%	10%	10%	9%	7%	7%	8%	8%	11%	8%	9%	10%	12%	11%
	Personal Debt	15%	13%	12%	9%	6%	5%	7%	10%	10%	11%	10%	10%	11%	9%
	Taxation	6%	7%	8%	6%	8%	10%	10%	8%	8%	8%	8%	7%	8%	8%
	Defence	5%	4%	3%	3%	8%	16%	12%	14%	10%	10%	8%	10%	6%	8%
	Racism	6%	6%	5%	6%	7%	8%	8%	7%	6%	6%	4%	5%	5%	5%