

December 2018

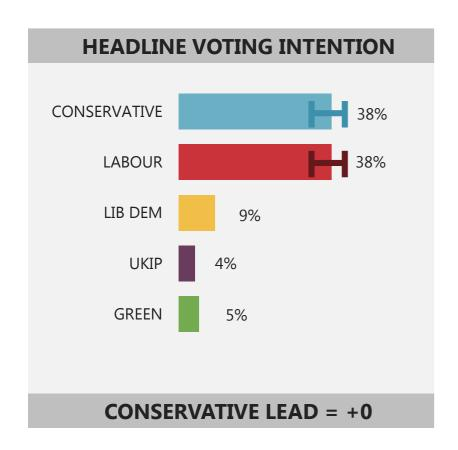
VOTING INTENTIONS

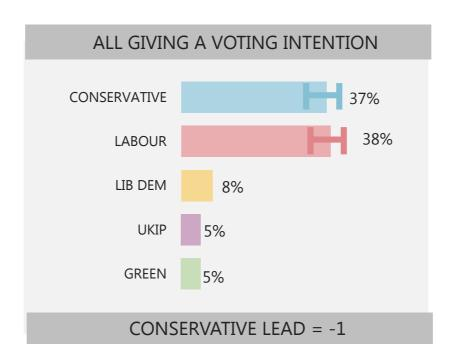




Voting Intention: December 2018

HOW WOULD YOU VOTE IF THERE WERE A GENERAL ELECTION TOMORROW?





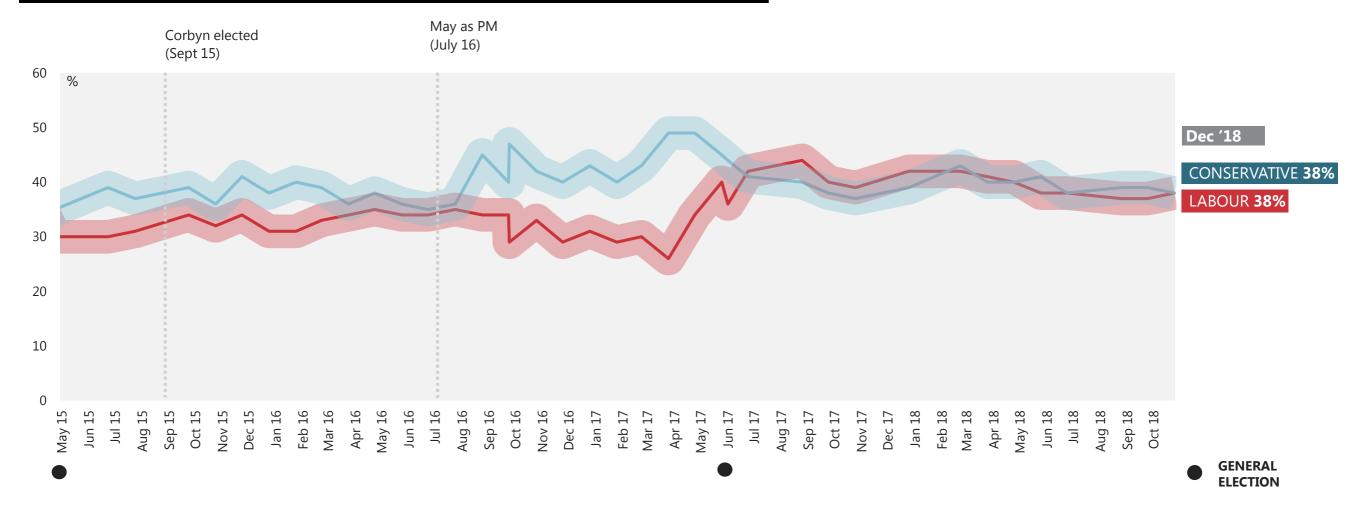


Base: 1049 British adults 18+, 30 November – 5 December 2018; Headline Voting Intention: all 9/10 certain to vote and always/usually/it depends vote in General Elections = 811 Margin of error is displayed at +/- 4% All polls are subject to a wide range of potential sources of error. On the basis of the historical record of the polls at recent general elections, there is a 9 in 10 chance that the true value of a party's support lies within 4 points of the estimates provided by this poll, and a 2 in 3 chance that they lie within 2 points. This is especially important to keep in mind when calculating party lead figures.



Headline voting intention: Since 2015 General Election

HOW WOULD YOU VOTE IF THERE WERE A GENERAL ELECTION TOMORROW?



Base: c. 800 British adults; Prior to July 2015 the turnout filter is "All certain to vote"; From July 2015 turnout filter is "all 9/10 certain to vote and always/usually/it depends vote in General Elections

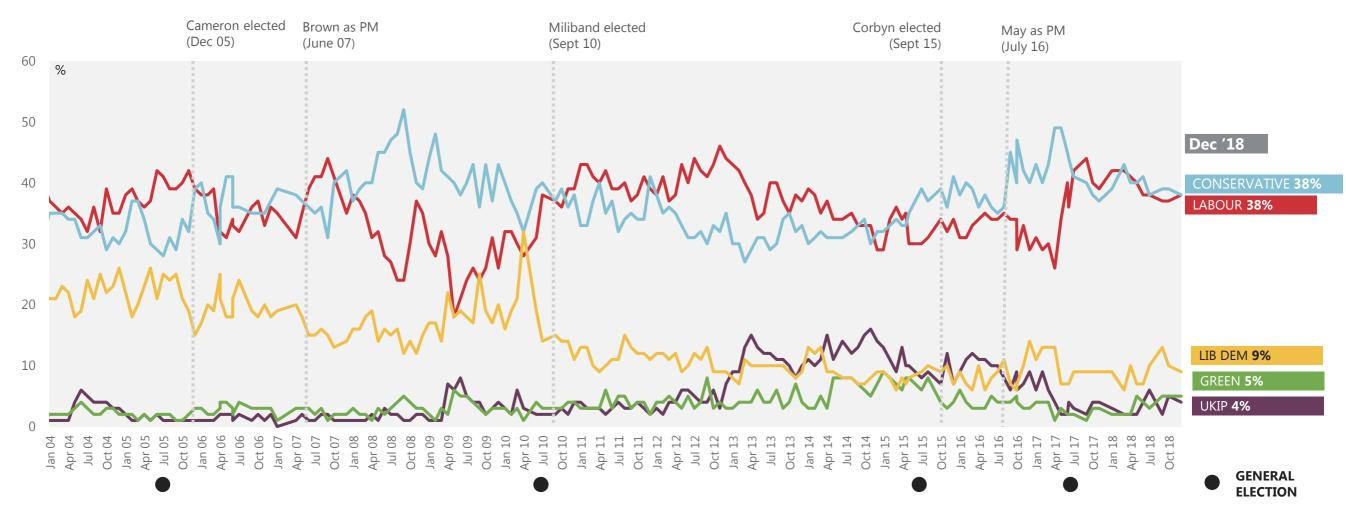
Source: Ipsos MORI Political Monitor



Ipsos MORI

Headline voting intention: January '04 – December '18

HOW WOULD YOU VOTE IF THERE WERE A GENERAL ELECTION TOMORROW?



Base: c. 800 British adults; Prior to July 2015 the turnout filter is "All certain to vote"; From July 2015 turnout filter is "all 9/10 certain to vote and always/usually/it depends vote in General Elections

Source: Ipsos MORI Political Monitor




Ipsos MORI

December 2018

SATISFACTION

WITH GOVERNMENT

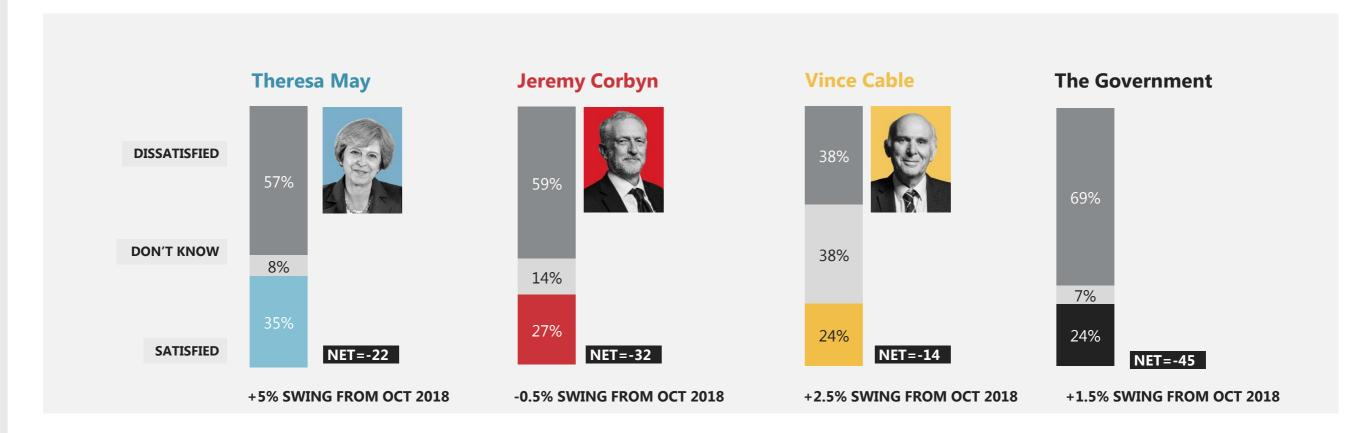
AND PARTY
LEADERS





Satisfaction with leaders and the Government: December 2018

ARE YOU SATISFIED OR DISSATISFIED WITH THE WAY.... IS RUNNING THE COUNTRY / DOING HIS/HER JOB AS PRIME MINISTER /LEADER OF THE LABOUR PARTY/LEADER OF THE LIBERAL DEMOCRATS?



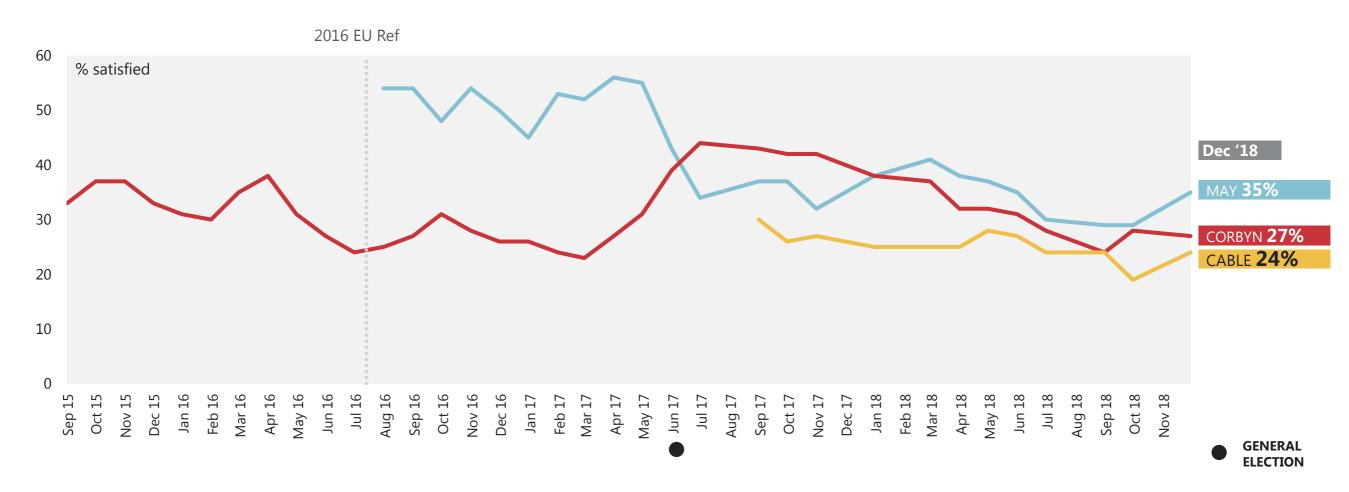
Base: 1049 British adults 18+ 30 November - 5 December 2018. Swing is calculated as the average of change in % "satisfied" and % "dissatisfied"



Ipsos MORI

Satisfaction with Party leaders September 2015 – December 2018

HOW SATISFIED OR DISSATISFIED ARE YOU WITH THE WAY ... IS DOING HIS/HER JOB AS PRIME MINISTER /LEADER OF THE LABOUR/LIB DEM PARTY?

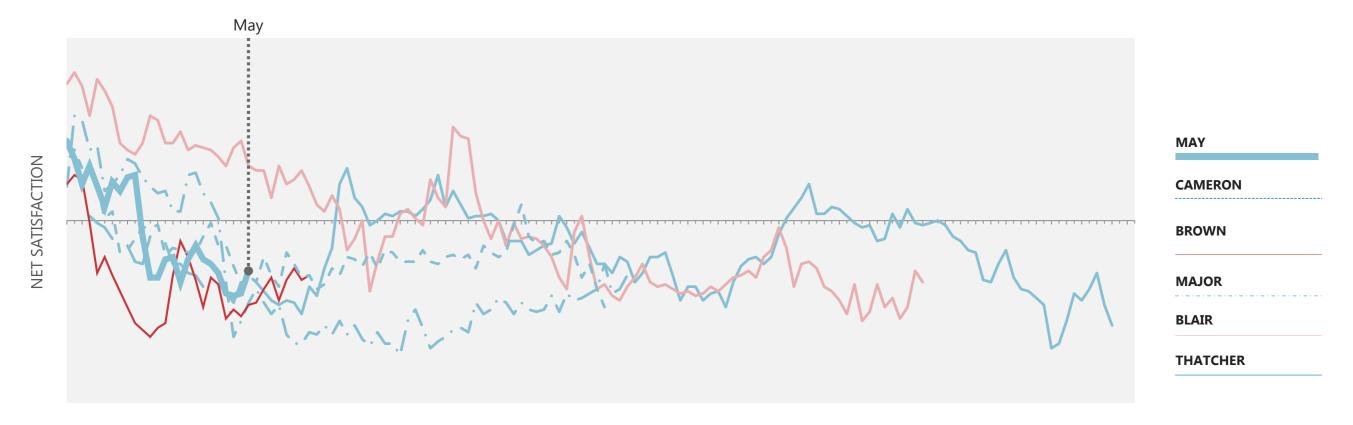


Base: c.1,000 British adults each month.



Net satisfaction with Prime Ministers (1979-2018)

HOW SATISFIED OR DISSATISFIED ARE YOU WITH THE WAY ... IS DOING HIS/HER JOB AS PRIME MINISTER?



NUMBER OF MONTHS AFTER BECOMING PRIME MINISTER

Note: Data collected prior to February 2008 was collected via face-to-face methodology; data collected from February 2008 was via telephone

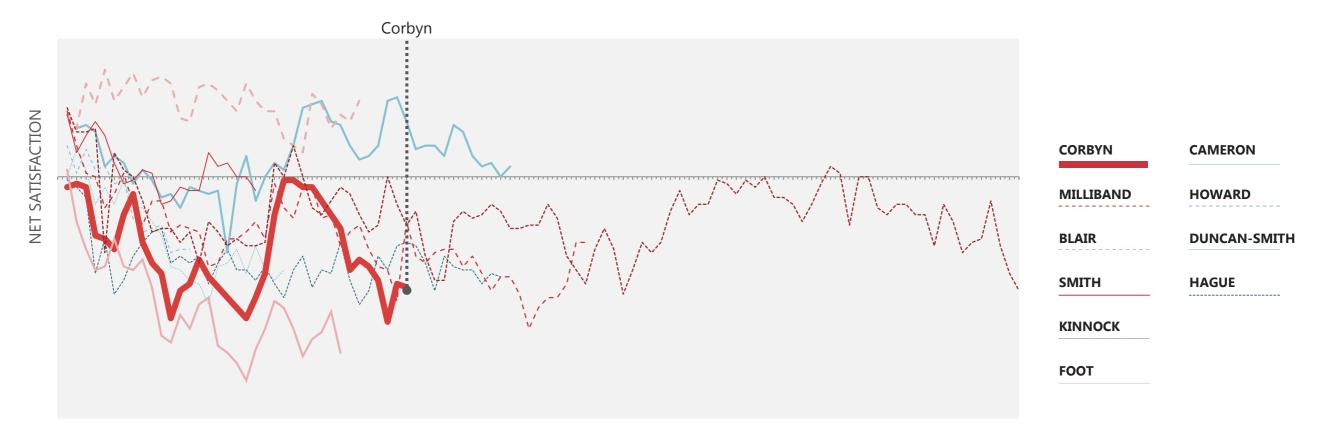
Base: c.1,000 British adults each month



Ipsos MORI

Net satisfaction with Opposition Leaders (1980 – 2018)

HOW SATISFIED OR DISSATISFIED ARE YOU WITH THE WAY ... IS DOING HIS JOB AS LEADER OF THE ... PARTY?



NUMBER OF MONTHS AFTER BECOMING OPPOSITION LEADER

Note: Data collected prior to February 2008 was collected via face-to-face methodology; data collected from February 2008 was via telephone

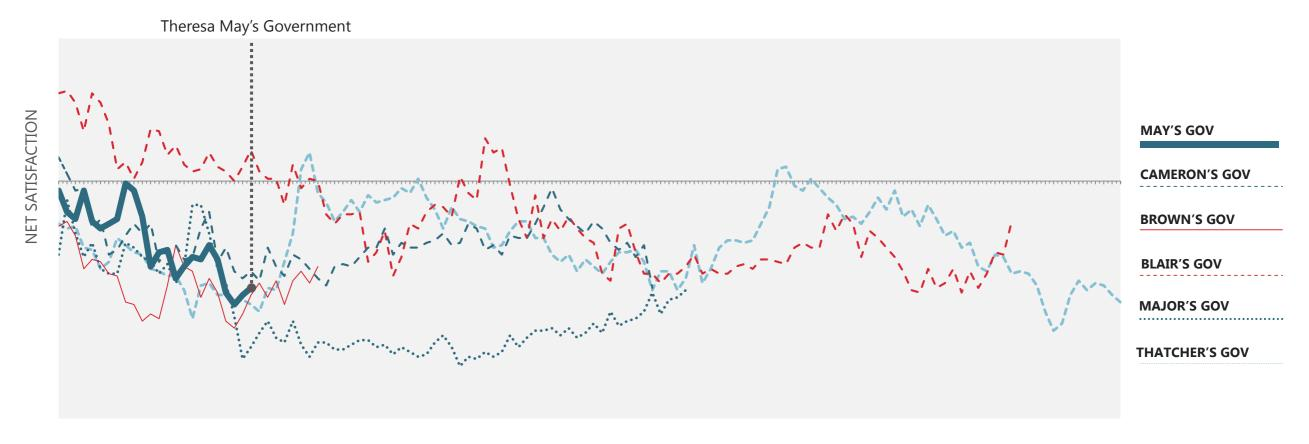
Base: c.1,000 British adults each month

Source: Ipsos MORI Political Monitor



Net satisfaction with the Government (1979 – 2018)

HOW SATISFIED OR DISSATISFIED ARE YOU WITH THE WAY THE GOVERNMENT IS RUNNING THE COUNTRY?



NUMBER OF MONTHS AFTER ASSUMING GOVERNMENT

Note: Data collected prior to February 2008 was collected via face-to-face methodology; data collected from February 2008 was via telephone

Base: c.1,000 British adults each month



Ipsos MORI

Ipsos MORI Political Monitor | Public

Theresa May Satisfaction

ARE YOU SATISFIED OR DISSATISFIED WITH THE WAY THERESA MAY IS DOING HER JOB AS PRIME MINISTER?

December 2018

57% Dissatisfied

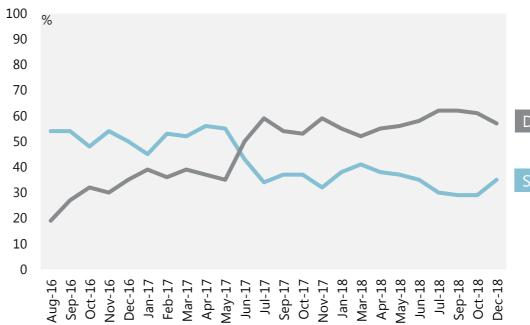
8% Don't know

35% Satisfied

NET = -22



August 2016 – December 2018



DISSATISFIED **57%**

SATISFIED 35%

Base: 1049 British adults 18+ 30 October – 5 December 2018



Ipsos MORI

Ipsos MORI Political Monitor | Public

Theresa May | Satisfaction amongst Conservative supporters

ARE YOU SATISFIED OR DISSATISFIED WITH THE WAY THERESA MAY IS DOING HER JOB AS PRIME MINISTER?

December 2018

31% Dissatisfied

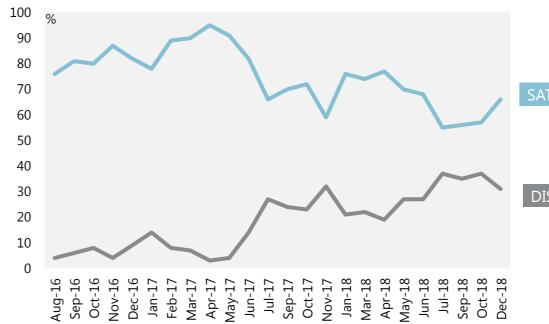
3% Don't know

66% Satisfied

NET = +35



August 2016 - December 2018



SATISFIED 66%

DISSATISFIED 31%

Base: 382 Conservative supporters 18+ 30 November – 5 December 2018



Ipsos MORI

Jeremy Corbyn | Satisfaction

ARE YOU SATISFIED OR DISSATISFIED WITH THE WAY JEREMY CORBYN IS DOING HIS JOB AS LEADER OF THE LABOUR PARTY?

September 2015 – December 2018 December 2018 100 90 **59%** Dissatisfied 80 70 60 DISSATISFIED **59%** 50 40 30 SATISFIED 27% 14% Don't know 20 10 May-16 Jul-16 Sep-16 Nov-16 Jan-17 May-17 Jul-17 Oct-17 Jan-18 27% Satisfied NET = -32

Base: 1049 British adults 18+ 30 October – 5 December 2018

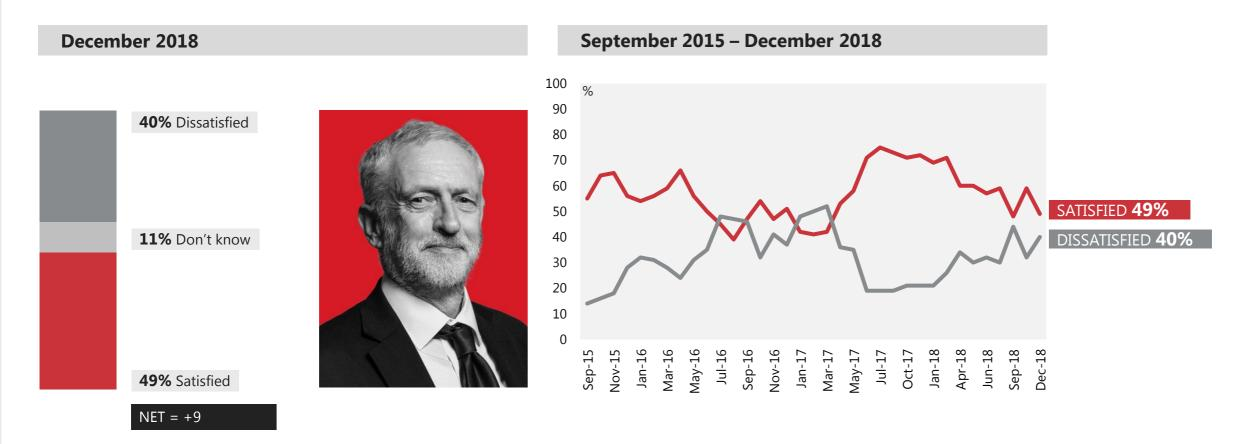


Ipsos MORI

Ipsos MORI Political Monitor | Public

Jeremy Corbyn | Satisfaction amongst Labour supporters

ARE YOU SATISFIED OR DISSATISFIED WITH THE WAY JEREMY CORBYN IS DOING HIS JOB AS LEADER OF THE LABOUR PARTY?



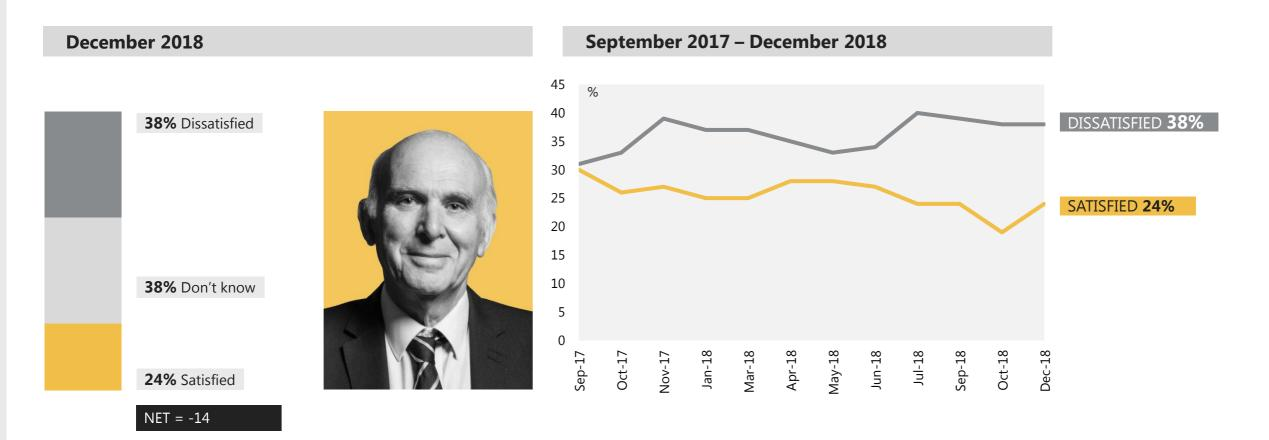
Base: 320 Labour supporters 18+ 30 October – 5 December 2018




Ipsos MORI

Vince Cable | Satisfaction

ARE YOU SATISFIED OR DISSATISFIED WITH THE WAY VINCE CABLE IS DOING HIS JOB AS LEADER OF THE LIBERAL DEMOCRATS?



Base: 1049 British adults 18+ 30 October – 5 December 2018



December 2018

ECONOMIC OPTIMISM











17



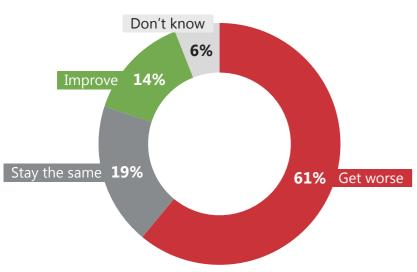




Economic Optimism Index

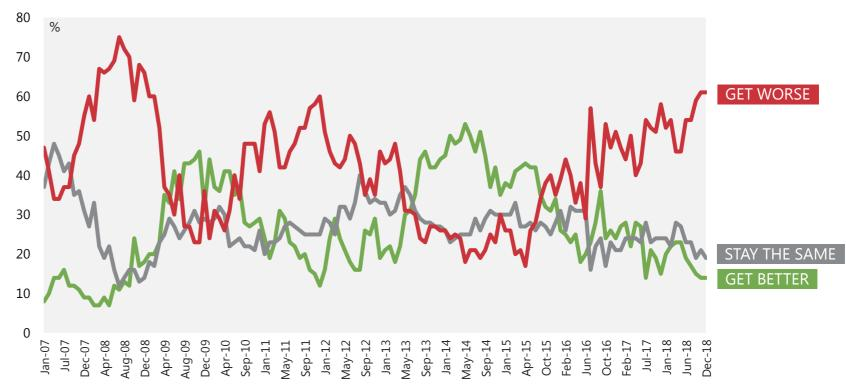
DO YOU THINK THAT THE GENERAL ECONOMIC CONDITION OF THE COUNTRY WILL IMPROVE, STAY THE SAME OR GET WORSE OVER THE NEXT 12 MONTHS?







January 2007 - December 2018



Source: Ipsos MORI Political Monitor

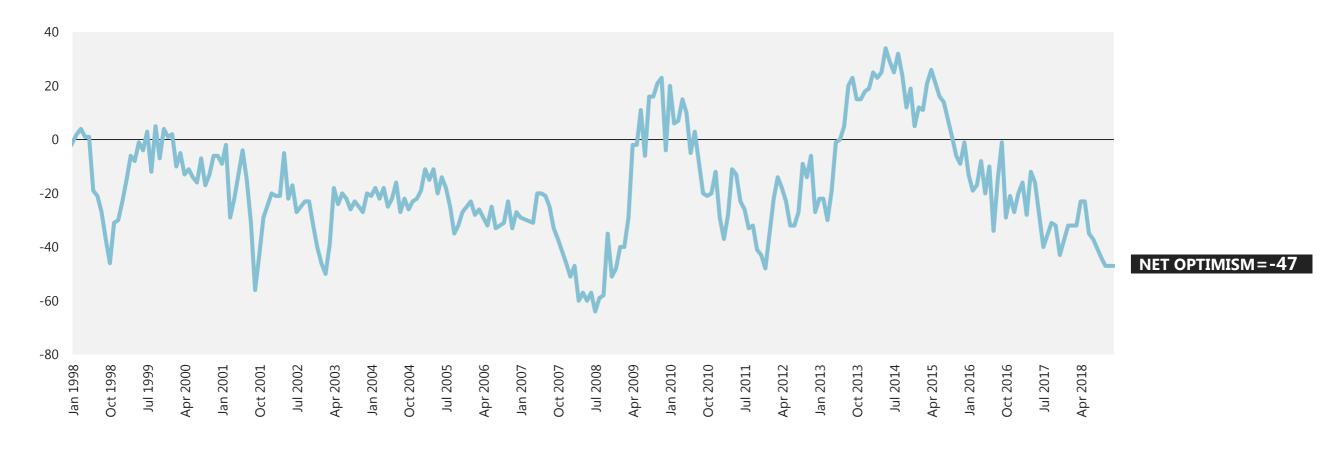
Base: 1049 British adults 18+ 30 October – 5 December 2018



Ipsos MORI

Economic Optimism Index – 1998-2018

DO YOU THINK THAT THE GENERAL ECONOMIC CONDITION OF THE COUNTRY WILL IMPROVE, STAY THE SAME OR GET WORSE OVER THE NEXT 12 MONTHS?



Base: c.1,000 British adults each month



December 2018

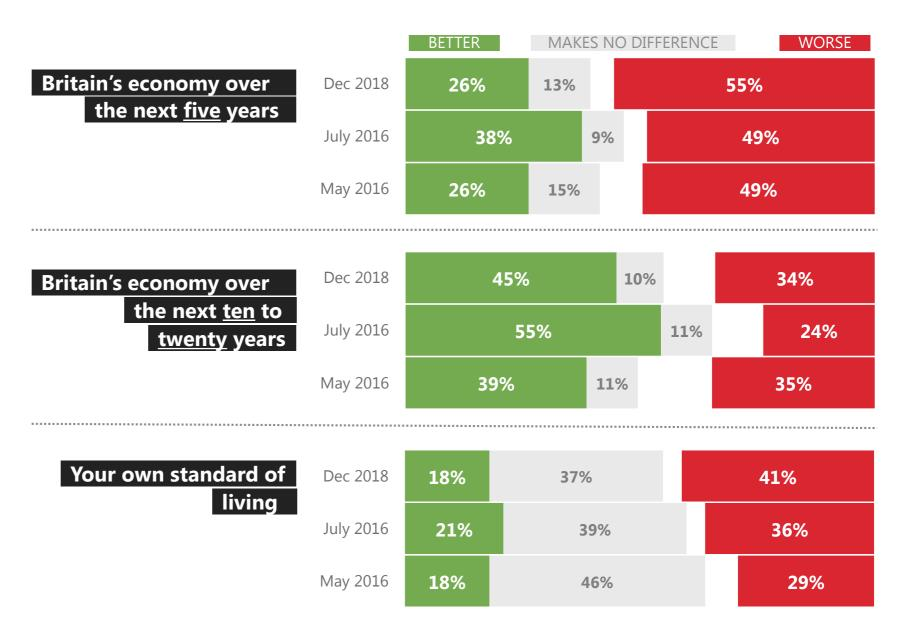
BREXIT





People are more pessimistic about the short term impact of Brexit on the economy since the referendum

NOW THAT BRITAIN HAS VOTED
TO LEAVE THE EUROPEAN UNION,
TO WHAT EXTENT DO YOU THINK
IT WILL BE BETTER OR WORSE FOR
XXX, OR WILL IT MAKE NO
DIFFERENCE?



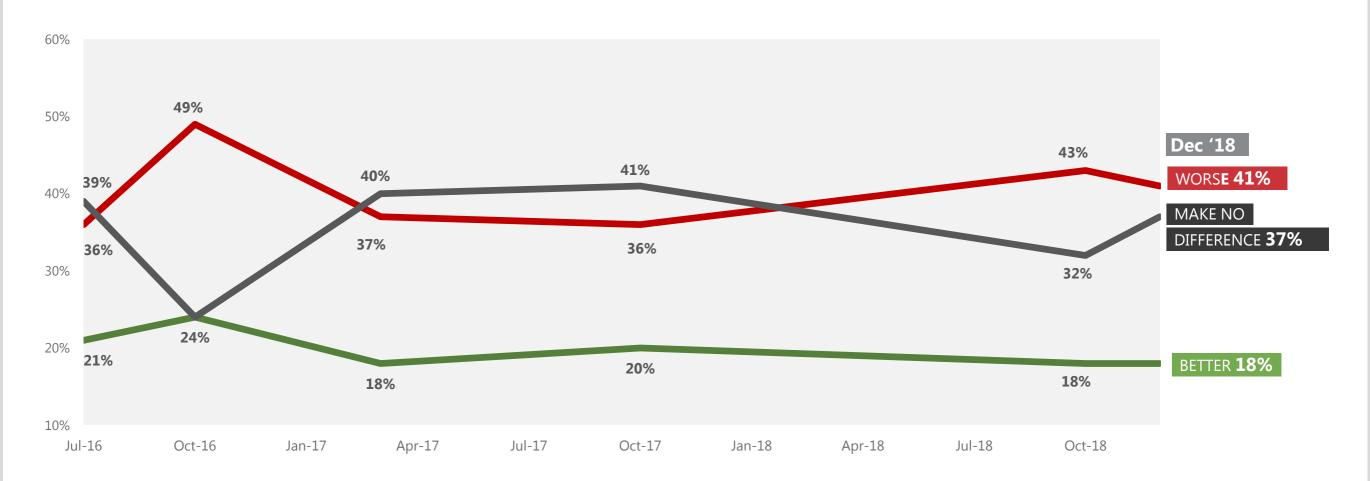
Source: Ipsos MORI Political Monitor

Base: c. 1,000 British adults 18+ each month



Impact of Brexit Own standards of living

NOW THAT BRITAIN HAS VOTED TO LEAVE THE EUROPEAN UNION, TO WHAT EXTENT DO YOU THINK IT WILL BE BETTER OR WORSE FOR YOUR OWN STANDARD OF LIVING, OR WILL IT MAKE NO DIFFERENCE?



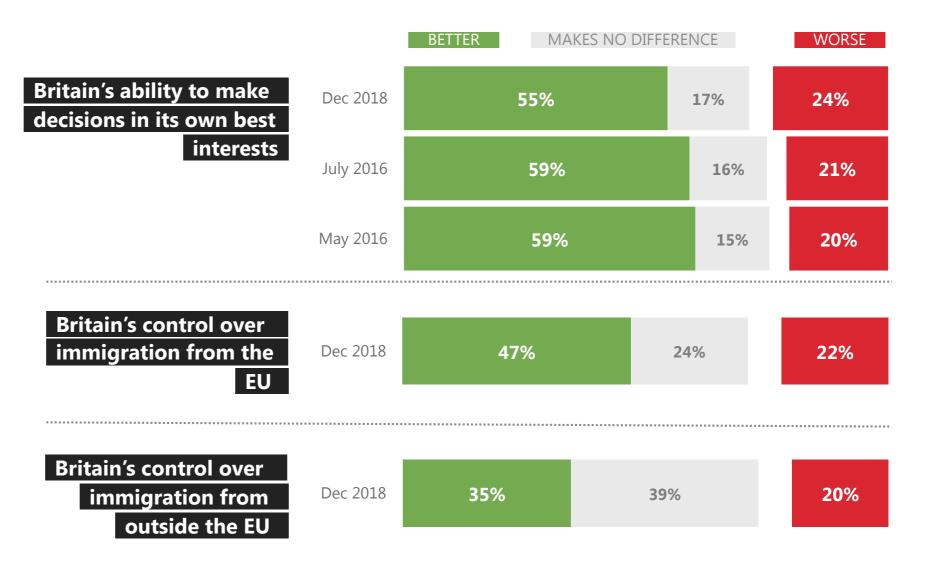
Source: Ipsos MORI Political Monitor

Base: c. 1,000 British adults 18+



However, the public still think Brexit will be better for sovereignty and immigration control

NOW THAT BRITAIN HAS VOTED
TO LEAVE THE EUROPEAN UNION,
TO WHAT EXTENT DO YOU THINK
IT WILL BE BETTER OR WORSE FOR
XXX, OR WILL IT MAKE NO
DIFFERENCE?



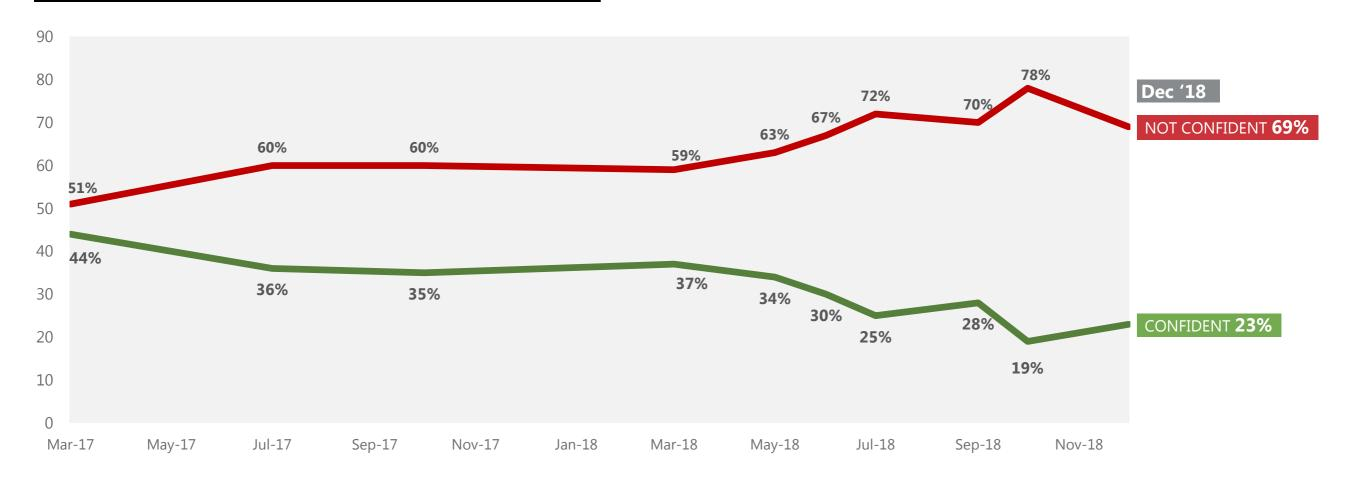
Source: Ipsos MORI Political Monitor

Base: c. 1.000 British adults 18+ each month



Confidence in May to get a good Brexit deal for Britain

PLEASE TELL ME HOW CONFIDENT, IF AT ALL, YOU ARE THAT THERESA MAY HAS GOT/WILL GET A GOOD DEAL FOR BRITAIN IN NEGOTIATIONS WITH OTHER EUROPEAN UNION LEADERS?



Base: c. 1,000 British adults 18+ each month

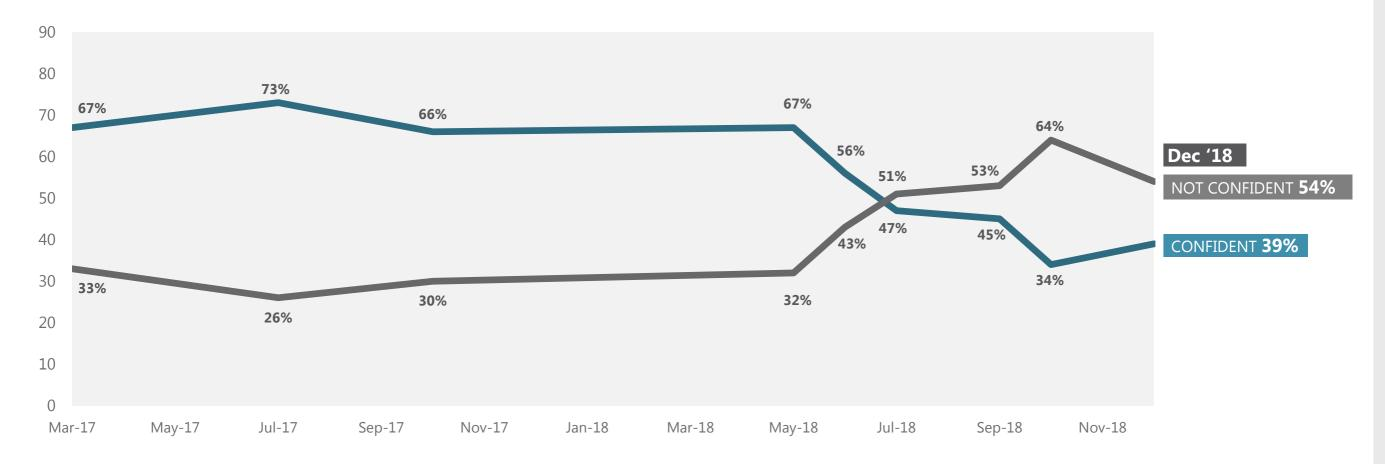
^{*} In December 2018 the question was posed as 'has got a good deal',, prior to that it was asked as 'will get a good deal'



Ipsos MORI

Confidence in May to get a good deal for Britain | Among Conservative supporters

PLEASE TELL ME HOW CONFIDENT, IF AT ALL, YOU ARE THAT THERESA MAY HAS GOT/WILL GET A GOOD DEAL FOR BRITAIN IN NEGOTIATIONS WITH OTHER EUROPEAN UNION LEADERS?



Base: c. 350 Conservative party supporters each month

* In December 2018 the question was posed as 'has got a good deal',, prior to that it was asked as 'will get a good deal'

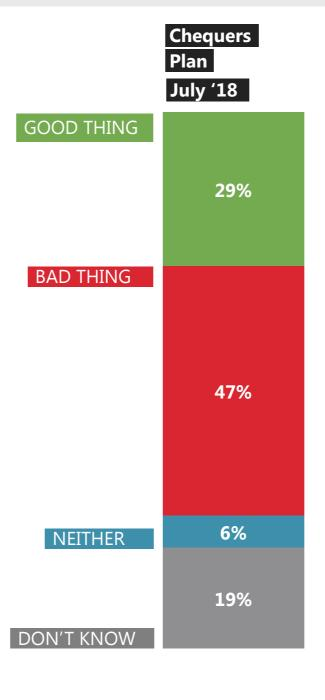


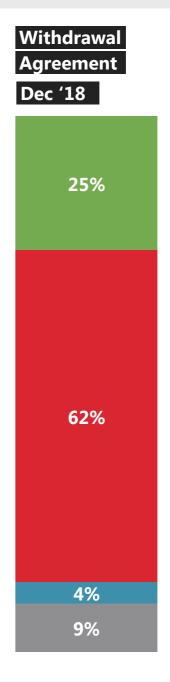
Ipsos MORI



AS YOU MAY KNOW, THE GOVERNMENT AND THE EUROPEAN UNION HAVE REACHED AN AGREEMENT ON THE TERMS OF BRITAIN'S WITHDRAWAL FROM THE EUROPEAN UNION. FROM WHAT YOU KNOW OR HAVE HEARD, DO YOU THINK IT WOULD BE A GOOD THING OR BAD THING FOR THE UK AS A WHOLE TO WITHDRAW FROM THE EU ON THESE TERMS?

CHEQUERS: AND FROM WHAT YOU KNOW OR HAVE HEARD,
DO YOU THINK THERESA MAY'S PLAN FOR BRITAIN'S
FUTURE RELATIONSHIP WITH THE EUROPEAN UNION (ALSO
KNOWN AS THE CHEQUERS PLAN) WOULD BE A GOOD
THING OR BAD THING FOR THE UK AS A WHOLE?





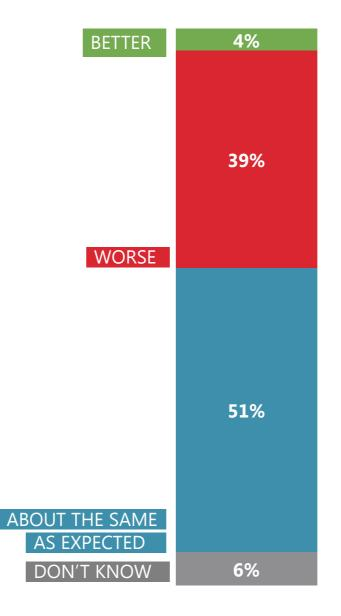


Base: 1049 British adults 18+ 30 October - 5 December 2018



Public opinion on the Withdrawal Agreement

AND REGARDLESS OF HOW YOU
VOTED IN THE EU REFERENDUM, DO
YOU BELIEVE THE WITHDRAWAL
AGREEMENT REACHED BETWEEN THE
GOVERNMENT AND THE EUROPEAN
UNION IS BETTER OR WORSE, OR
ABOUT THE SAME AS YOU EXPECTED
AT THE TIME OF THE REFERENDUM?



Withdrawal
Agreement
Dec '18

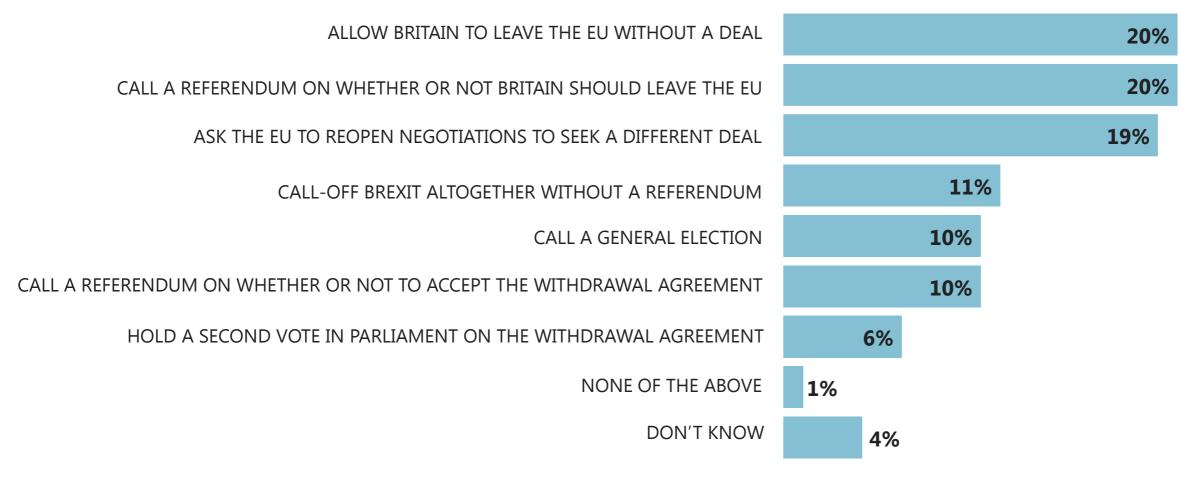
Base: 1049 British adults 18+ 30 October – 5 December 2018



Ipsos MORI

Withdrawal Agreement – what should happen next?

PARLIAMENT IS EXPECTED TO VOTE ON THE WITHDRAWAL AGREEMENT ON DECEMBER 11TH. IF PARLIAMENT DOES NOT VOTE IN FAVOUR OF THE WITHDRAWAL AGREEMENT, WHICH OF THE FOLLOWING, IF ANY, DO YOU THINK THE GOVERNMENT SHOULD DO NEXT?

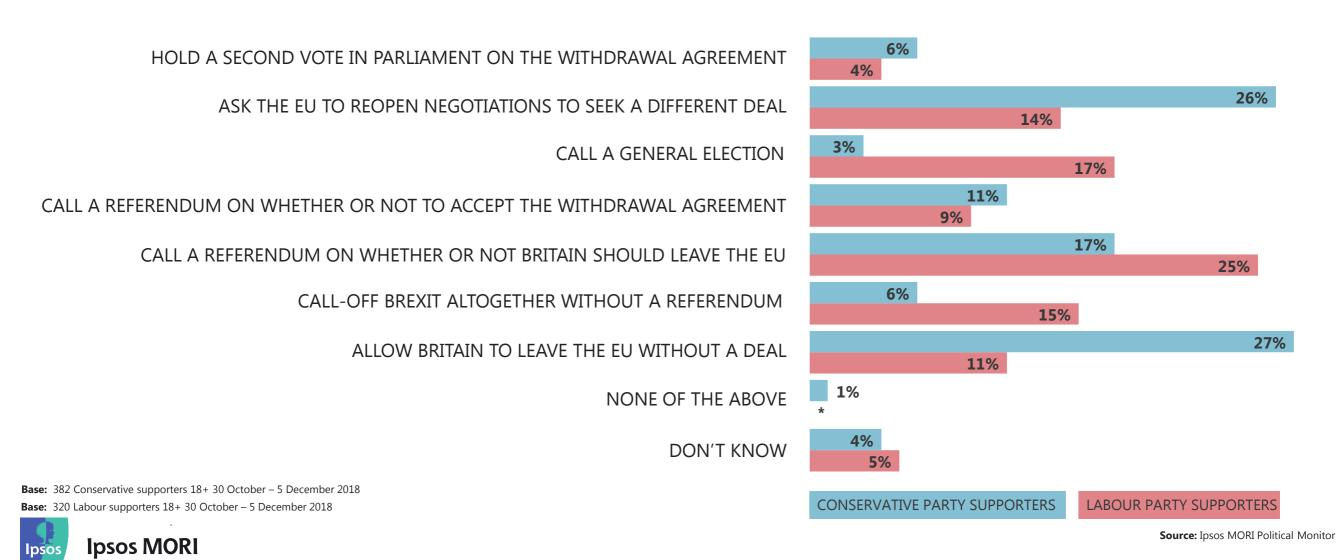


Base: 1049 British adults 18+ 30 October - 5 December 2018



Withdrawal Agreement – what should happen next?

PARLIAMENT IS EXPECTED TO VOTE ON THE WITHDRAWAL AGREEMENT ON DECEMBER 11TH. IF PARLIAMENT DOES NOT VOTE IN FAVOUR OF THE WITHDRAWAL AGREEMENT, WHICH OF THE FOLLOWING, IF ANY, DO YOU THINK THE GOVERNMENT SHOULD DO NEXT?



If the Withdrawal Agreement is not passed, what should

AND IF PARLIAMENT DOES NOT VOTE IN FAVOUR OF THE WITHDRAWAL AGREEMENT, DO YOU THINK THAT THERESA MAY SHOULD RESIGN AS PRIME MINISTER OR SHOULD SHE CONTINUE BEING THE PRIME MINISTER?

Theresa May do?

RESIGN AS PRIME MINISTER

43%



CONTINUE AS PRIME MINISTER

50%

SHOULD STEP DOWN EVEN IF PARLIAMENT

VOTES IN FAVOUR OF THE WITHDRAWAL

AGREEMENT 1%

DON'T KNOW

7%

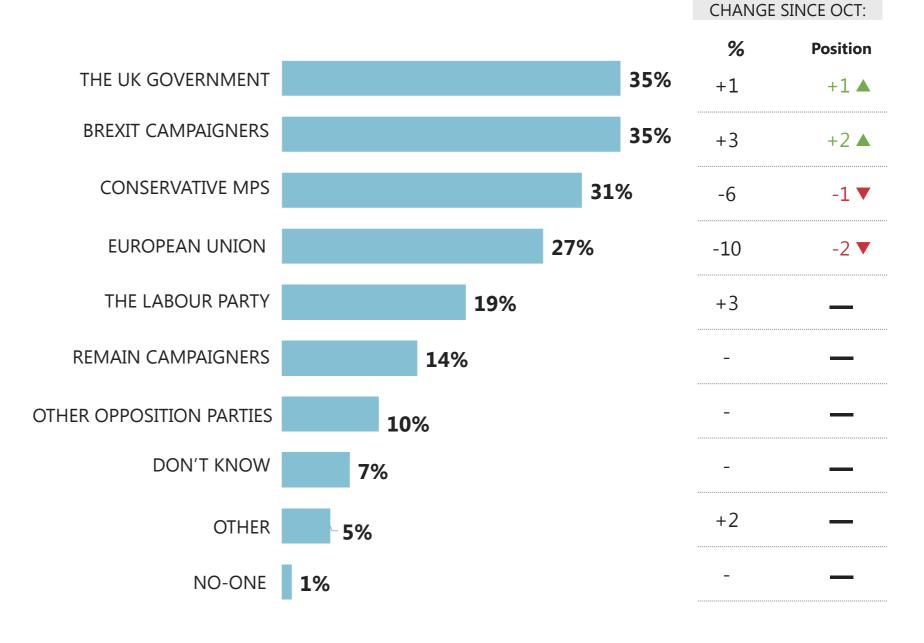
Base: 1049 British adults 18+ 30 October – 5 December 2018



Ipsos MORI

Attributing blame in the case of a no deal Brexit

AND IF BRITAIN AND OTHER
EUROPEAN UNION LEADERS FAIL
TO REACH AN AGREEMENT ON
THE NEW TERMS OF BRITAIN'S
FUTURE RELATIONSHIP WITH THE
EU BY THE TIME BRITAIN LEAVES,
WHICH TWO OR THREE OF THE
FOLLOWING, IF ANY, DO YOU
THINK WILL BE THE MOST TO
BLAME?



Base: 1049 British adults 18+ 30 October - 5 December 2018



Source: Ipsos MORI Political Monitor

Brexit television debates

Level of interest

AS YOU MAY KNOW THERE ARE PLANS TO HOLD A TELEVISED

DEBATE ON SUNDAY DECEMBER 9TH

BETWEEN THERESA MAY AND

JEREMY CORBYN ON THEIR VIEWS

OF BRITAIN'S RELATIONSHIP WITH

EUROPE AFTER BRITAIN LEAVES THE

EU. HOW INTERESTED, IF AT ALL,

are you in watching this

DEBATE?

VERY INTERESTED

33%

FAIRLY INTERESTED

25%

NOT VERY INTERESTED

14%

NOT AT ALL INTERESTED

28%

DON'T KNOW **0%**





Base: 1049 British adults 18+ 30 October - 5 December 2018



Ipsos MORI

Brexit television

debates

Importance in changing minds

HOW IMPORTANT, IF AT ALL, DO YOU THINK THE DEBATE WILL BE IN HELPING YOU MAKE UP YOUR MIND ABOUT BRITAIN'S FUTURE RELATIONSHIP WITH THE EU?

VERY IMPORTANT

15%

FAIRLY IMPORTANT

20%

NOT VERY IMPORTANT

20%

NOT AT ALL IMPORTANT

43%





DON'T KNOW **2%**

Base: 1049 British adults 18+ 30 October - 5 December 2018



Ipsos MORI

Brexit television

debates

Who will win?

AND WHO DO YOU THINK WILL
BE THE MOST CONVINCING IN
THE DEBATE, THERESA MAY OR
JEREMY CORBYN?

THERESA MAY 40% JEREMY CORBYN 36% 14% NEITHER 9% DON'T KNOW





Base: 1049 British adults 18+ 30 October – 5 December 2018



Ipsos MORI

