

October 2019

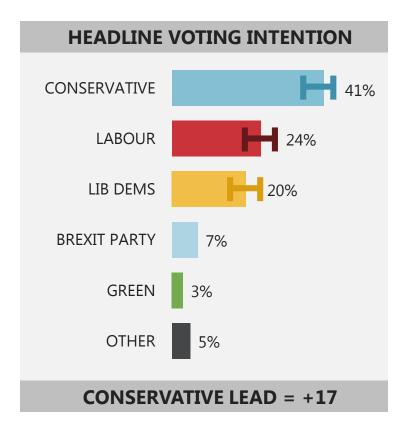
VOTING INTENTIONS

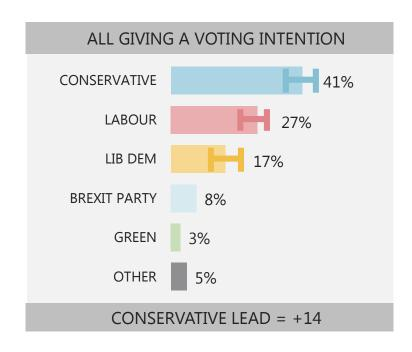




Voting Intention: October 2019

HOW WOULD YOU VOTE IF THERE WERE A GENERAL ELECTION TOMORROW?







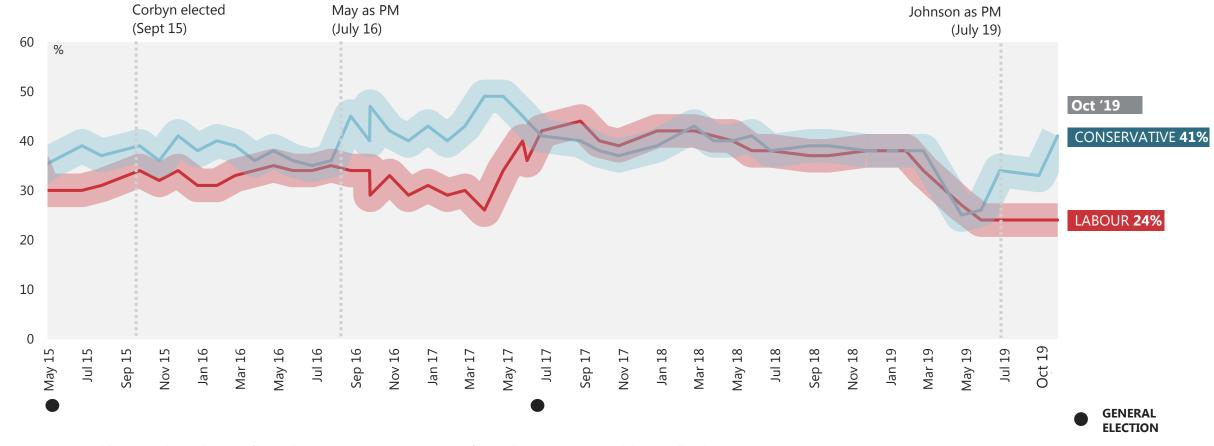
Base: 1,001 British adults 18+, 25-28 October 2019; Headline Voting Intention: all 9/10 certain to vote and always/usually/it depends vote in General Elections = 791 Margin of error is displayed at +/- 4% All polls are subject to a wide range of potential sources of error. On the basis of the historical record of the polls at recent general elections, there is a 9 in 10 chance that the true value of a party's support lies within 4 points of the estimates provided by this poll, and a 2 in 3 chance that they lie within 2 points. This is especially important to keep in mind when calculating party lead figures.

Ipsos MORI

Source: Ipsos MORI Political Monitor

Headline voting intention: Since 2015 General Election

HOW WOULD YOU VOTE IF THERE WERE A GENERAL ELECTION TOMORROW?



Base: c. 800 British adults; Prior to July 2015 the turnout filter is "All certain to vote"; From July 2015 turnout filter is "all 9/10 certain to vote and always/usually/it depends vote in General Elections. Note small change in methodology in approach to prompting Brexit Party in July 2019

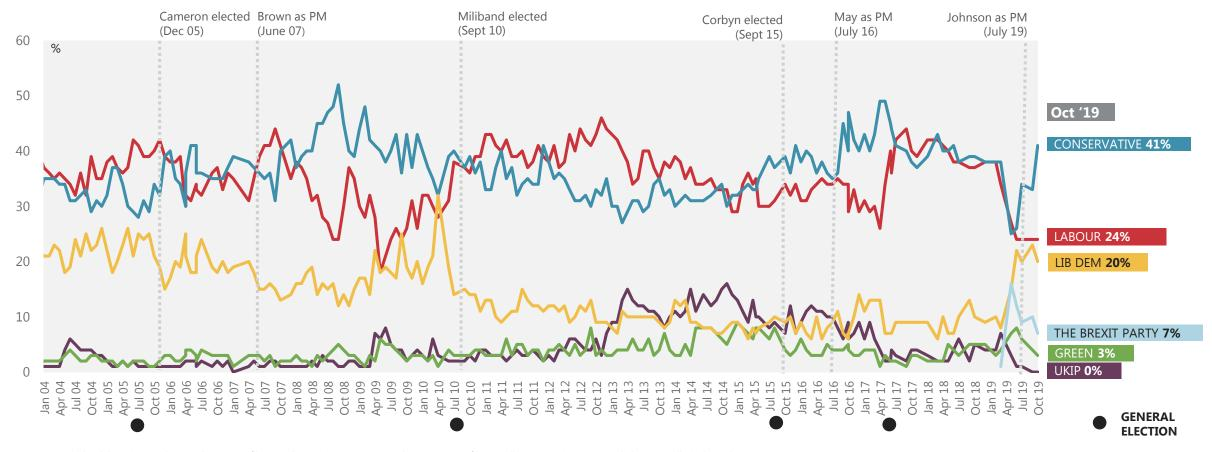
sos Ipsos MORI

Source: Ipsos MORI Political Monitor



Headline voting intention: January '04 – October '19

HOW WOULD YOU VOTE IF THERE WERE A GENERAL ELECTION TOMORROW?



Base: c. 800 British adults; Prior to July 2015 the turnout filter is "All certain to vote"; From July 2015 turnout filter is "all 9/10 certain to vote and always/usually/it depends vote in General Elections. Note small change in methodology in approach to prompting Brexit Party in July 2019

Source: Ipsos MORI Political Monitor



Ipsos MORI



SATISFACTION
WITH GOVERNMENT

AND PARTY
LEADERS

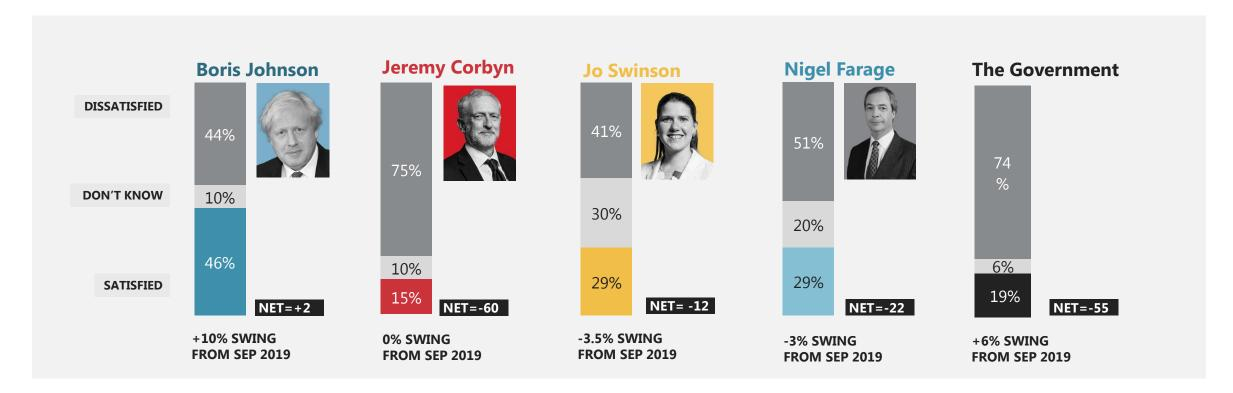




Satisfaction with leaders and the Government: October 2019

ARE YOU SATISFIED OR DISSATISFIED WITH THE WAY.... IS RUNNING THE COUNTRY / DOING HIS/HER JOB

AS PRIME MINISTER /LEADER OF THE LABOUR PARTY/LEADER OF THE LIBERAL DEMOCRATS/ LEADER OF THE BREXIT PARTY?



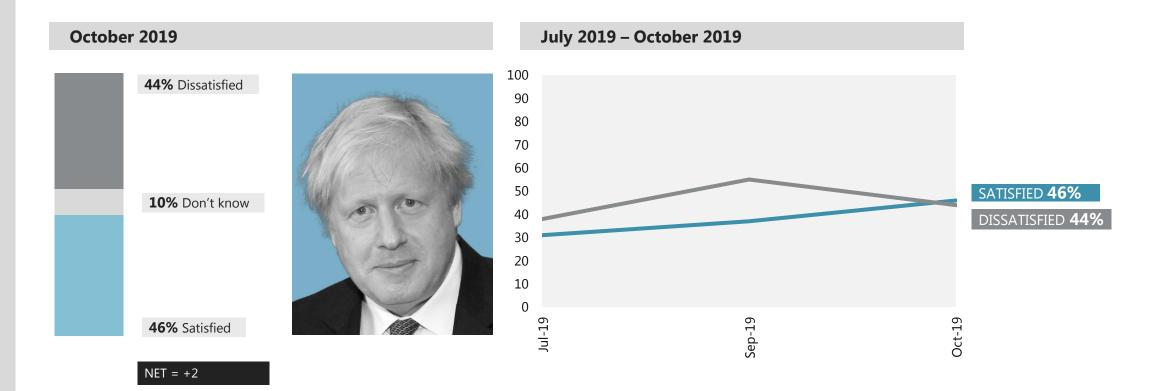
Base: 1,001 British adults 18+25-28 October 2019. Swing is calculated as the average of change in % "satisfied" and % "dissatisfied"



Ipsos MORI

Boris Johnson Satisfaction

ARE YOU SATISFIED OR DISSATISFIED WITH THE WAY BORIS JOHNSON IS DOING HIS JOB AS PRIME MINISTER?



Base: 1,001 British adults 18+, 25-28 October 2019

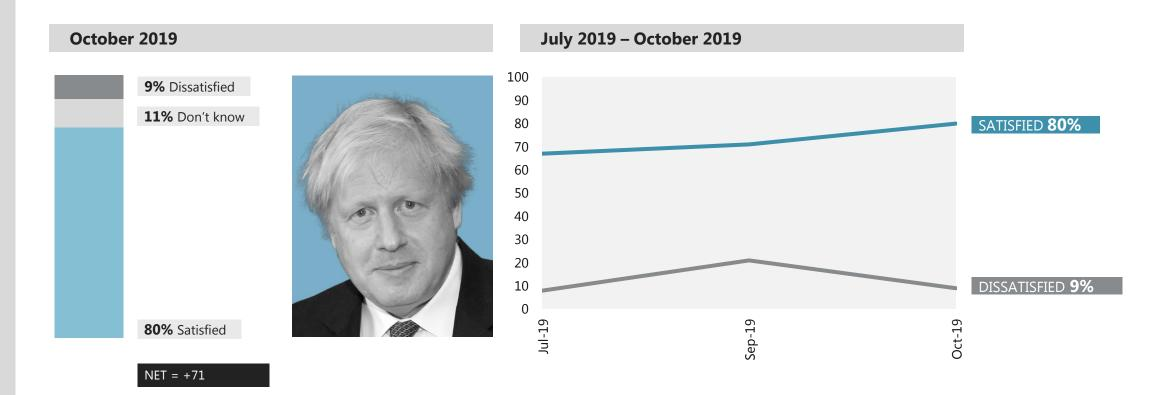


Ipsos MORI

Source: Ipsos MORI Political Monitor

Boris Johnson Satisfaction among Conservative supporters

ARE YOU SATISFIED OR DISSATISFIED WITH THE WAY BORIS JOHNSON IS DOING HIS JOB AS PRIME MINISTER?



Base: 369 Conservative party supporters 18+, 25-28 October 2019

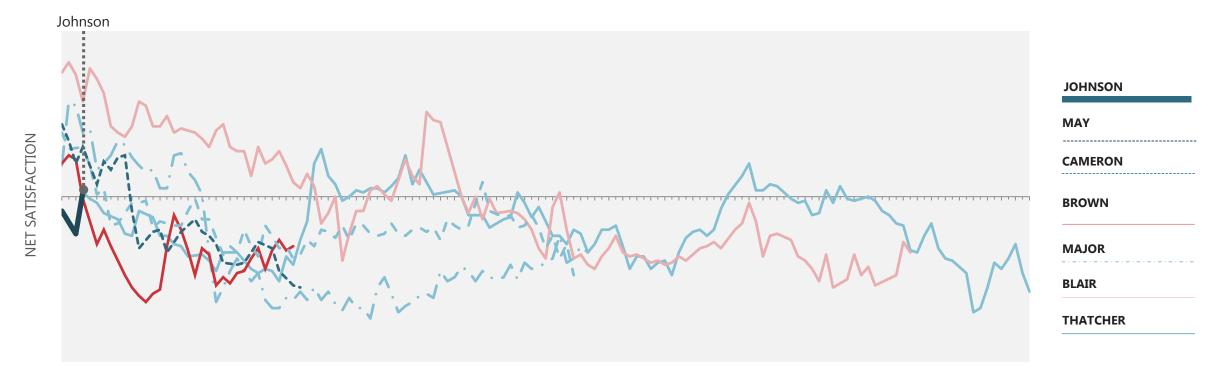


Ipsos MORI

Source: Ipsos MORI Political Monitor

Net satisfaction with Prime Ministers (1979-2019)

HOW SATISFIED OR DISSATISFIED ARE YOU WITH THE WAY ... IS DOING HIS/HER JOB AS PRIME MINISTER?



NUMBER OF MONTHS AFTER BECOMING PRIME MINISTER

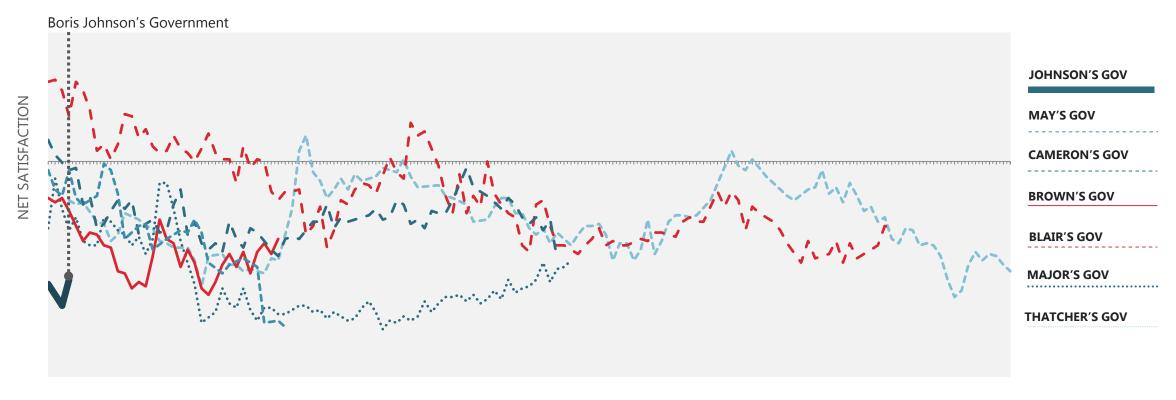
Note: Data collected prior to February 2008 was collected via face-to-face methodology; data collected from February 2008 was via telephone

Base: c.1,000 British adults each month



Net satisfaction with the Government (1979 – 2019)

HOW SATISFIED OR DISSATISFIED ARE YOU WITH THE WAY THE GOVERNMENT IS RUNNING THE COUNTRY?



NUMBER OF MONTHS AFTER ASSUMING GOVERNMENT

Note: Data collected prior to February 2008 was collected via face-to-face methodology; data collected from February 2008 was via telephone

Base: c.1,000 British adults each month



Jeremy Corbyn Satisfaction

ARE YOU SATISFIED OR DISSATISFIED WITH THE WAY JEREMY CORBYN IS DOING HIS JOB AS LEADER OF THE LABOUR PARTY?

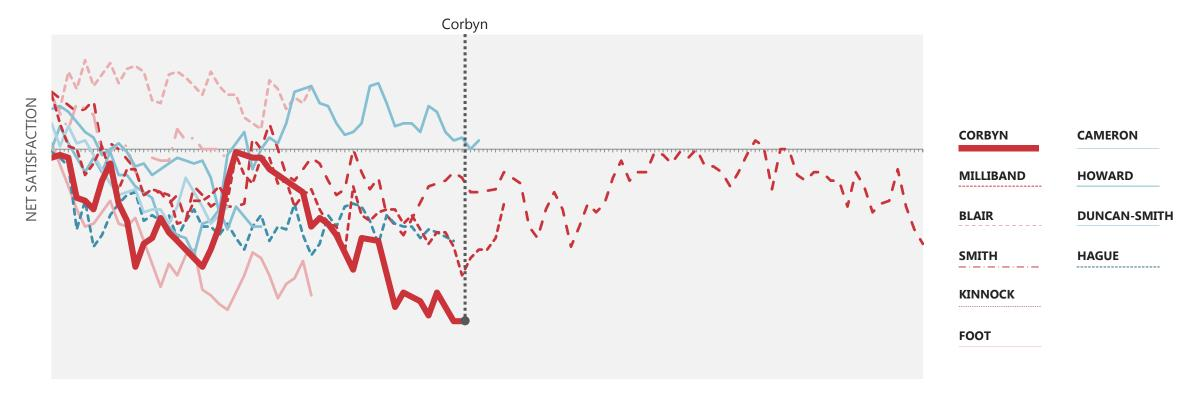
October 2019 **September 2015 – October 2019** 100 90 **75%** Dissatisfied 80 DISSATISFIED **75%** 70 60 50 40 30 20 SATISFIED **15%** 10 10% Don't know Sep-18 Jun-16 Dec-17 Jun-18 Dec-16 Jun-17 Sep-17 Mar-18 Dec-18 **15%** Satisfied NET = -60

Base: 1,001 British adults 18+ 25-28 October 2019



Net satisfaction with Opposition Leaders (1980 – 2019)

HOW SATISFIED OR DISSATISFIED ARE YOU WITH THE WAY ... IS DOING HIS JOB AS LEADER OF THE ... PARTY?



NUMBER OF MONTHS AFTER BECOMING OPPOSITION LEADER

Note: Data collected prior to February 2008 was collected via face-to-face methodology; data collected from February 2008 was via telephone

Base: c.1,000 British adults each month



Satisfaction with Leader of the Opposition

HOW SATISFIED OR DISSATISFIED ARE YOU WITH THE WAY ... IS DOING HIS JOB AS LEADER OF THE ... PARTY?

Worst score each received during their time as Leader of the Opposition

SATISFIED % DISSATISFIED % SATISFIED Blair (Sep 96) +7 35% 42% Smith (May 93) -8 41% 33% **Thatcher** (Mar 77) 51% 36% -15 **Cameron** (Sep 07) 45% 23% -22 **Howard** (Jun 05) 49% 23% -26 Kinnock (Dec 88) 61% 27% -34 **Duncan-Smith** (Feb 03) 53% 16% -37 Hague (Jan 00) 56% 19% -37 Miliband (Nov 14) 65% 21% -44 69% 13% Foot (Aug 82) -56 Corbyn (Oct 19) 75% 15% -60



Note: Data was collected within a month of each Prime Minister taking office, apart from Margaret Thatcher who became PM in May 1979 but the first Ipsos MORI political monitor did not run until August 1979. Data collected prior to February 2008 was collected via face-to-face methodology; data collected from February 2008 was via telephone

Source: Ipsos MORI Political Monitor

Base: c.1,000 British adults each month

Jeremy Corbyn | Satisfaction amongst Labour supporters

ARE YOU SATISFIED OR DISSATISFIED WITH THE WAY JEREMY CORBYN IS DOING HIS JOB AS LEADER OF THE LABOUR PARTY?

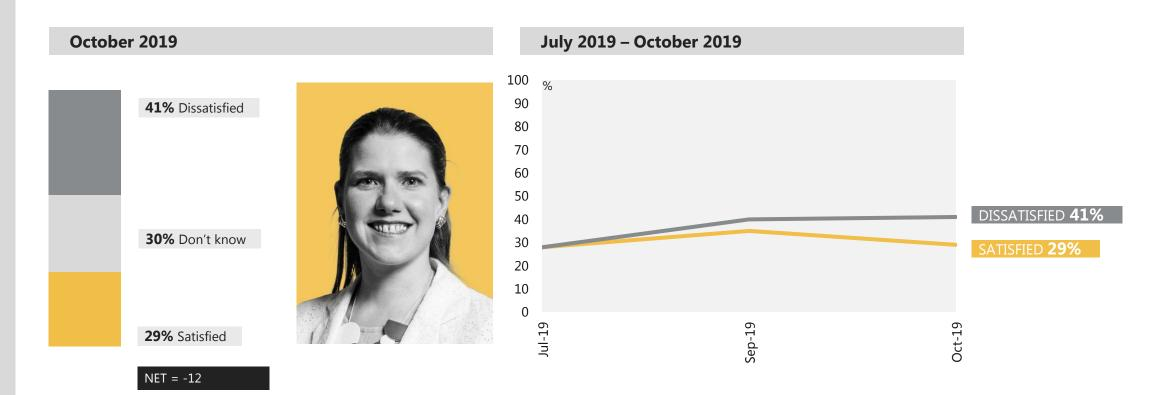
October 2019 **September 2015 – October 2019** 100 90 **49%** Dissatisfied 80 70 60 50 40 **5%** Don't know 30 20 10 Dec-16 Jun-17 Jun-18 46% Satisfied NET = -3

Base: 195 Labour supporters 18+ 25-28 October 2019



Jo Swinson Satisfaction

ARE YOU SATISFIED OR DISSATISFIED WITH THE WAY JO SWINSON IS DOING HER JOB AS LEADER OF THE LIBERAL DEMOCRATS?



Base: 1,001 British adults 18+, 25-28 October 2019



October 2019

ECONOMIC OPTIMISM











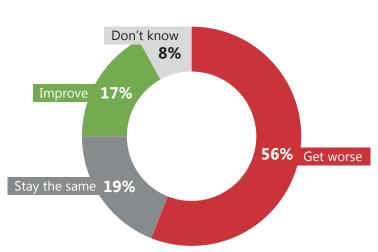




Economic Optimism Index

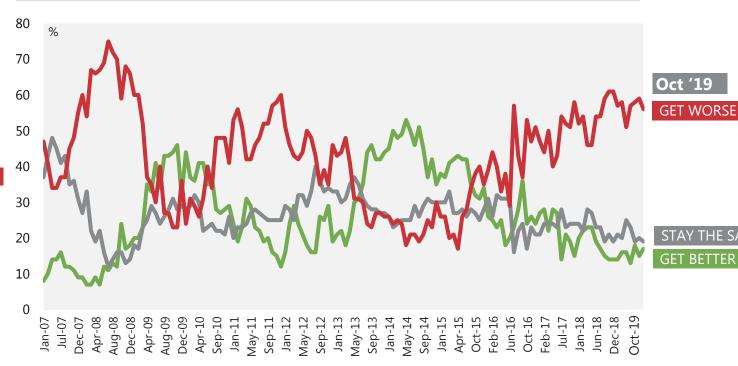
DO YOU THINK THAT THE GENERAL ECONOMIC CONDITION OF THE COUNTRY WILL IMPROVE, STAY THE SAME OR GET WORSE OVER THE NEXT 12 MONTHS?







January 2007 – October 2019



Base: 1,001 British adults 18+, 25-28 October 2019



Source: Ipsos MORI Political Monitor

Economic Optimism Index – 1998-2019

DO YOU THINK THAT THE GENERAL ECONOMIC CONDITION OF THE COUNTRY WILL IMPROVE, STAY THE SAME OR GET WORSE OVER THE NEXT 12 MONTHS?



Base: c.1,000 British adults each month

Source: Ipsos MORI Political Monitor



October 2019

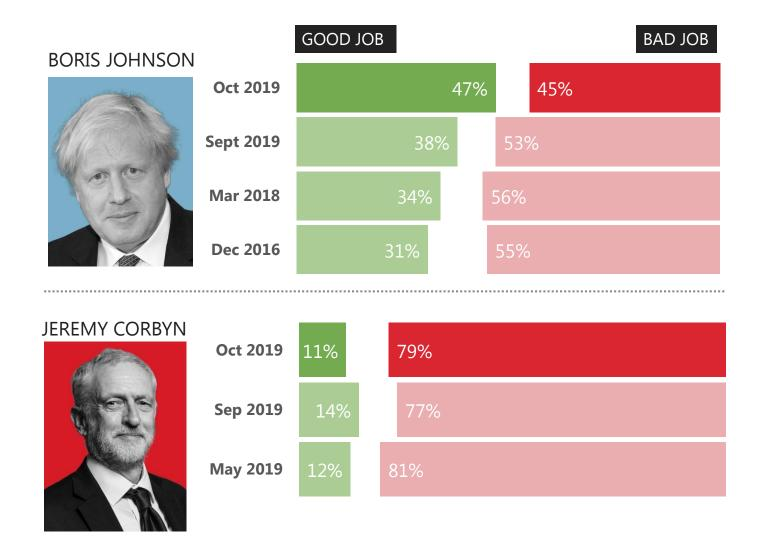
BREXIT





Handling Britain's exit from the European Union

DO YOU THINK EACH OF
THE FOLLOWING HAS DONE
A GOOD JOB OR A BAD JOB
AT HANDLING BRITAIN'S
EXIT FROM THE EUROPEAN
UNION?



Base: 1,001 British adults 18+, 25-28 October 2019



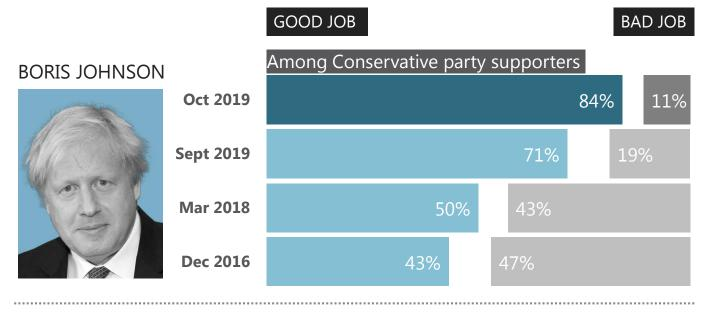
Ipsos MORI

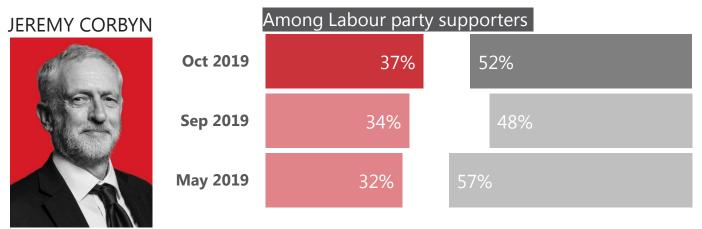
Source: Ipsos MORI Political Monitor

Handling Britain's exit from the European Union

Among own party supporters

DO YOU THINK EACH OF
THE FOLLOWING HAS DONE
A GOOD JOB OR A BAD JOB
AT HANDLING BRITAIN'S
EXIT FROM THE EUROPEAN
UNION?





Base: 1,001 British adults 18+, 25-28 October 2019

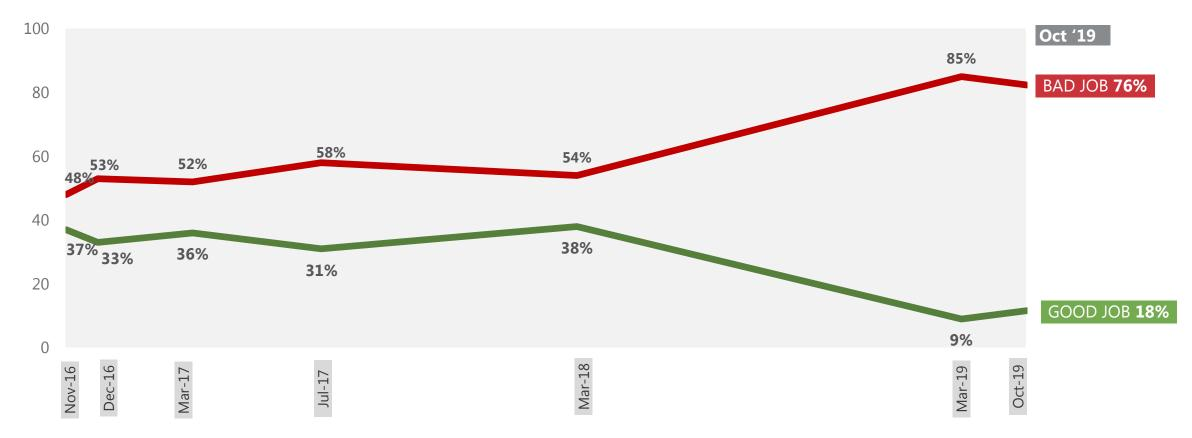


Ipsos MORI

Source: Ipsos MORI Political Monitor

Handling Britain's exit from the European Union The Government

DO YOU THINK EACH OF THE FOLLOWING HAS DONE A GOOD JOB OR A BAD JOB AT HANDLING BRITAIN'S EXIT FROM THE EUROPEAN UNION?



Base: c.1.000 British adults each month

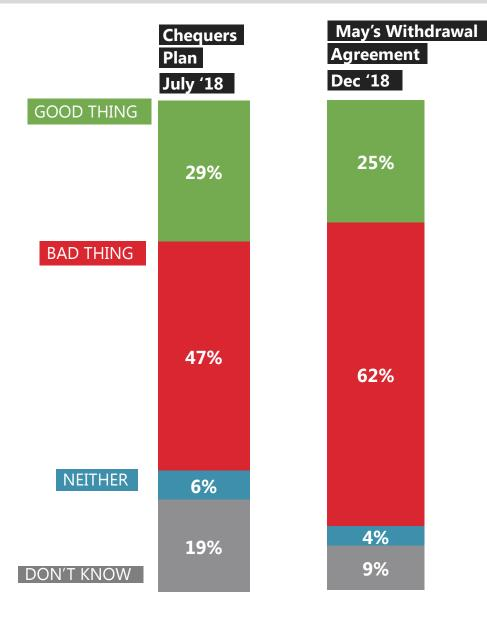


Source: Ipsos MORI Political Monitor



AS YOU MAY KNOW, THE GOVERNMENT AND THE EUROPEAN UNION HAVE REACHED AN AGREEMENT ON THE TERMS OF BRITAIN'S WITHDRAWAL FROM THE EUROPEAN UNION. FROM WHAT YOU KNOW OR HAVE HEARD, DO YOU THINK IT WOULD BE A GOOD THING OR BAD THING FOR THE UK AS A WHOLE TO WITHDRAW FROM THE EU ON THESE TERMS?

*Chequers: And from what you know or have heard, do you think Theresa May's plan for Britain's future relationship with the European Union (also known as The Chequers plan) would be a good thing or bad thing for the UK as a whole?



Source: Ipsos MORI Political Monitor

Johnson's Withdrawal

Agreement

38%

44%

4%

13%

Oct '19

Base: 1,001 British adults 18+, 25-28 October 2019

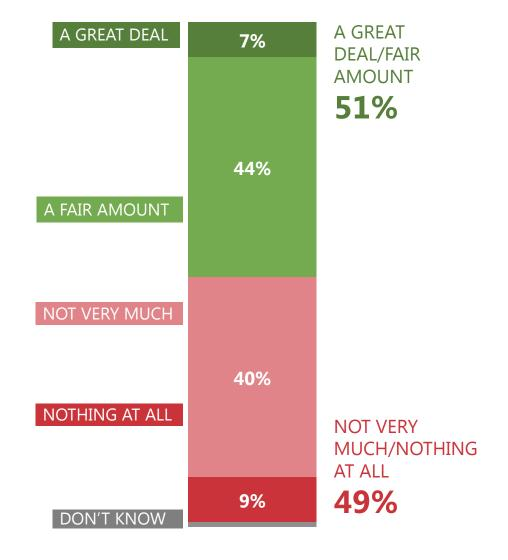


Ipsos MORI



Public knowledge of the Withdrawal Agreement

AND HOW MUCH, IF ANYTHING,
WOULD YOU SAY YOU KNOW
ABOUT THE PROPOSED
AGREEMENT ON THE TERMS OF
BRITAIN'S WITHDRAWAL FROM THE
EUROPEAN UNION?



Base: 1,001 British adults 18+ 25-28 October 2018



Ipsos MORI

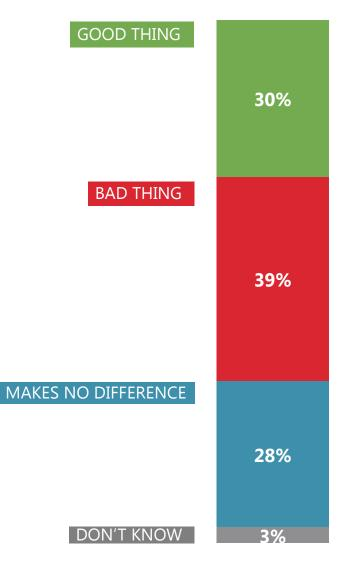
Source: Ipsos MORI Political Monitor



Impact of a Brexit extension beyond October 31st

AS YOU MAY KNOW, BRITAIN WAS

SCHEDULED TO LEAVE THE EUROPEAN UNION
ON OCTOBER 31ST. IF BRITAIN DOES NOT
LEAVE THE EU ON OCTOBER 31ST, DO YOU
THINK THAT WILL BE A GOOD THING OR A
BAD THING FOR THE COUNTRY, OR WILL IT
MAKE NO DIFFERENCE?



Base: 1,001 British adults 18+, 25-28 October 2019

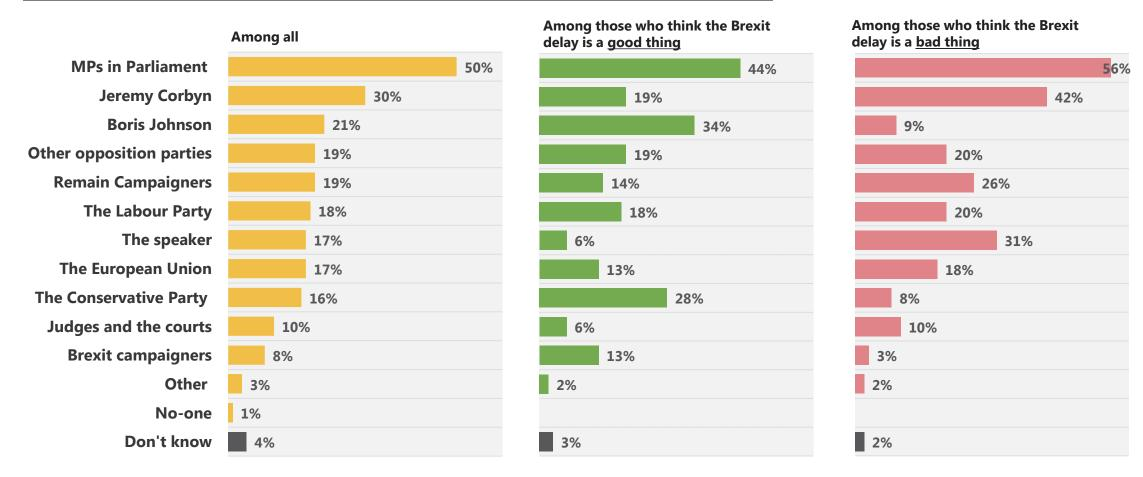


Ipsos MORI

Source: Ipsos MORI Political Monitor

Responsibility for delaying Britain leaving the European Union

AND IF BRITAIN DOES NOT LEAVE THE EUROPEAN UNION BY 31ST OF OCTOBER, WHICH TWO OR THREE OF THE FOLLOWING, IF ANY, DO YOU THINK WOULD BE MOST RESPONSIBLE FOR THIS DELAY?



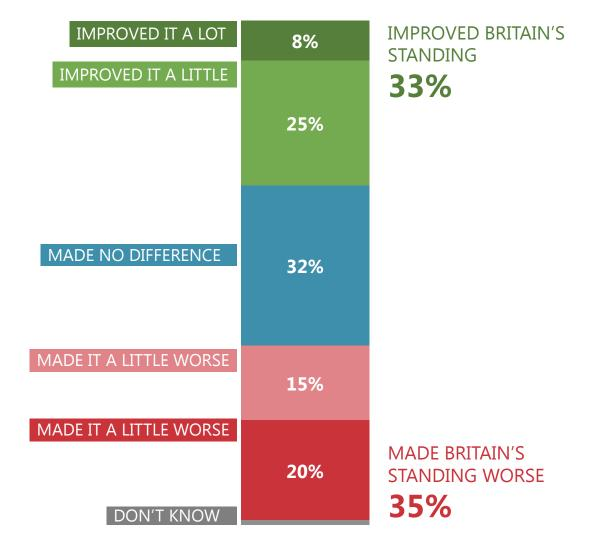
Base: 1,001 British adults 18+, 334 who think Brexit delay is a good thing, 389 who think Brexit delay is a bad thing, 25-28 October 2019



Source: Ipsos MORI Political Monitor

Boris Johnson's impact on Britain's standing in the world

SINCE BORIS JOHNSON BECAME PRIME MINISTER, WHAT EFFECT, IF ANY, DO YOU THINK HE HAS HAD ON BRITAIN'S STANDING IN THE WORLD? DO YOU THINK HE HAS:



Base: 1,001 British adults 18+ 25-28 October 2018



Source: Ipsos MORI Political Monitor



Future of the British economy compared to Europe

LOOKING AHEAD TO THE NEXT 12

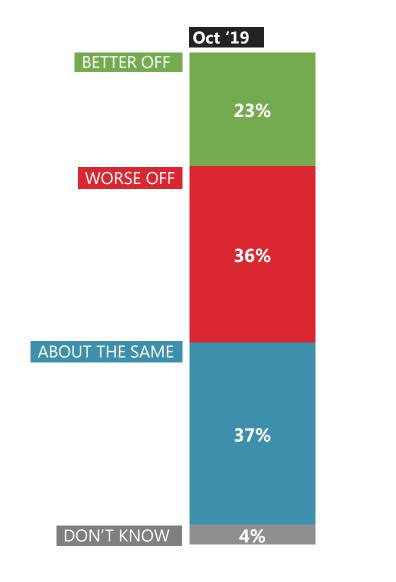
MONTHS, DO YOU THINK THE BRITISH

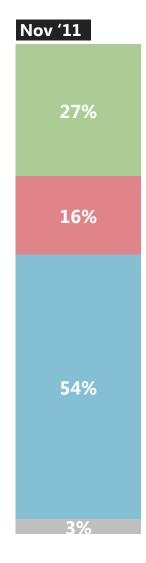
ECONOMY WILL BE BETTER OR

WORSE OFF THAN MOST OF THE

OTHER EUROPEAN COUNTRIES, OR

WILL IT BE ABOUT THE SAME?





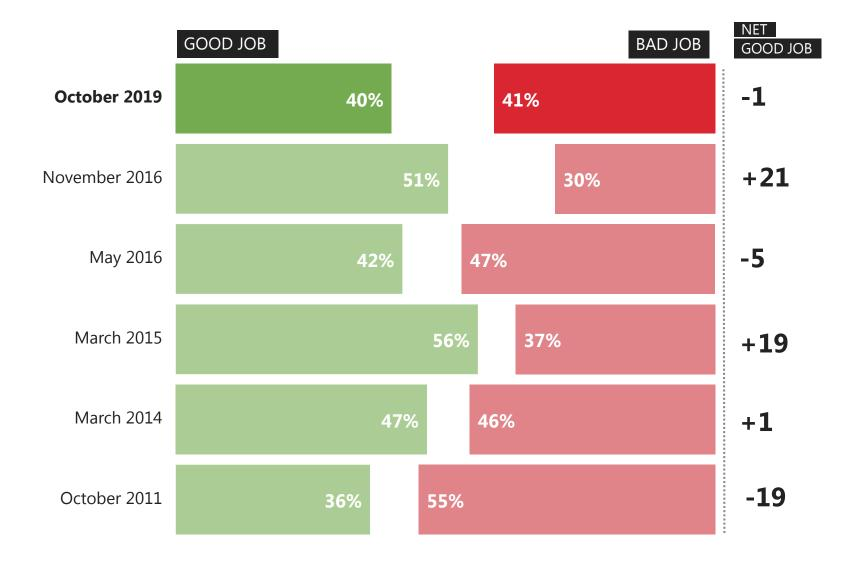
Base: 1,001 British adults 18+, 25-28 October 2019



Source: Ipsos MORI Political Monitor

Government's performance managing the economy

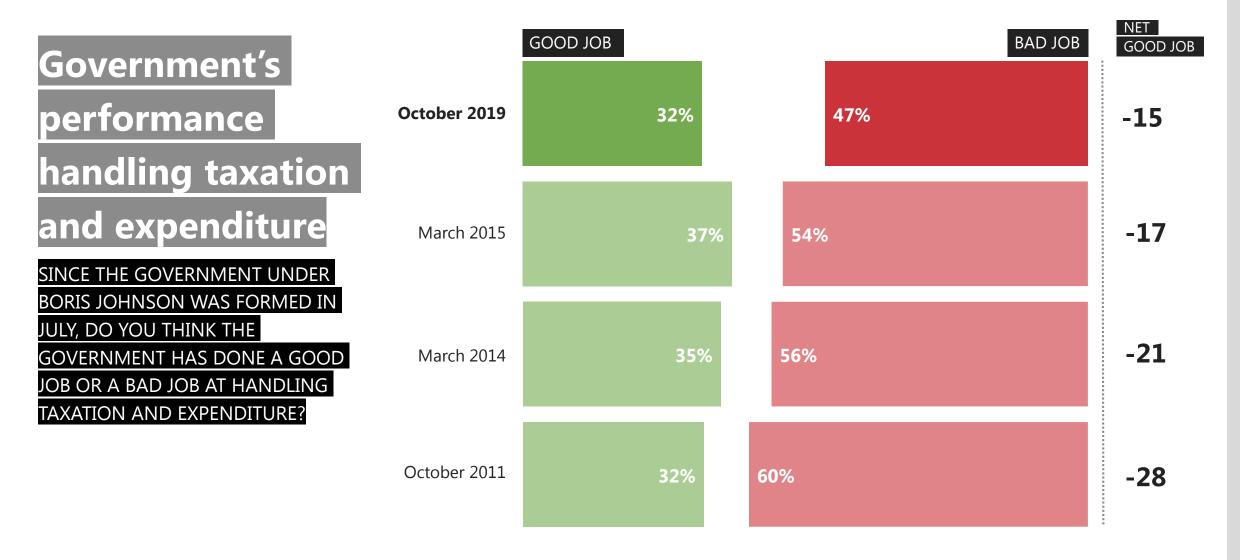
SINCE THE GOVERNMENT
UNDER BORIS JOHNSON WAS
FORMED IN JULY, DO YOU THINK
THE GOVERNMENT HAS DONE A
GOOD JOB OR A BAD JOB AT
MANAGING THE ECONOMY?



Base: 1,001 British adults 18+, 25-28 October 2019



Source: Ipsos MORI Political Monitor



Base: 1,001 British adults 18+, 25-28 October 2019

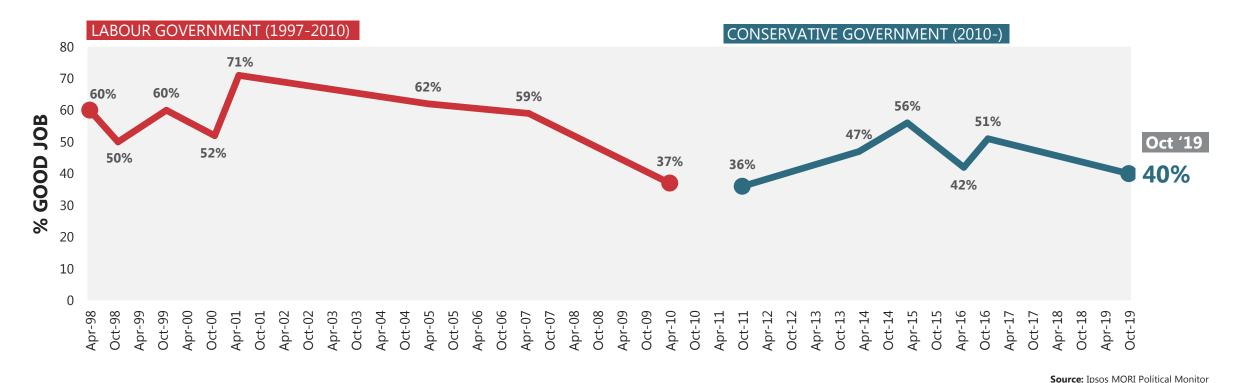


Source: Ipsos MORI Political Monitor

Government's performance managing the economy

April 1998 – October 2019

SINCE THE GOVERNMENT UNDER BORIS JOHNSON WAS FORMED IN JULY, DO YOU THINK THE GOVERNMENT HAS DONE A GOOD JOB OR A BAD JOB AT MANAGING THE ECONOMY?



Base: 1,001 British adults 18+, 25-28 October 2019

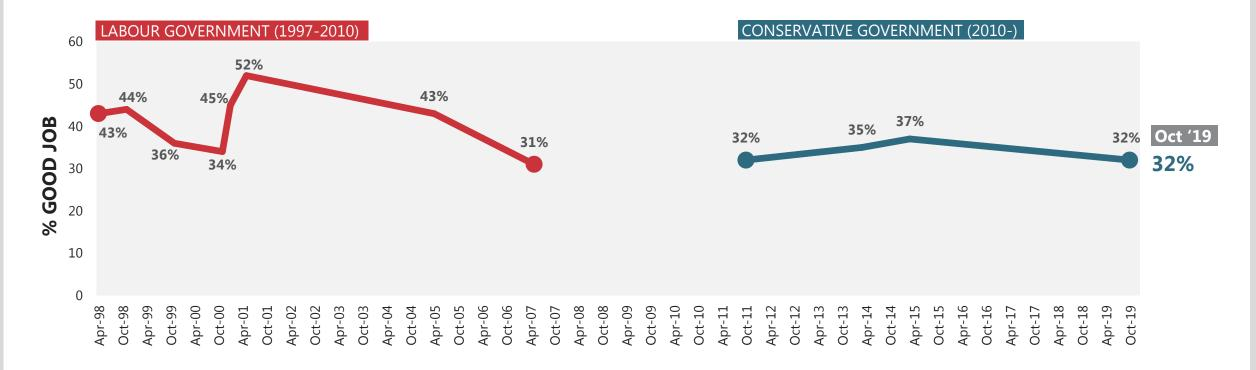


Ipsos MORI

Government's performance handling taxation and expenditure

April 1998 – October 2019

SINCE THE GOVERNMENT UNDER BORIS JOHNSON WAS FORMED IN JULY, DO YOU THINK THE GOVERNMENT HAS DONE A GOOD JOB OR A BAD JOB AT HANDLING TAXATION AND EXPENDITURE?



Base: 1,001 British adults 18+, 25-28 October 2019



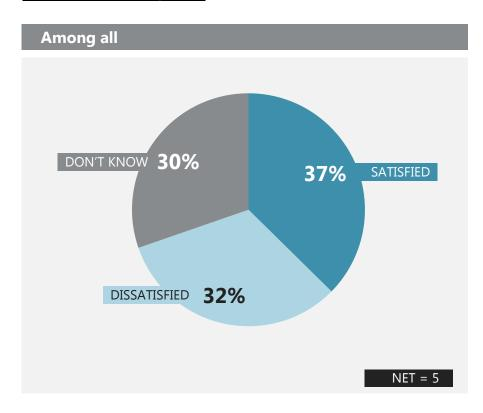
Ipsos MORI

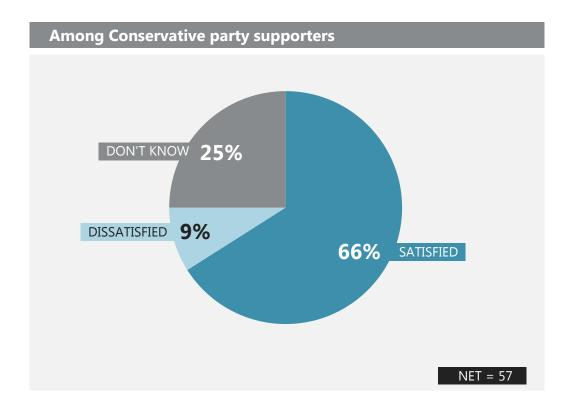
Ipsos MORI Political Monitor | Public

Source: Ipsos MORI Political Monitor

Sajid Javid Satisfaction

CAN YOU TELL ME WHETHER YOU ARE SATISFIED OR DISSATISFIED WITH THE WAY SAJID JAVID IS DOING HIS JOB AS CHANCELLOR OF THE EXCHEQUER?





Base: 1,001 British adults 18+, 25-28 October 2019

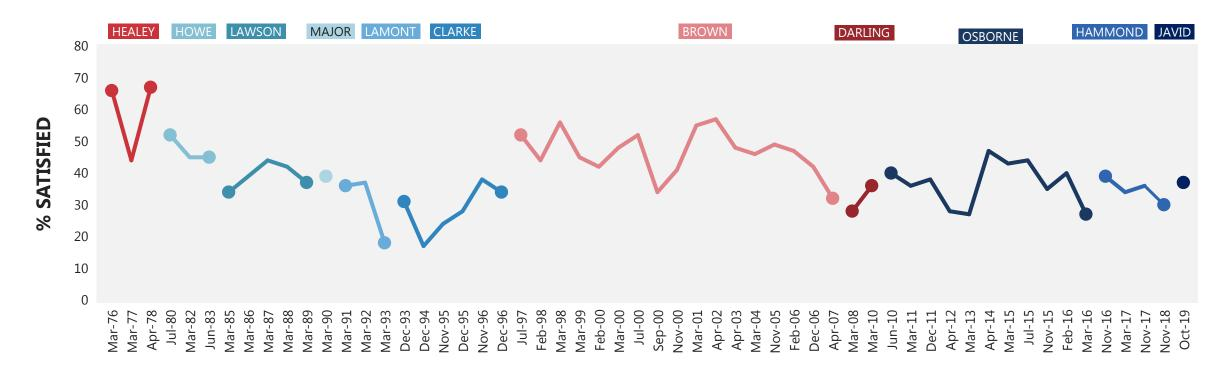


Source: Ipsos MORI Political Monitor

Satisfaction with the Chancellor of the Exchequer

March 1976 – October 2019

CAN YOU TELL ME WHETHER YOU ARE SATISFIED OR DISSATISFIED WITH THE WAY SAJID JAVID IS DOING HIS JOB AS CHANCELLOR OF THE EXCHEQUER?



Base: 1,001 British adults 18+, 25-28 October 2019



Ipsos MORI

Most capable Chancellor of the Exchequer

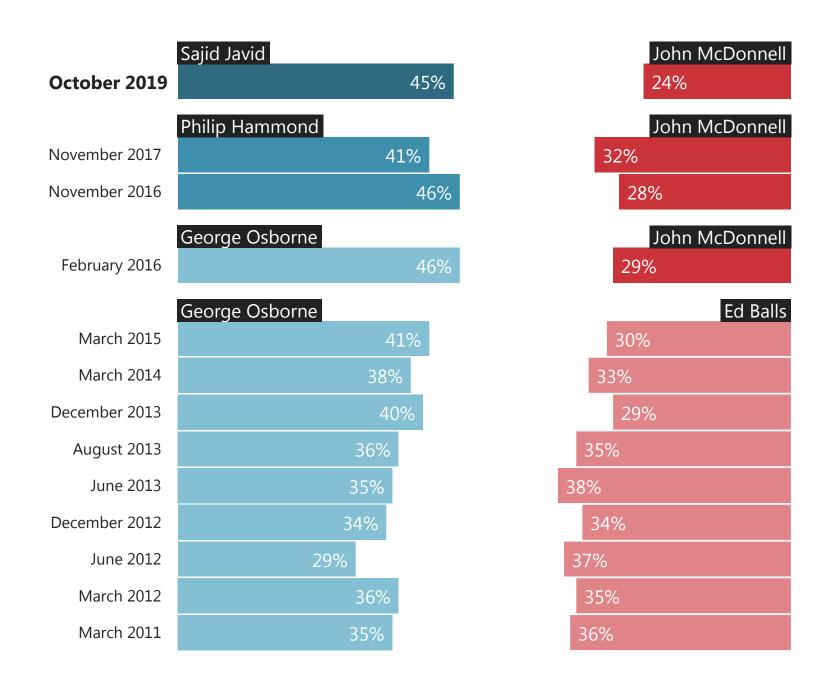
WHO DO YOU THINK WOULD MAKE
THE MOST CAPABLE CHANCELLOR,
THE CONSERVATIVE'S SAJID JAVID
OR LABOUR'S JOHN MCDONNELL?

Source: Ipsos MORI Political Monitor

Base: 1,001 British adults 18+, 25-28 October 2019

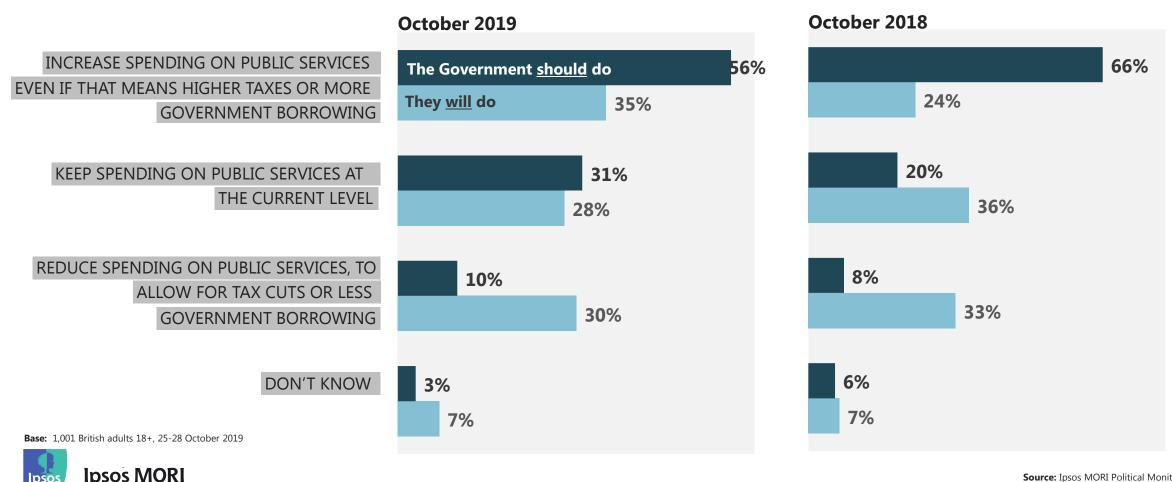


Ipsos MORI



Government spending: increase, maintain or reduce?

I'D LIKE YOU TO THINK ABOUT HOW MUCH THE GOVERNMENT SPENDS ON PUBLIC SERVICES, WHICH IS FUNDED BY TAXATION OR GOVERNMENT BORROWING. WHICH OF THE FOLLOWING OPTIONS, IF ANY, DO YOU THINK THE GOVERNMENT SHOULD DO? AND WHICH OF THE FOLLOWING, IF ANY, DO YOU THINK THE GOVERNMENT WILL DO?



Source: Ipsos MORI Political Monitor

