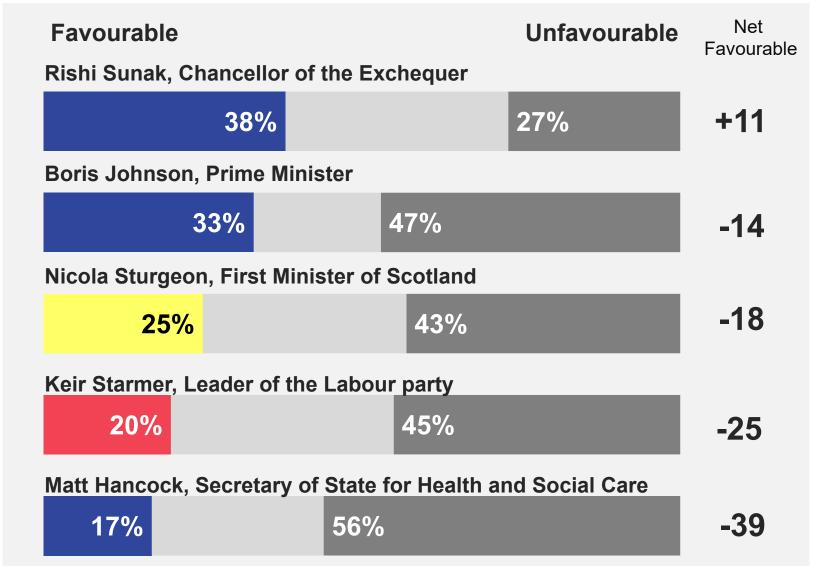




# Favourability of leading politicians

To what extent, if at all, do you have a favourable or unfavourable opinion of the following politicians and political parties?

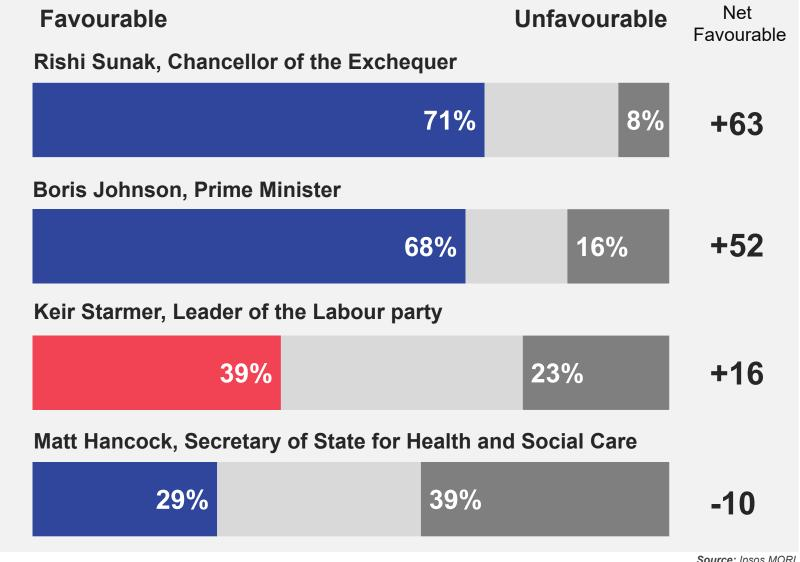


Base: 1,128 Online British adults aged 18+, 25-28 June 2021



#### **Favourability of** leading politicians: Among those who voted for their party at **GE2019**

To what extent, if at all, do you have a favourable or unfavourable opinion of the following politicians and political parties?



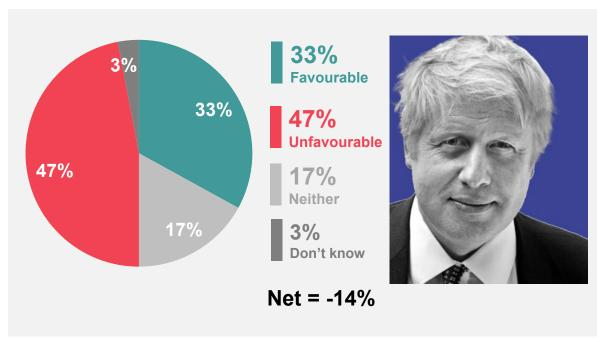
Base: 1,128 Online British adults 18+, 2019 Conservative party supporters (325), 2019 Labour party supporters (305), 25-28 June 2021.

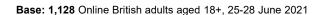


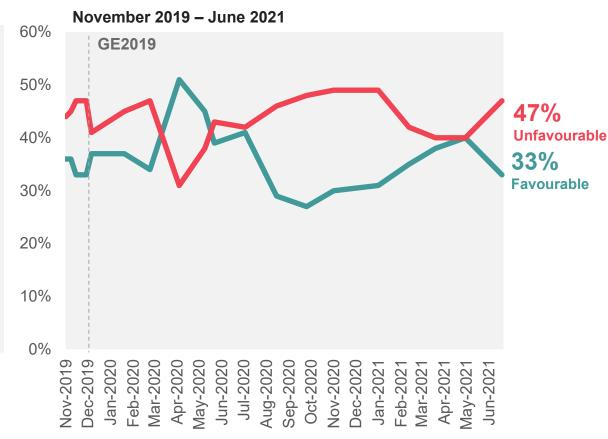
#### **Boris Johnson: Favourability**

To what extent, if at all, do you have a favourable or unfavourable opinion of the following politicians and political parties? Boris Johnson







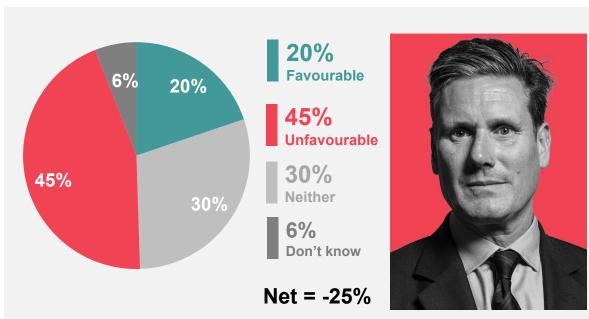


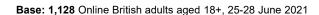


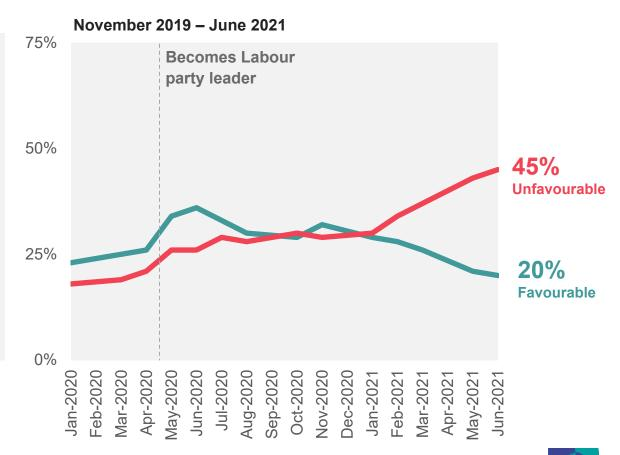
#### **Keir Starmer: Favourability**

To what extent, if at all, do you have a favourable or unfavourable opinion of the following politicians and political parties? Keir Starmer





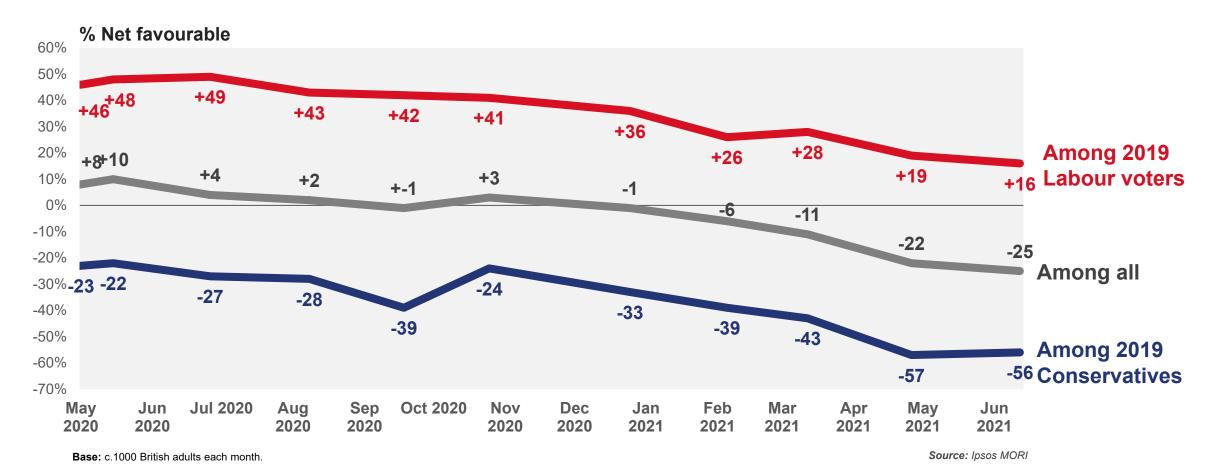






#### **Keir Starmer: Net favourability**

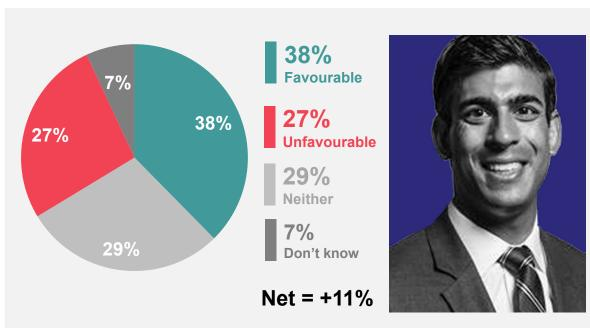
To what extent, if at all, do you have a favourable or unfavourable opinion of the following politicians and political parties?



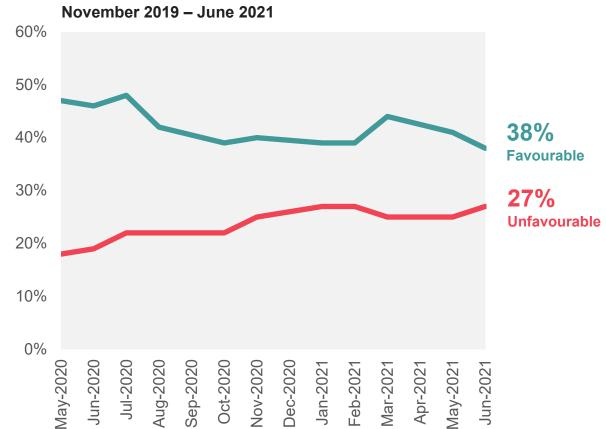
#### Rishi Sunak: Favourability

To what extent, if at all, do you have a favourable or unfavourable opinion of the following politicians and political parties? Rishi Sunak







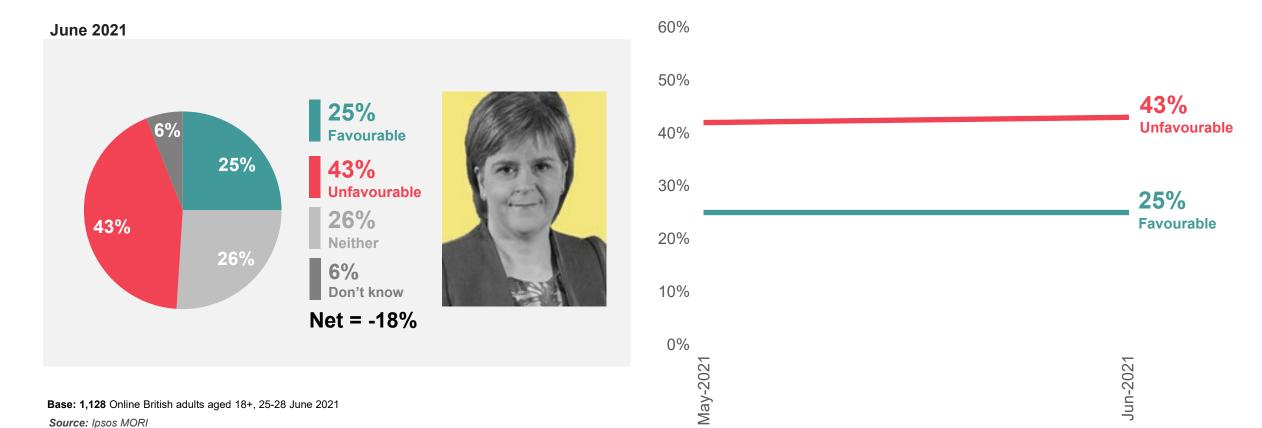


Base: 1,128 Online British adults aged 18+, 25-28 June 2021



## **Nicola Sturgeon: Favourability**

To what extent, if at all, do you have a favourable or unfavourable opinion of the following politicians and political parties? Nicola Sturgeon

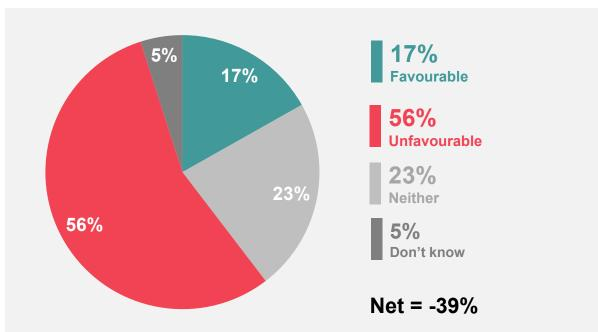




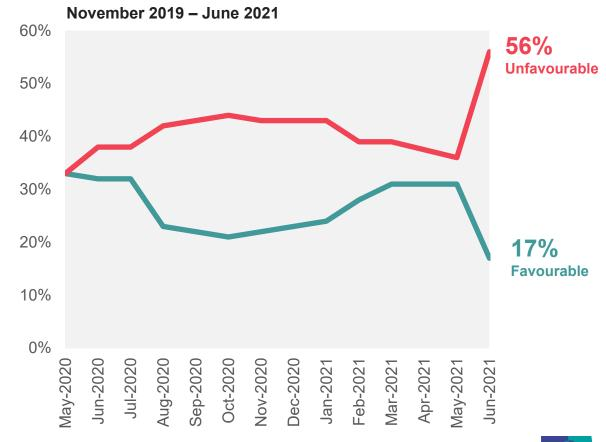
# **Matt Hancock: Favourability**

To what extent, if at all, do you have a favourable or unfavourable opinion of the following politicians and political parties? Matt Hancock

#### **June 2021**



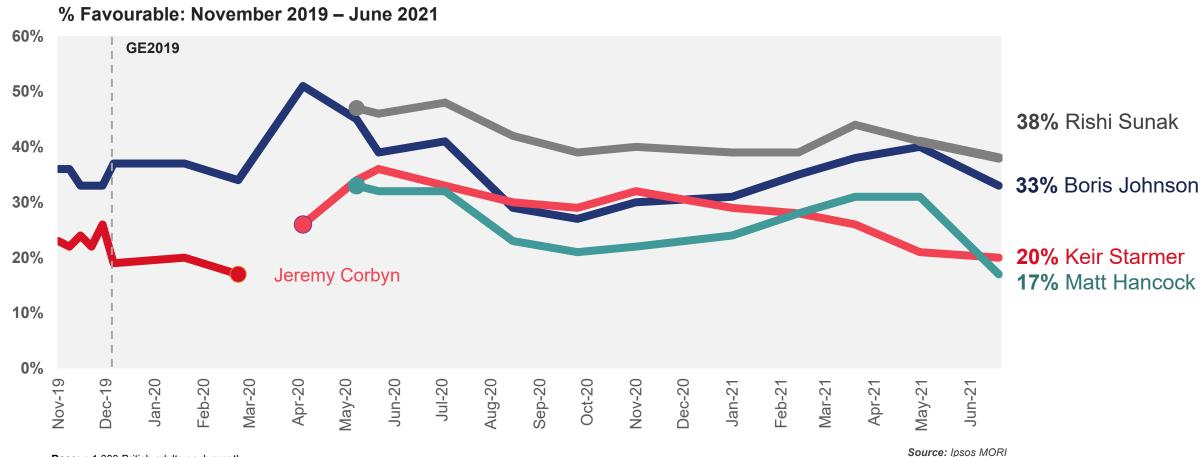






#### **Political leaders: Favourability**

To what extent, if at all, do you have a favourable or unfavourable opinion of the following politicians and political parties?

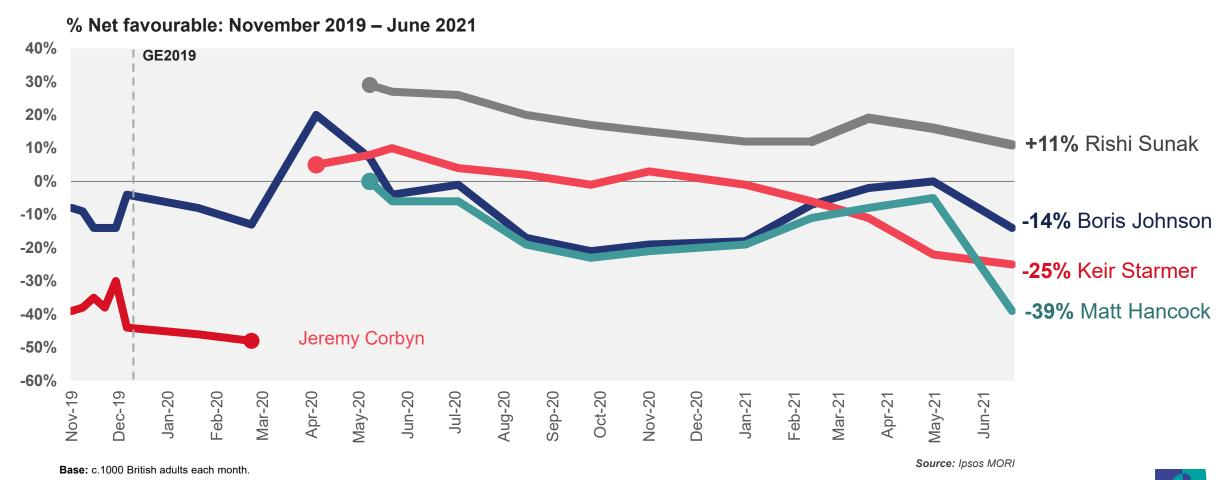


Base: c.1,000 British adults each month.



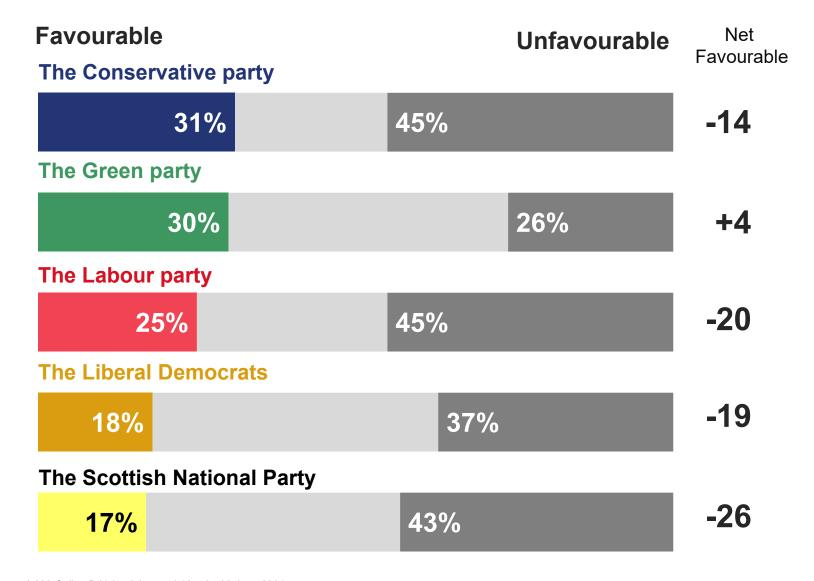
#### **Political leaders: Net favourability**

To what extent, if at all, do you have a favourable or unfavourable opinion of the following politicians and political parties?



# Favourability towards political parties

To what extent, if at all, do you have a favourable or unfavourable opinion of the following politicians and political parties?



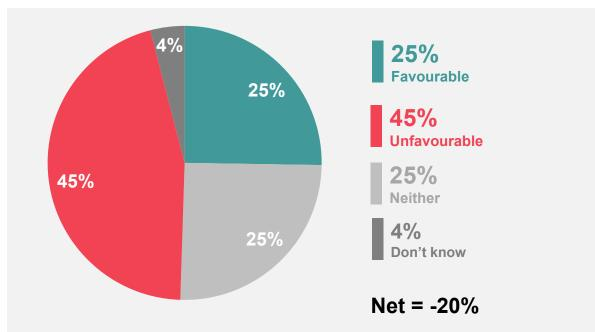
Base: 1,128 Online British adults aged 18+, 25-28 June 2021

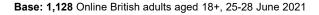


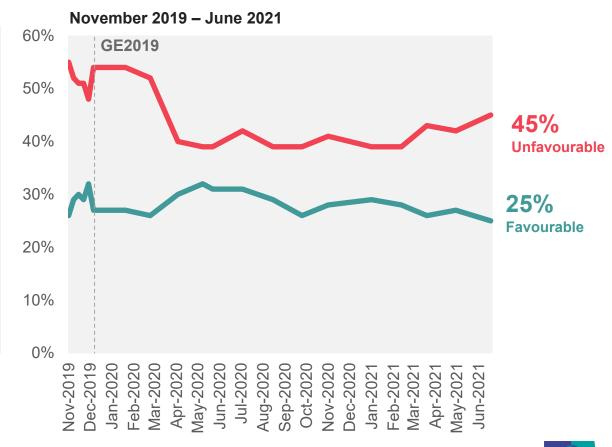
#### The Labour party: Favourability

To what extent, if at all, do you have a favourable or unfavourable opinion of the following politicians and political parties? The Labour party

#### **June 2021**





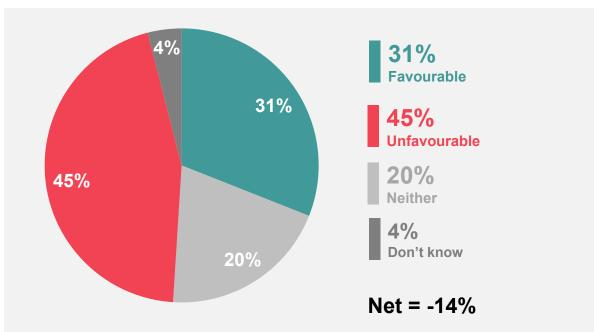


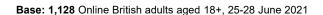


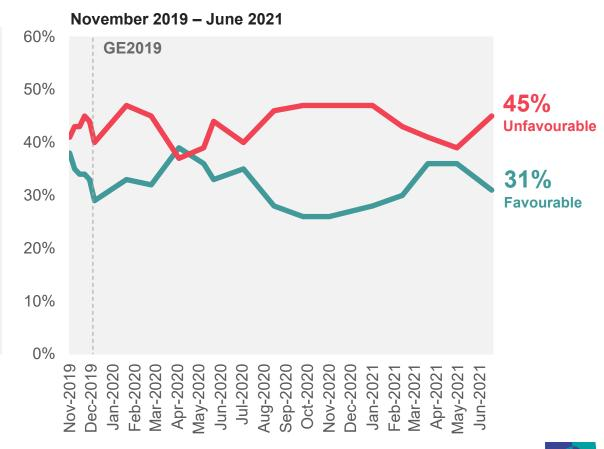
#### The Conservative party: Favourability

To what extent, if at all, do you have a favourable or unfavourable opinion of the following politicians and political parties? The Conservative party

#### **June 2021**





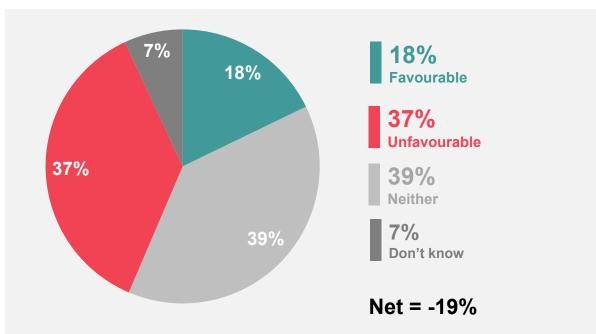


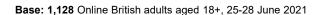


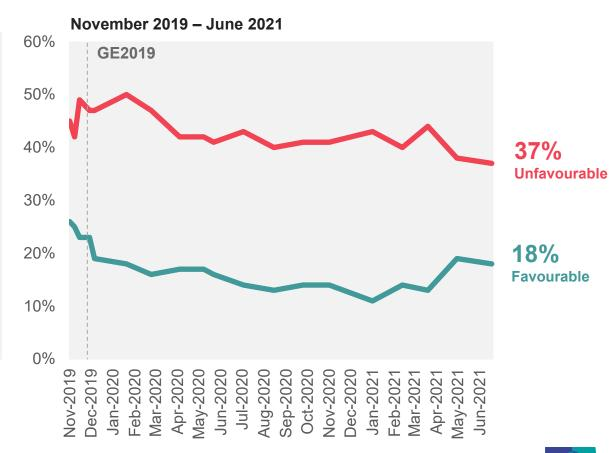
#### **The Liberal Democrats: Favourability**

To what extent, if at all, do you have a favourable or unfavourable opinion of the following politicians and political parties? The Liberal Democrats

#### **June 2021**



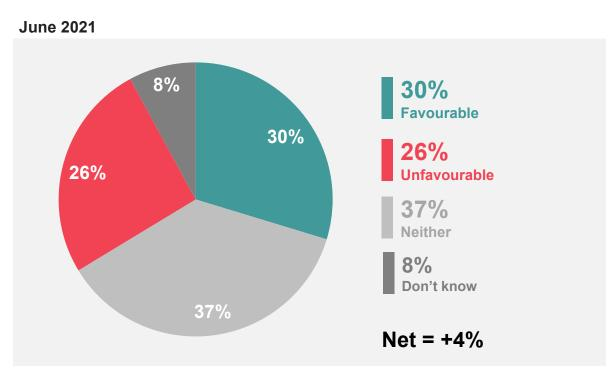


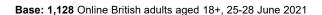


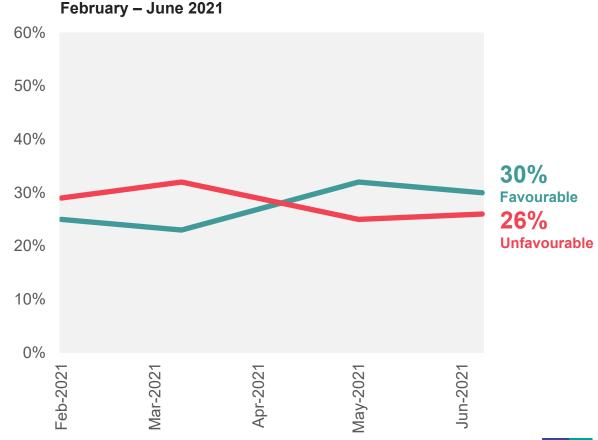


#### The Green party: Favourability

To what extent, if at all, do you have a favourable or unfavourable opinion of the following politicians and political parties? The Green party

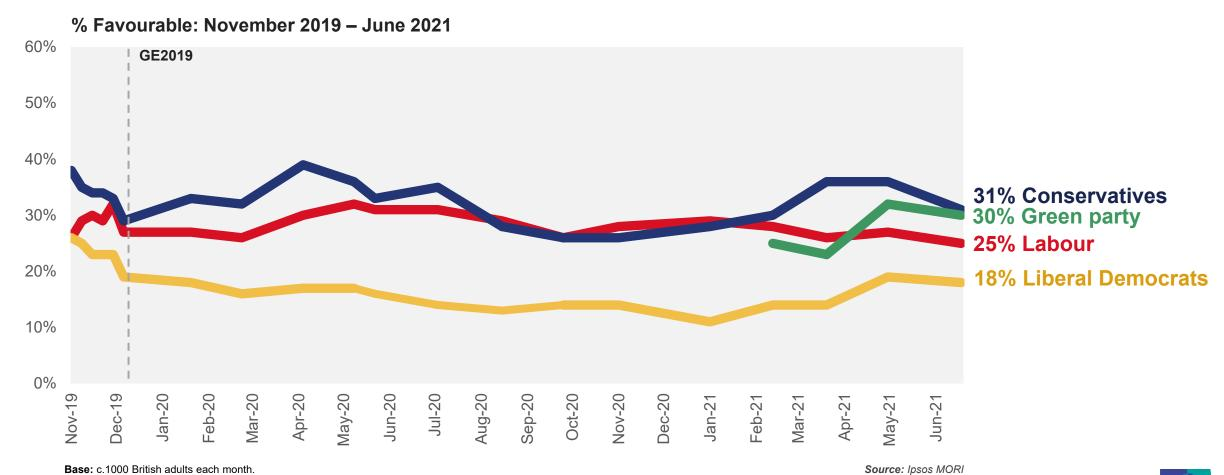






#### **Political parties: Favourability**

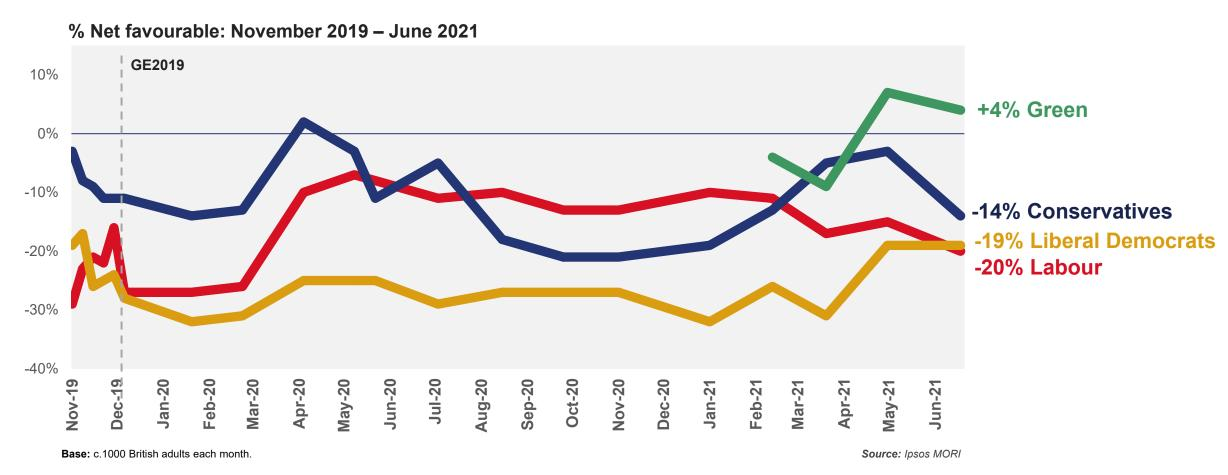
To what extent, if at all, do you have a favourable or unfavourable opinion of the following politicians and political parties?



Ipsos MORI Ipsos

#### Political parties: Net favourability

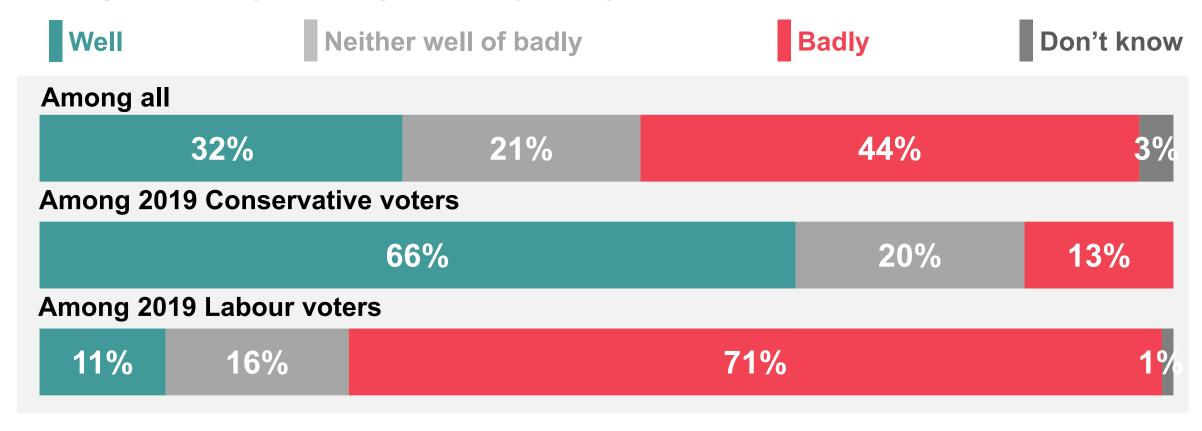
To what extent, if at all, do you have a favourable or unfavourable opinion of the following politicians and political parties?





# How well is Boris Johnson's Conservative governmental doing?

Would you say that the current Conservative government, led by Prime Minister Boris Johnson, is doing well or badly at running the country, or do you not have an opinion?

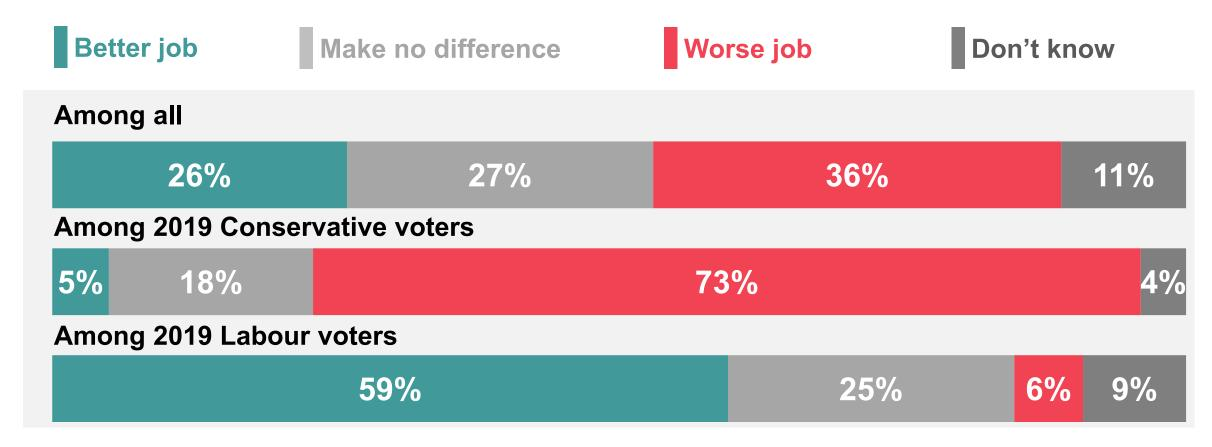


Base: 1,128 Online British adults 18+, 2019 Conservative party voters (325), 2019 Labour party voters (305), 25-28 June 2021.



## Would a Labour government led by Starmer do a better job?

Now imagine that Labour were in government and Keir Starmer was Prime Minister. Do you think a Labour government led by Starmer would do a better job running the country than the current government, a worse job, or would it make no difference?

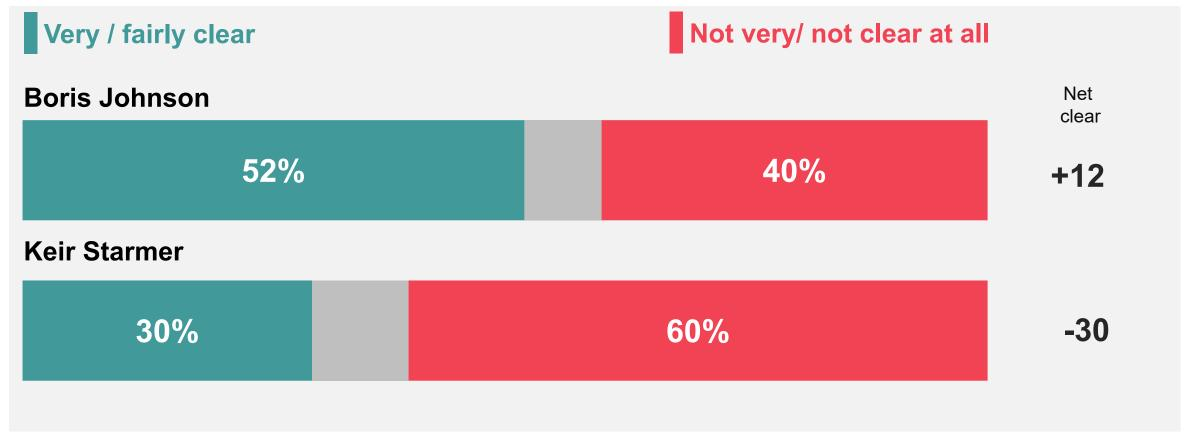


Base: 1,128 Online British adults 18+, 2019 Conservative party voters (325), 2019 Labour party voters (305), 25-28 June 2021.



#### Is it clear what Johnson and Starmer stand for?

Now thinking about Prime Minister Boris Johnson and Labour leader Keir Starmer, to what extent would you say it is clear what each leader stands for, or not?



Base: 1,128 Online British adults 18+, 25-28 June 2021.



# DIRECTION OF THE COUNTRY

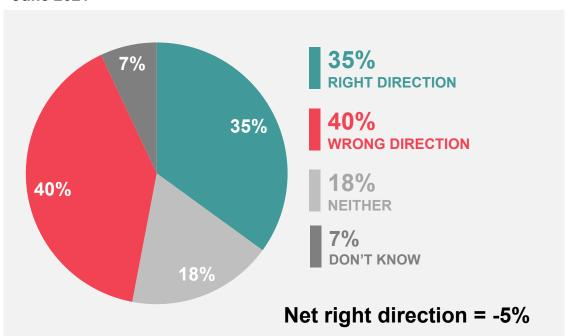
June 2021



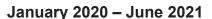
#### **Direction of the country**

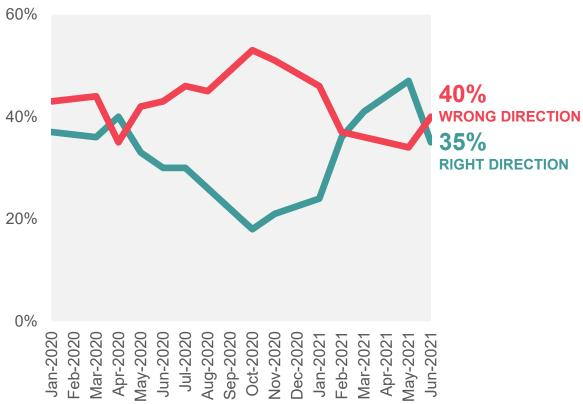
Generally speaking, do you think things in Great Britain are heading in the right direction or wrong direction?

**June 2021** 



Base: 1,128 Online British adults 18+, 25-28 June 2021.



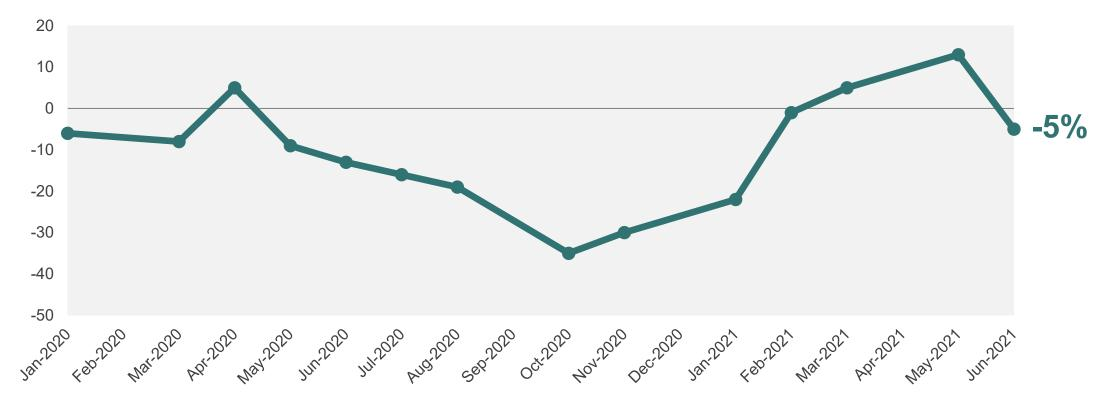




# Direction of the country: January 2020 – June 2021

Generally speaking, do you think things in Great Britain are heading in the right direction or wrong direction?

#### % Net right direction

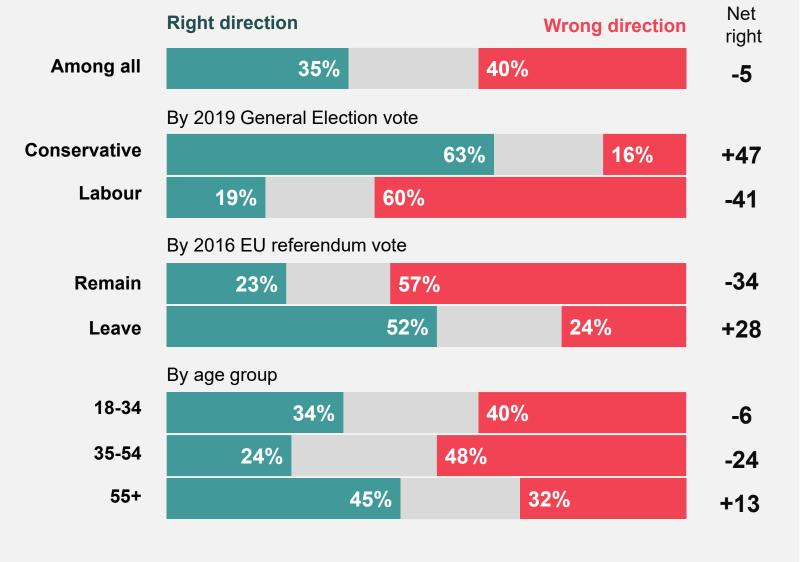


Base: c.1,000 Online British adults each month 18+



# Direction of the country

Generally speaking, do you think things in Great Britain are heading in the right direction or wrong direction?



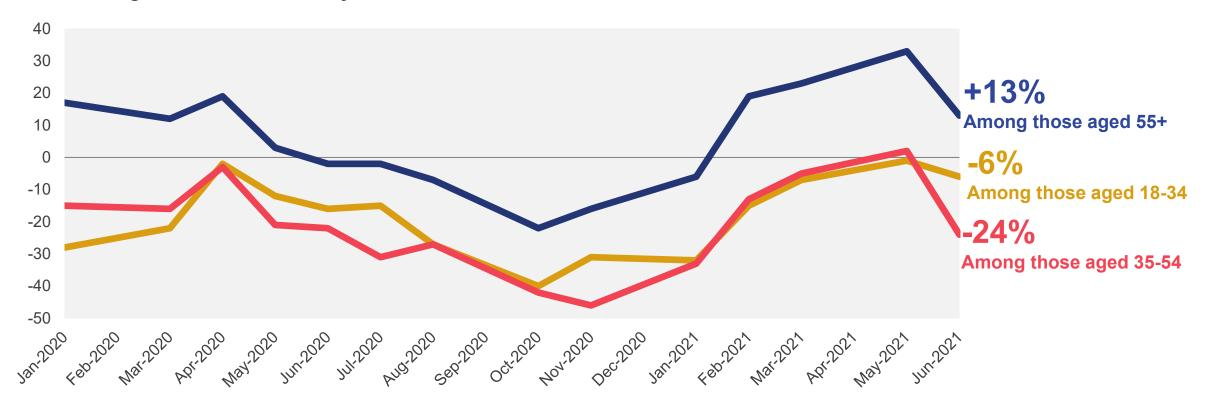
**Base: 1,128** Online British adults 18+, 2019 Conservative voters (325), 2019 Labour voters (305), 2016 Remain voters (458), Leave voters (403),18-34 years old (353), 35-54 (400), 55+ (375) 25-28 June 2021.



## Direction of the country: By age group

Generally speaking, do you think things in Great Britain are heading in the right direction or wrong direction?

#### % Net right direction: January 2020 – June 2021



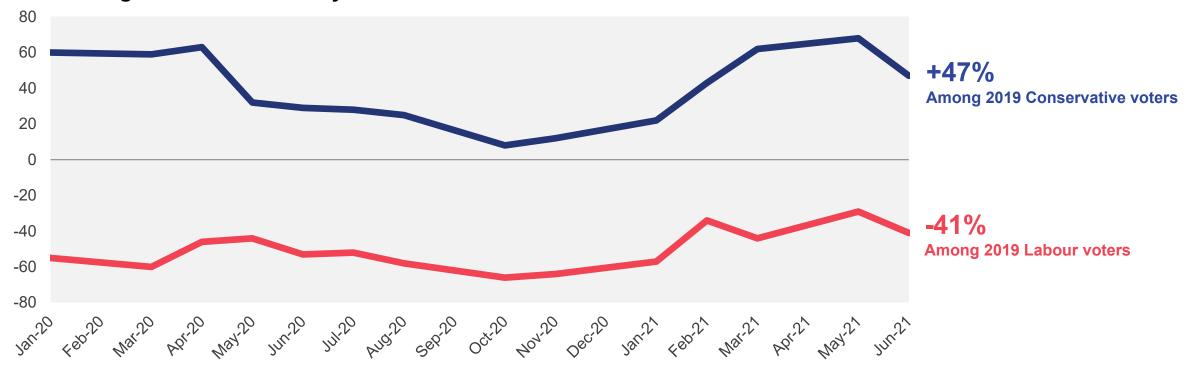
Base: c.1,000 Online British adults each month 18+



## Direction of the country: By 2019 General Election Vote

Generally speaking, do you think things in Great Britain are heading in the right direction or wrong direction?

#### % Net right direction: January 2020 - June 2021



Base: c.1,000 Online British adults each month 18+



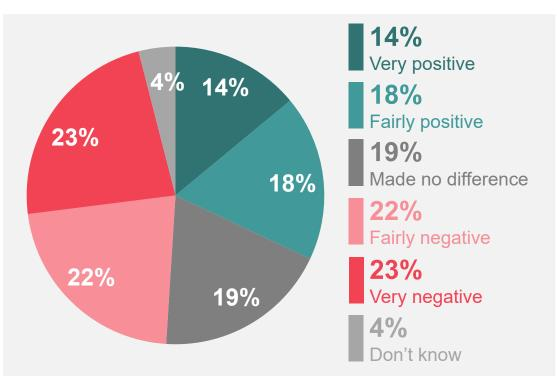
# BREXIT June 2021 Ipsos MORI Ipsos

# Impact of the UK's decision to leave the European Union

0%

Overall, do you think the UK's decision to leave the European Union has had a positive or negative impact on the country, or has it made no difference?





Base: 1,128 Online British adults 18+, 25-28 June 2021.

40%

40%

Negative impact

32%

Positive impact

19%

No difference

Apr-20 May-20 Jun-20 Jul-20 Aug-20 Oct-20 Nov-20 Dec-20 Jan-21 Feb-21 Mar-21

**January 2020 – June 2021** 



# lpsos MORI

#### **Political Pulse June 2021**

#### For more information

Gideon Skinner
Research Director
gideon.skinner@ipsos.com

Keiran Pedley
Research Director
keiran.pedley@ipsos.com

Cameron Garrett
Senior Research Executive
cameron.garrett@ipsos.com

