WORLD AFFAIRS: COVID RESPONSE

Citizens of 28 Countries Assess Threats and Engagement in International Affairs

Dr. Darrell Bricker

November 2021

For more information, go to: ipsos.com/en/2021-hisf-covid-response

© 2021 Ipsos. All rights reserved. Contains Ipsos' Confidential and Proprietary information and may not be disclosed or reproduced without the prior written consent of Ipsos.



Methodology

- These are the results of a 28-market survey conducted by Ipsos on its Global Advisor online platform. Ipsos interviewed a total of 22,016 adults aged 18-74 in the United States, Canada, Malaysia, South Africa, and Turkey, and 16-74 in 23 other markets between Friday, September 24 and Friday, October 8, 2021.
- The sample consists of approximately 1,000 individuals in each of Australia, Belgium, Brazil, Canada, mainland China, France, Germany, Great Britain, Italy, Japan, Spain, and the U.S., and 500 individuals in each of Argentina, Chile, Colombia, Hungary, India, Malaysia, Mexico, the Netherlands, Peru, Poland, Russia, Saudi Arabia, South Africa, South Korea, Sweden, and Turkey.
- The samples in Argentina, Australia, Belgium, Canada, France, Germany, Great Britain, Hungary, Italy, Japan, the Netherlands, Poland, South Korea, Spain, Sweden, and the U.S. can be taken as representative of their general adult population under the age of 75.
- The samples in Brazil, Chile, mainland China, Colombia, India, Malaysia, Mexico, Peru, Russia, Saudi Arabia, South Africa, and Turkey are more urban, more educated, and/or more affluent than the general population. The survey results for these countries should be viewed as reflecting the views of the more "connected" segment of their population.

- The data is weighted so that each country's sample composition best reflects the demographic profile of the adult population according to the most recent census data.
- "The Global Country Average" reflects the average result for all the countries and markets where the survey was conducted. It has not been adjusted to the population size of each country or market and is not intended to suggest a total result.
- Where results do not sum to 100 or the 'difference' appears to be +/-1 more/less than the actual, this may be due to rounding, multiple responses, or the exclusion of "don't know" or not stated responses.
- The precision of Ipsos online polls is calculated using a credibility interval with a poll of 1,000 accurate to +/-3.5 percentage points and of 500 accurate to +/-5.0 percentage points. For more information on Ipsos' use of credibility intervals, please visit the Ipsos website.
- The publication of these findings abides by local rules and regulations.



THE CORONAVIRUS OUTBREAK OR COVID-19 OUTBREAK HAS BEEN CONTAINED AND WILL SOON BE OVER

STRONGLY AGREE

						CHANGE		
			45%	4	35%	10%		Global Country Average
79%			52%		27%			Saudi Arabia
77%			48%		29%			India
	69%			53%		17%		Malaysia
		61%		49%		12%	3%	China
			52%	76	489	4%	23%	South Korea
			52%	42%		10%	20%	Italy
			50%	35%	35%		7%	South Africa
			49%		43%	6%		Spain
			48%		42%	7%		Argentina
			48%		38	10%		Colombia
			47%		38%			Peru
			47%		37%			Chile
			45%		36%			Hungary
				43%	33%			Germany
			%	43%	36%	7%		Netherlands
				41%	34%	7%		Russia
				40%	32%	8%		Brazil
				40%	30%	10%		Mexico
				37%	32%	6%		France
				37%	31%	6%		Poland
				35%	30%	5%		Sweden
				33%	30%	3%		Belgium Great Britain
				32%	26%	6%		
			- 🛑 US 30%	32%	24% 21%	8% 9%	6% 3%	Turkey United States
				30%	23%	6%	3% 8%	Australia
				28%		3%	0 <i>%</i> 9%	Japan
			CANADA 28%			5%	7 ⁄₀ 7%	Canada
			CANADA 20/0		20/0	J/0	/ /0	Canada

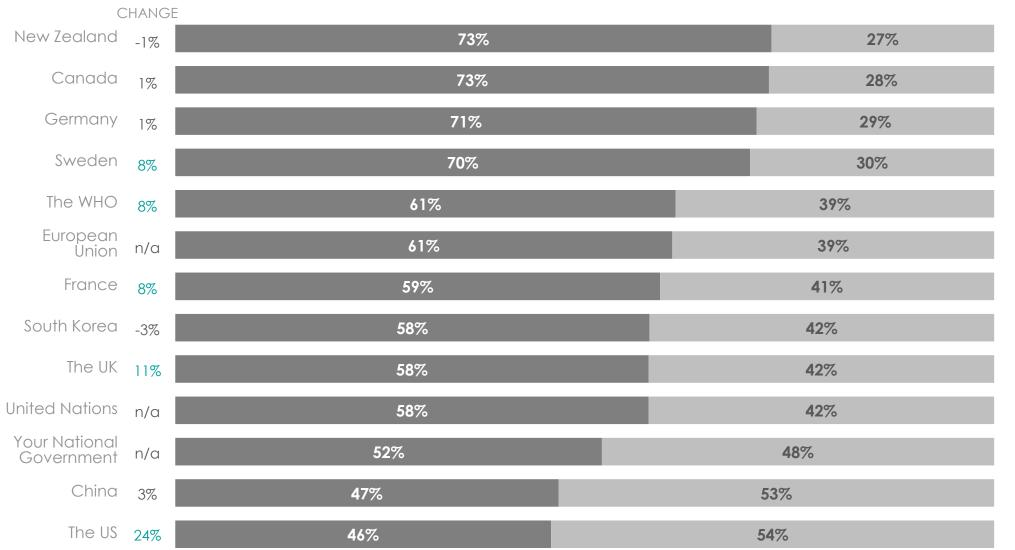
Q3. TO WHAT EXTENT DO YOU AGREE OR DISAGREE ABOUT THE FOLLOWING STATEMENTS: BASE: ALL RESPONDENTS, (N=22016) [CHANGE = CHANGE FROM 2020]

3 - © Ipsos | GLOBAL ADVISOR - 11/20211 - WORLD AFFAIRS

Note: Online samples in Brazil, Chile, mainland China, Colombia, India, Malaysia, Mexico, Peru, Russia, Saudi Arabia, South Africa and Turkey tend to be more urban, educated, and/or affluent than the general population.



COUNTRY OR ORGANIZATION SHOWN GOOD LEADERSHIP IN DEALING WITH THE COVID PANDEMIC



Q.X. IN YOUR VIEW, HAS THIS COUNTRY OR ORGANIZATION SHOWN GOOD LEADERSHIP IN DEALING WITH THE COVID PANDEMIC? BASE: EXCLUDING CHINA (N=21016) CHANGE = CHANGE FROM 2020]

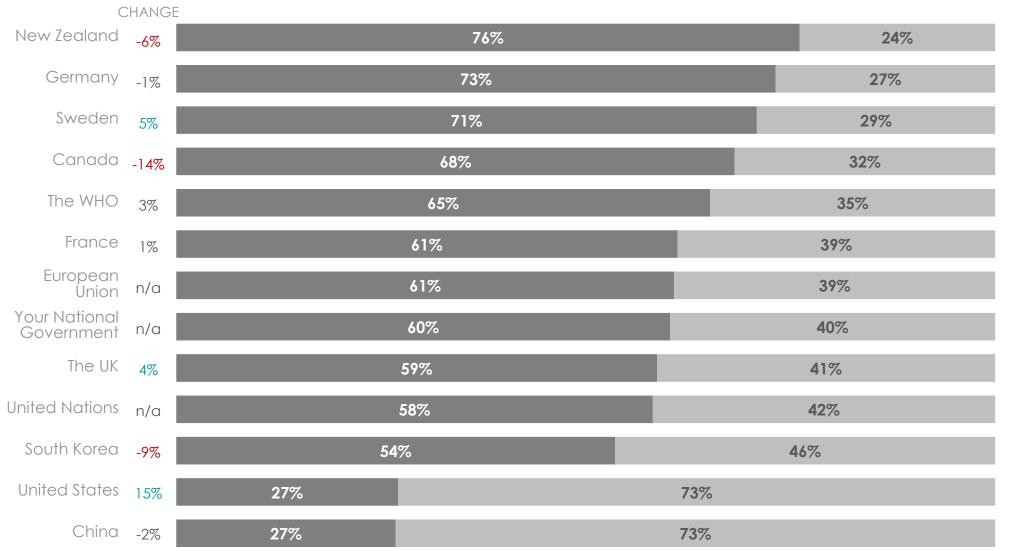
4 - © Ipsos | GLOBAL ADVISOR - 11/20211 - WORLD AFFAIRS

Note: Online samples in mainland China tend to be more urban, educated, and/or affluent than the general population.



yes NO

COUNTRY OR ORGANIZATION SHOWN GOOD LEADERSHIP IN DEALING WITH THE COVID PANDEMIC - CANADA



Q.X. IN YOUR VIEW, HAS THIS COUNTRY OR ORGANIZATION SHOWN GOOD LEADERSHIP IN DEALING WITH THE COVID PANDEMIC? BASE: CANADA ONLY (N=1001) CHANGE = CHANGE FROM 2020]

YES

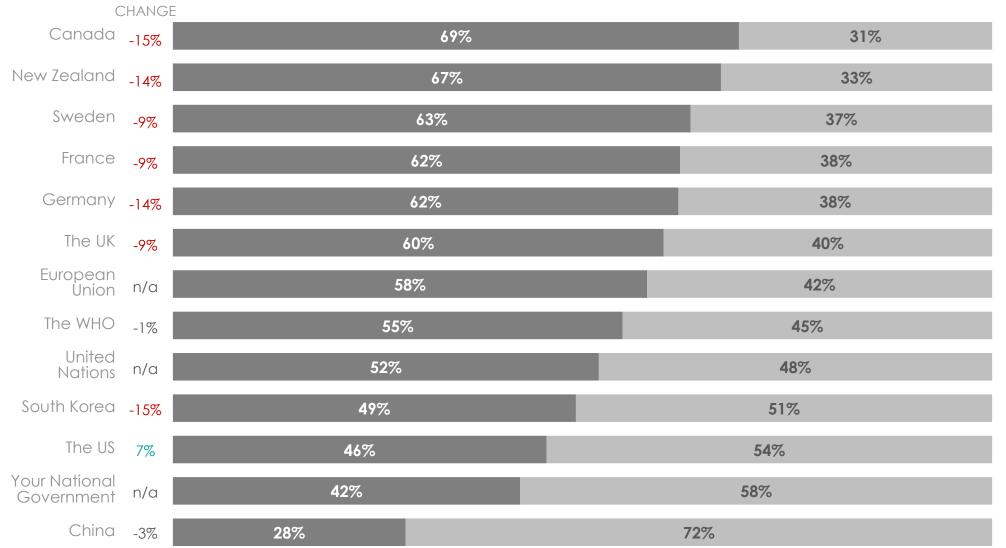
NO

5 - © Ipsos | GLOBAL ADVISOR - 11/20211 - WORLD AFFAIRS

Note: Online samples in mainland China tend to be more urban, educated, and/or affluent than the general population.



COUNTRY OR ORGANIZATION SHOWN GOOD LEADERSHIP IN DEALING WITH THE COVID PANDEMIC – UNITED STATES





YES

NO

THIS COUNTRY OR ORGANIZATION SHOWN GOOD LEADERSHIP IN DEALING WITH THE COVID PANDEMIC? BASE: U.S. ONLY (N=1001) CHANGE = CHANGE FROM 2020]

Q.X. IN YOUR VIEW, HAS

6 - © Ipsos | GLOBAL ADVISOR - 11/20211 - WORLD AFFAIRS

Note: Online samples in mainland China tend to be more urban, educated, and/or affluent than the general population.



WE SHOULD CLOSE THE BORDERS OF MY COUNTRY AND NOT ALLOW ANYONE IN OR OUT UNTIL THE CORONAVIRUS OR COVID-19 IS PROVEN TO BE CONTAINED TOTAL AGREE

STRONGLY AGREE SOMEWHAT AGREE

C	HANG	_							
Global Country Average		21%		35%		56%			
Malaysia		38%				48%			85%
India	-2%	30%			455	76		75%	
Turkey	-5%		44%			25%	70%		
China		15%			53%		69%		
Chile		30%			38%		69%		
Australia		24%			42%		66%		
Saudi Arabia		22%			42%		64%		
United States		26%			36%	6	2%	—— 🜉 US	62 %
	-19%	28%			34%		2%		
Canada		22%		4	0%		%	us 🔶 us	. 61%
South Africa		30%			30%	60%	0		
France		19%		38%		57%			
Mexico		22%		34%	7 0	56%			
Japan		12%	4	43%		55%			
Colombia		20%		35%		54%			
Argentina		22%		32%		54%			
Brazil		23%		32%		54%			
Russia		20%		34%		54%			
Great Britain		16%		37%		53%			
South Korea		9%	39%		48%				
Spain		11%	36%	~	47%				
Sweden		19%	27	%	45%				
Hungary		12%	32%		44%				Q3. TO WHAT
Germany		14%	28%		42%				AGREE OR D FOLLOWING
Poland		13%	30%		42%				BASE: ALL RES
	-25%	13%	29%		42%				(N=22016)
Belgium		13%	27%	2.407	40%				CHANGE = C
Netherlands	-10%	11%	23%	34%					

7 – © Ipsos | GLOBAL ADVISOR – 11/20211 – WORLD AFFAIRS

Note: Online samples in Brazil, Chile, mainland China, Colombia, India, Malaysia, Mexico, Peru, Russia, Saudi Arabia, South Africa and Turkey tend to be more urban, educated, and/or affluent than the general population.

Q3. TO WHAT EXTENT DO YOU AGREE OR DISAGREE ABOUT THE FOLLOWING STATEMENTS: BASE: ALL RESPONDENTS (N=22016) CHANGE = CHANGE FROM 2020]



Thank You



DR. DARRELL BRICKER Chief Executive Officer, Ipsos Global Public Affairs 300—160 Bloor Street East Toronto, Ontario, Canada M4W 1B9

Direct Phone: 416.324.2001 email: <u>darrell.bricker@ipsos.com</u>

November 2021



About Ipsos

Ipsos is one of the world's leading market research companies, operating in 90 markets and employing 18,000 people.

Our passionately curious research professionals, analysts and scientists have built unique multi-specialist capabilities that provide true understanding and powerful insights into the actions, opinions and motivations of citizens, consumers, patients, customers or employees. Our 75 solutions are based on primary data from our surveys, social media monitoring, and qualitative or observational techniques.

Our tagline "Game Changers" sums up our ambition to help our 5,000 customers move confidently through a rapidly changing world.

Founded in France in 1975, Ipsos has been listed on the Euronext Paris since July 1, 1999. The company is part of the SBF 120 and Mid-60 indices and is eligible for the Deferred Settlement Service (SRD).

ISIN code FR0000073298, Reuters ISOS.PA, Bloomberg IPS:FP www.ipsos.com

Game Changers

In our world of rapid change, the need for reliable information to make confident decisions has never been greater.

At Ipsos we believe our clients need more than a data supplier, they need a partner who can produce accurate and relevant information and turn it into actionable truth.

This is why our passionately curious experts not only provide the most precise measurement, but shape it to provide True Understanding of Society, Markets and People.

To do this we use the best of science, technology and know-how and apply the principles of security, simplicity, speed and substance to everything we do.

So that our clients can act faster, smarter and bolder. Ultimately, success comes down to a simple truth: You act better when you are sure.

