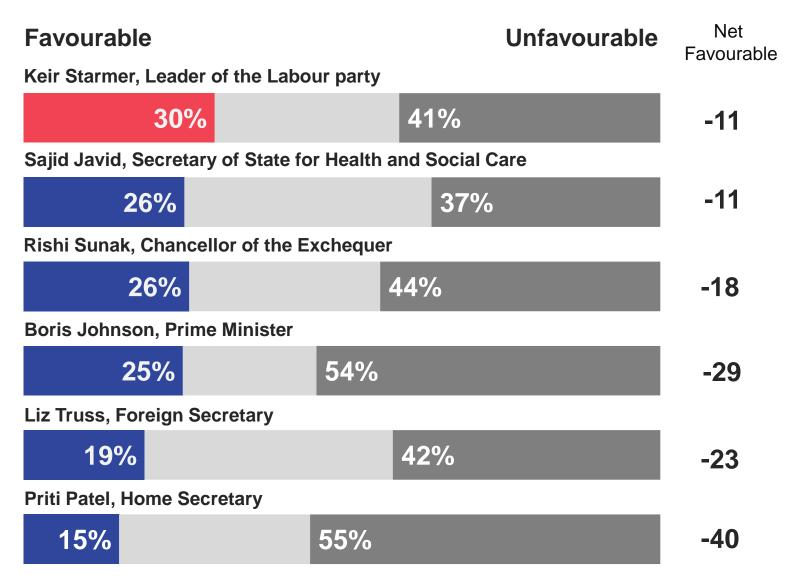




Favourability of leading politicians

To what extent, if at all, do you have a favourable or unfavourable opinion of the following politicians and political parties?



Base: 1,137 Online British adults aged 18+, 1st – 3rd April 2022



Favourability of leading politicians: Among those who voted for their party at GE2019

To what extent, if at all, do you have a favourable or unfavourable opinion of the following politicians and political parties?

Favourable	Unfavourable	Net Favourable
Keir Starmer, Leader of the Labour party		
59%	16%	+43
Boris Johnson, Prime Minister		
50%	27%	+23
Sajid Javid, Secretary of State for Health and Social Care		
47%	20%	+27
Rishi Sunak, Chancellor of the Exchequer		
45%	27%	+18
Liz Truss, Foreign Secretary		
34%	25%	+9
Priti Patel, Home Secretary		
24%	42%	-18

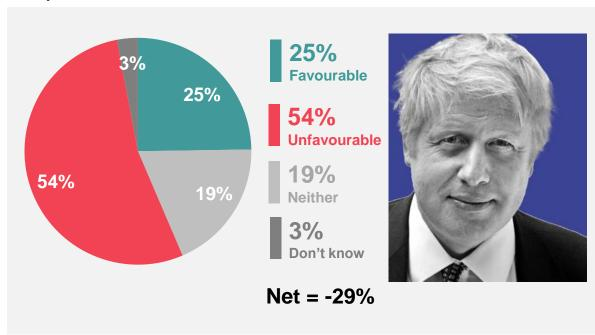
Base: 1,137 Online British adults aged 18+, 1st – 3rd April 2022 Including 2019 Conservative (332) and 2019 Labour (302) voters.



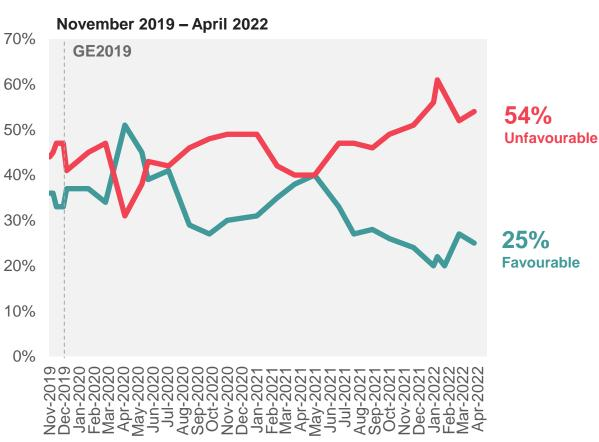
Boris Johnson: Favourability

To what extent, if at all, do you have a favourable or unfavourable opinion of the following politicians and political parties? Boris Johnson

1-3 April 2022



Base: 1,137 Online British adults aged 18+, 1st - 3rd April 2022

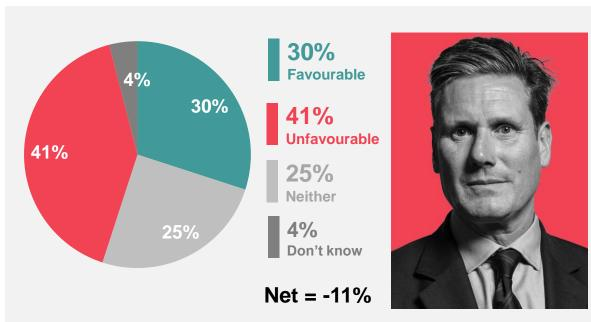




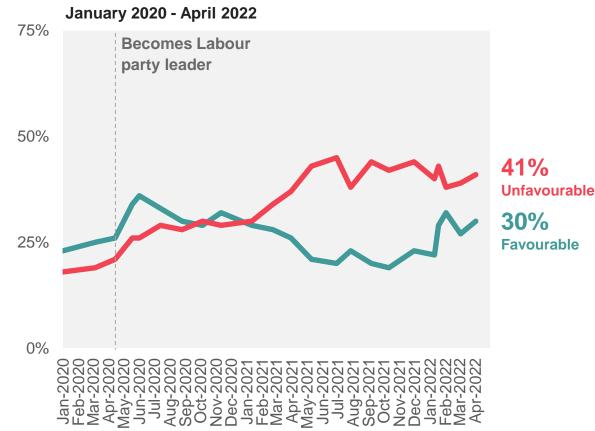
Keir Starmer: Favourability

To what extent, if at all, do you have a favourable or unfavourable opinion of the following politicians and political parties? Keir Starmer

1-3 April 2022



Base: 1,137 Online British adults aged 18+, 1st – 3rd April 2022

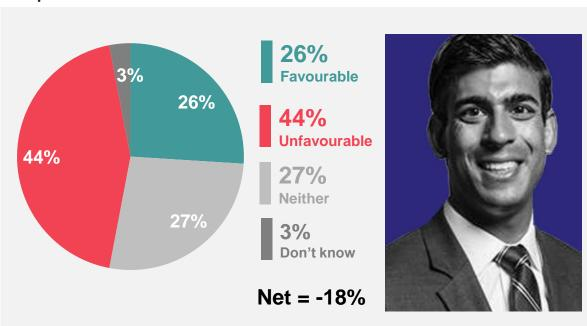




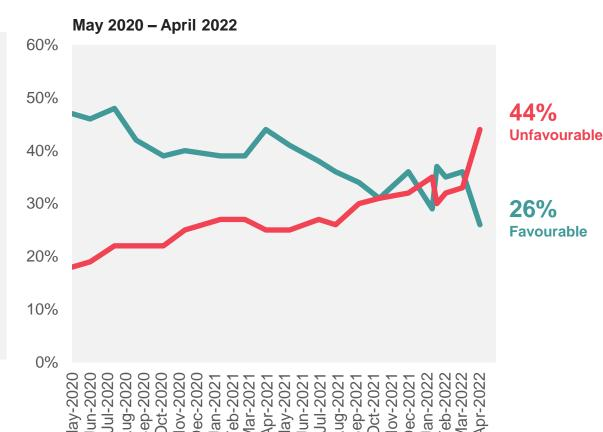
Rishi Sunak: Favourability

To what extent, if at all, do you have a favourable or unfavourable opinion of the following politicians and political parties? Rishi Sunak





Base: 1,137 Online British adults aged 18+, 1st - 3rd April 2022

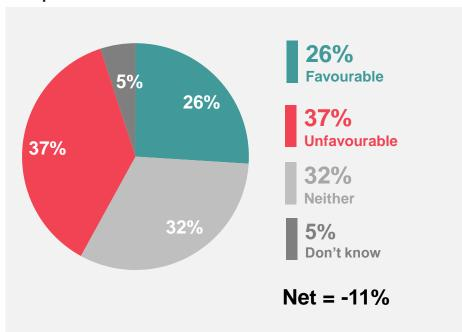




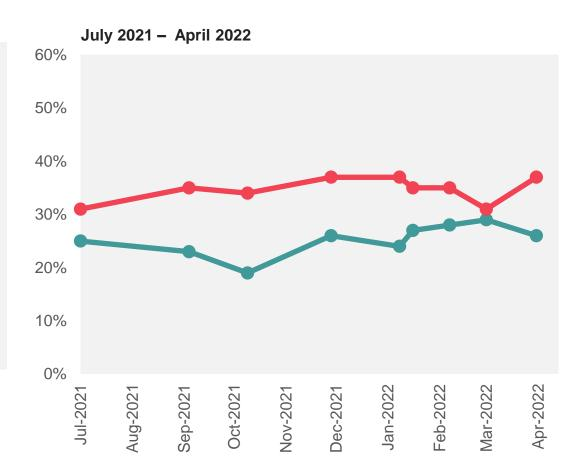
Sajid Javid: Favourability

To what extent, if at all, do you have a favourable or unfavourable opinion of the following politicians and political parties? Sajid Javid





Base: 1,137 Online British adults aged 18+, 1st - 3rd April 2022





37%

26%

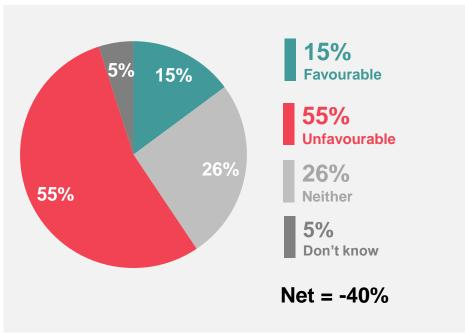
Unfavourable

Favourable

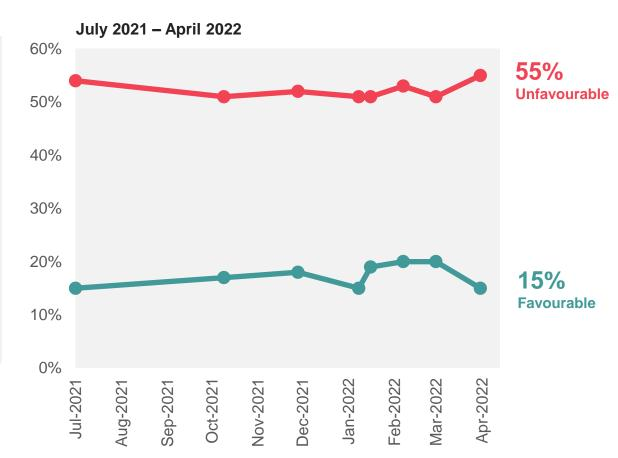
Priti Patel: Favourability

To what extent, if at all, do you have a favourable or unfavourable opinion of the following politicians and political parties? Priti Patel





Base: 1,137 Online British adults aged 18+, 1st - 3rd April 2022

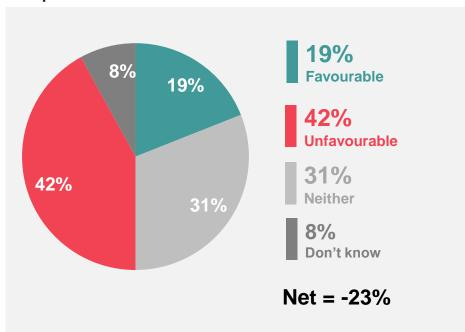




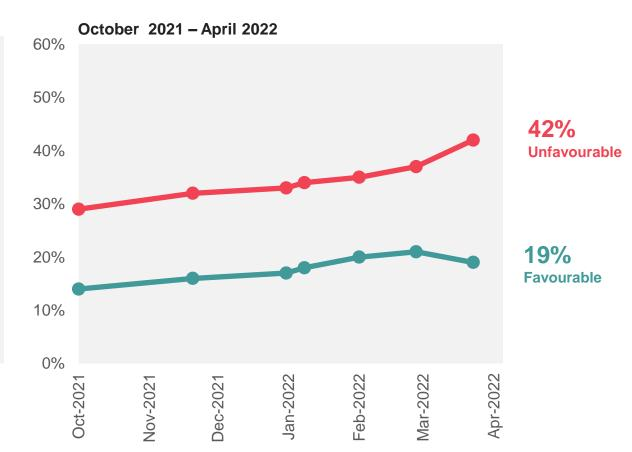
Liz Truss: Favourability

To what extent, if at all, do you have a favourable or unfavourable opinion of the following politicians and political parties? Liz Truss





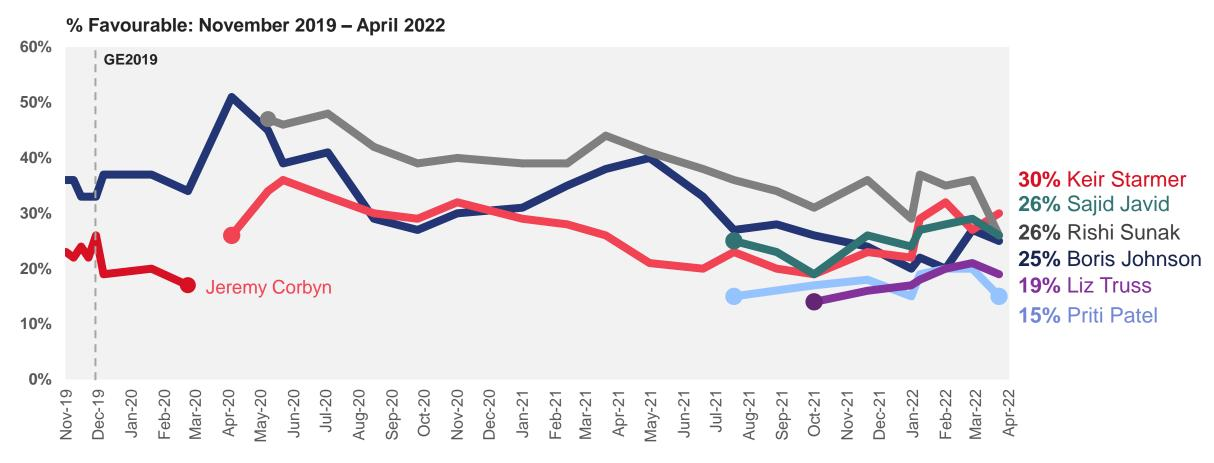
Base: 1,137 Online British adults aged 18+, 1st – 3rd April 2022

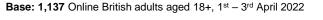




Political leaders: Favourability

To what extent, if at all, do you have a favourable or unfavourable opinion of the following politicians and political parties?

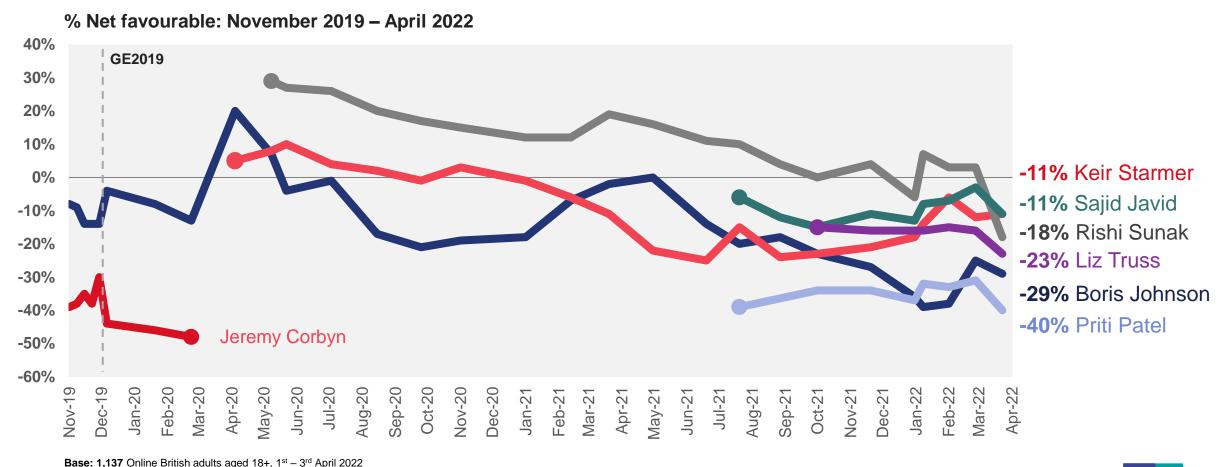






Political leaders: Net favourability

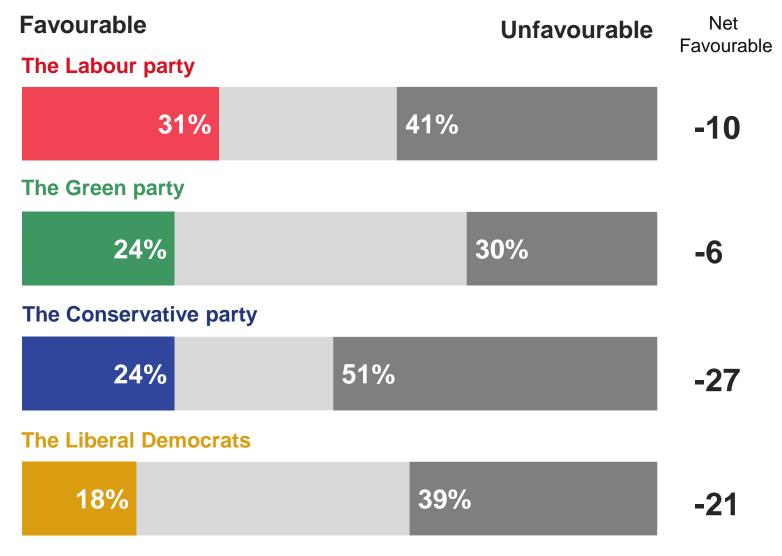
To what extent, if at all, do you have a favourable or unfavourable opinion of the following politicians and political parties?





Favourability towards political parties

To what extent, if at all, do you have a favourable or unfavourable opinion of the following politicians and political parties?



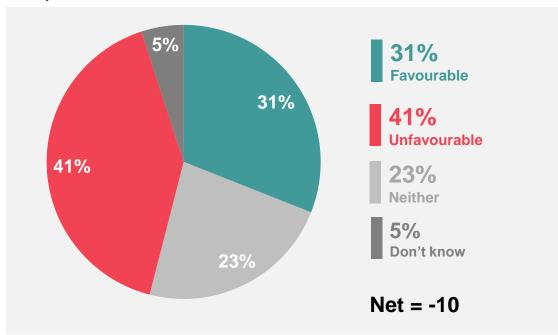
Base: 1,137 Online British adults aged 18+, 1st – 3rd April 2022



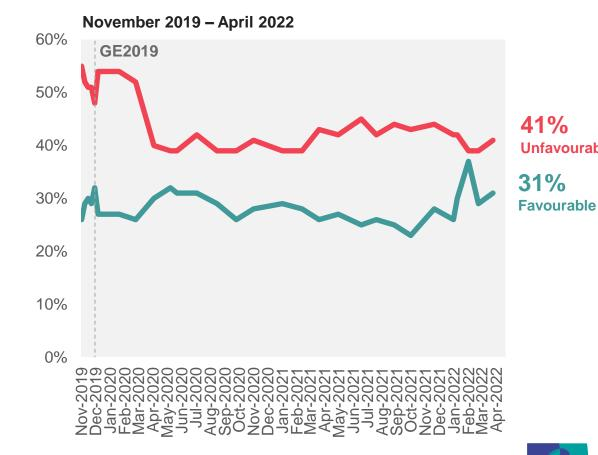
The Labour party: Favourability

To what extent, if at all, do you have a favourable or unfavourable opinion of the following politicians and political parties? The Labour party

1-3 April 2022



Base: 1,137 Online British adults aged 18+, 1st – 3rd April 2022





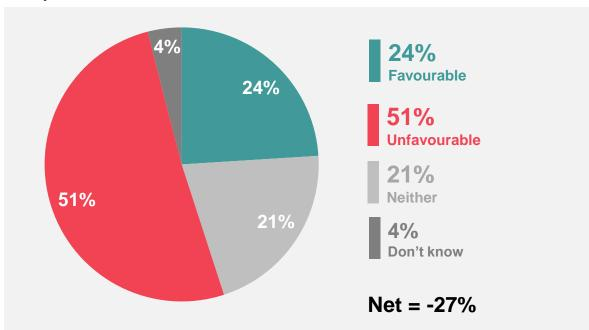
41%

Unfavourable

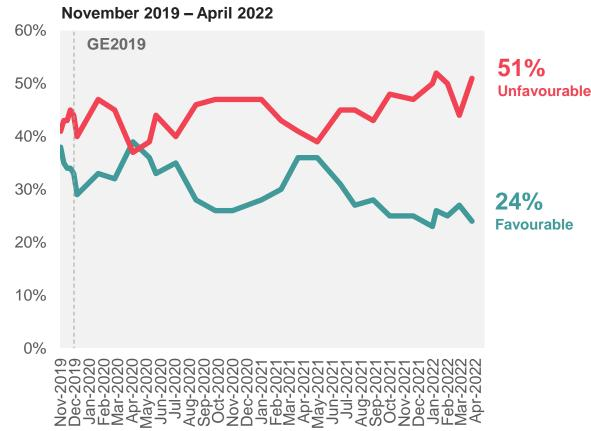
The Conservative party: Favourability

To what extent, if at all, do you have a favourable or unfavourable opinion of the following politicians and political parties? The Conservative party

1-3 April 2022



Base: 1,137 Online British adults aged 18+, 1st – 3rd April 2022

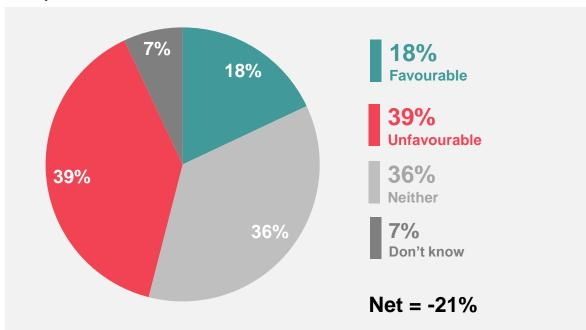




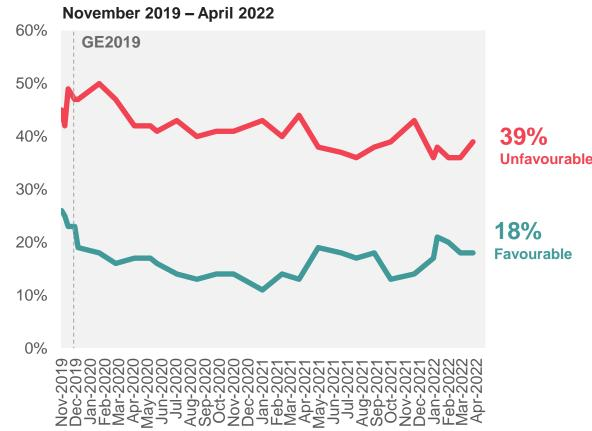
The Liberal Democrats: Favourability

To what extent, if at all, do you have a favourable or unfavourable opinion of the following politicians and political parties? The Liberal Democrats

1-3 April 2022



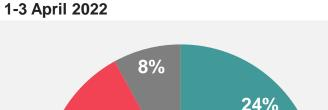
Base: 1,137 Online British adults aged 18+, 1st – 3rd April 2022

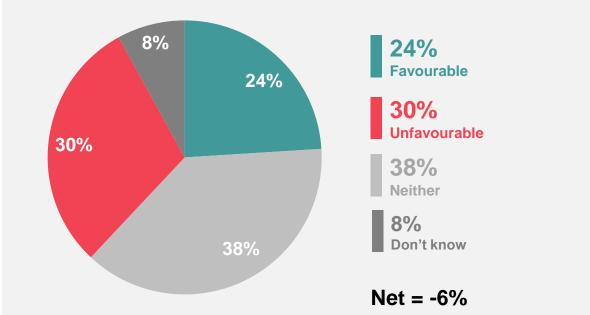




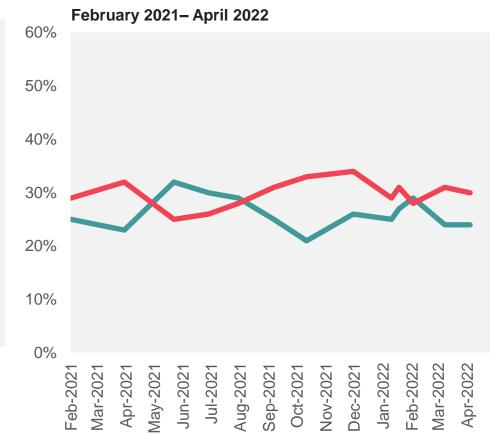
The Green Party: Favourability

To what extent, if at all, do you have a favourable or unfavourable opinion of the following politicians and political parties? The Green Party





Base: 1,137 Online British adults aged 18+, 1st – 3rd April 2022



30% **Unfavourable**

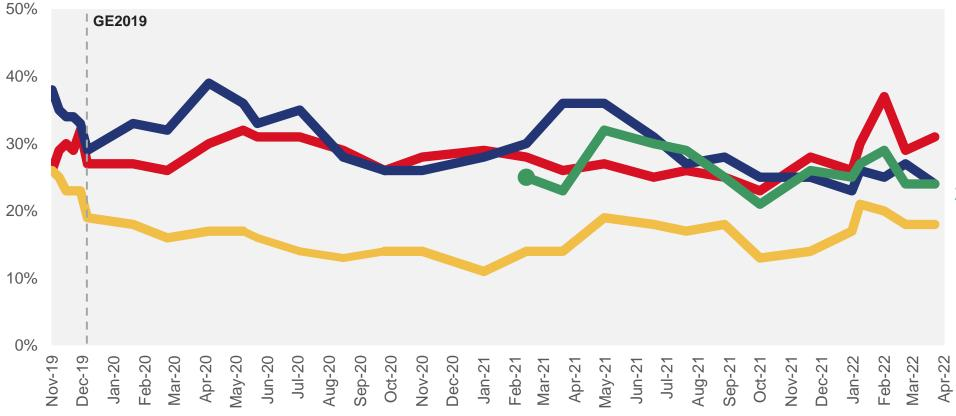
24% **Favourable**



Political parties: Favourability

To what extent, if at all, do you have a favourable or unfavourable opinion of the following politicians and political parties?





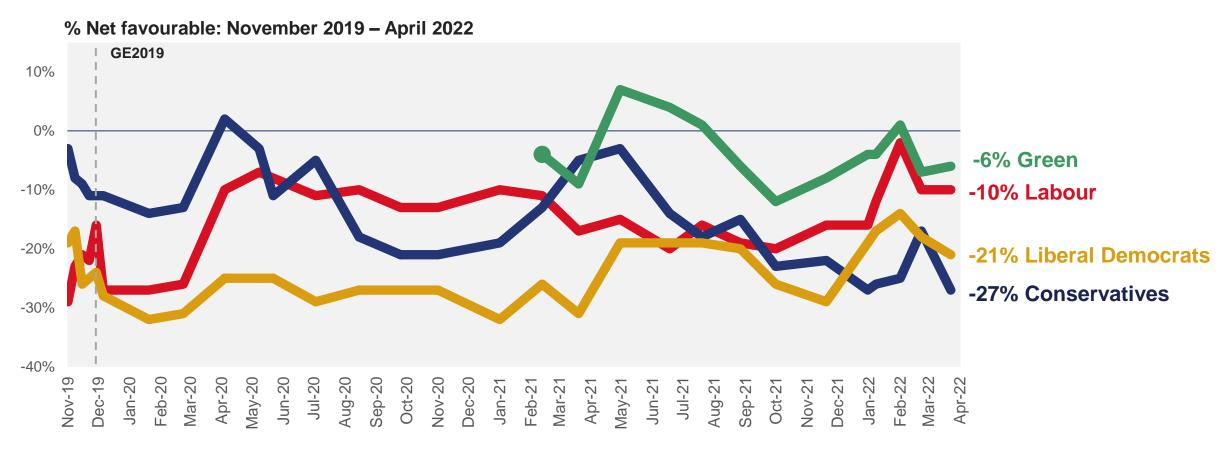
31% Labour 24% Conservatives 24% Green Party 18% Liberal Democrats

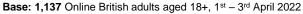
Base: 1,137 Online British adults aged 18+, 1st - 3rd April 2022



Political parties: Net favourability

To what extent, if at all, do you have a favourable or unfavourable opinion of the following politicians and political parties?







DIRECTION OF THE COUNTRY

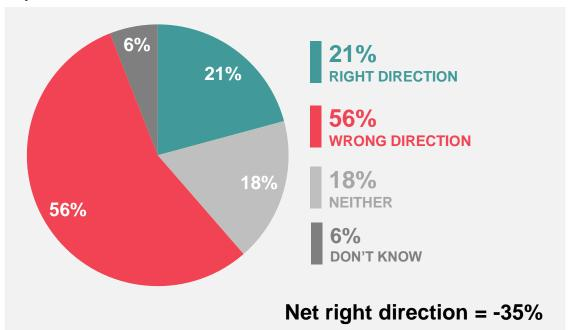
April 2022



Direction of the country

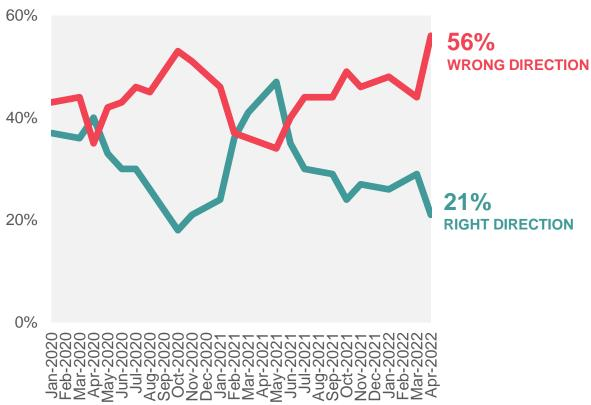
Generally speaking, do you think things in Great Britain are heading in the right direction or wrong direction?

April 2022



Base: 1,137 Online British adults aged 18+, 1st - 3rd April 2022

January 2020 – April 2022

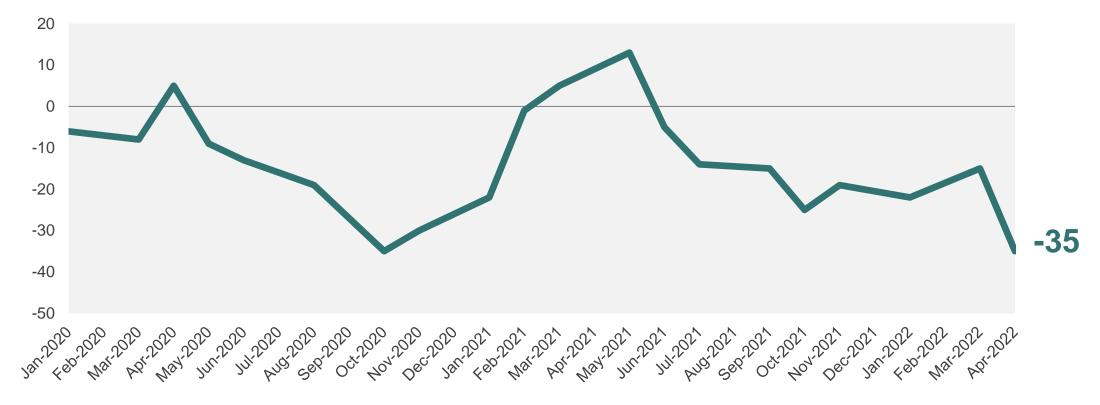




Direction of the country: January 2020 – January 2022

Generally speaking, do you think things in Great Britain are heading in the right direction or wrong direction?

Net right direction

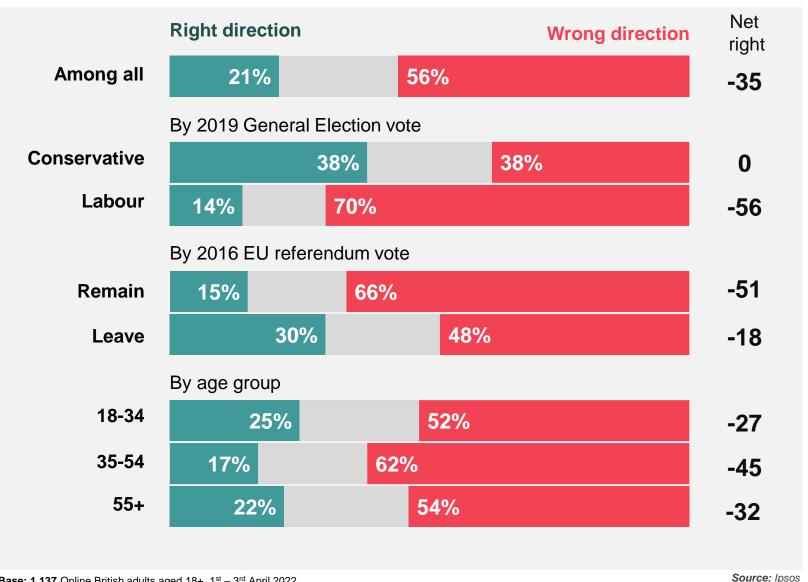


Base: 1,137 Online British adults aged 18+, 1st – 3rd April 2022



Direction of the country

Generally speaking, do you think things in Great Britain are heading in the right direction or wrong direction?



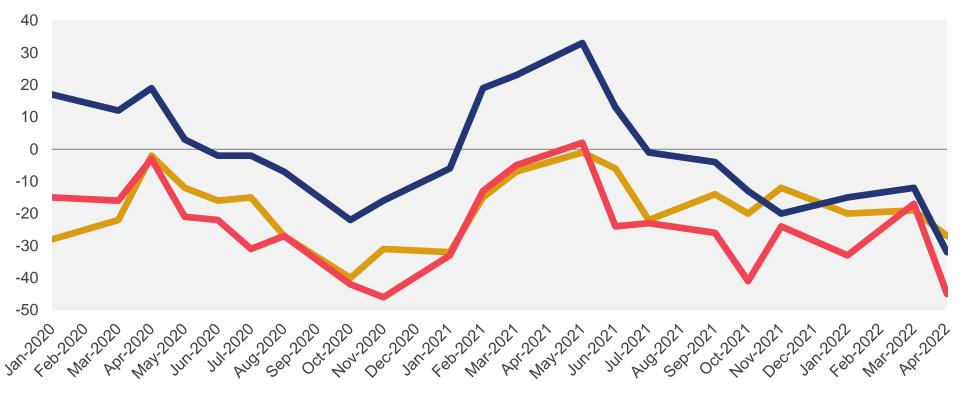
Base: 1,137 Online British adults aged 18+, 1st – 3rd April 2022. Including 2019 Conservative voters (332) and 2019 Labour voters (302). Remain voters (497) and Leave voters (367). Plus those aged 18-34 (360), 35-54 (402), 55-75+ (375)



Direction of the country: By age group

Generally speaking, do you think things in Great Britain are heading in the right direction or wrong direction?

Net right direction: January 2020 – April 2022



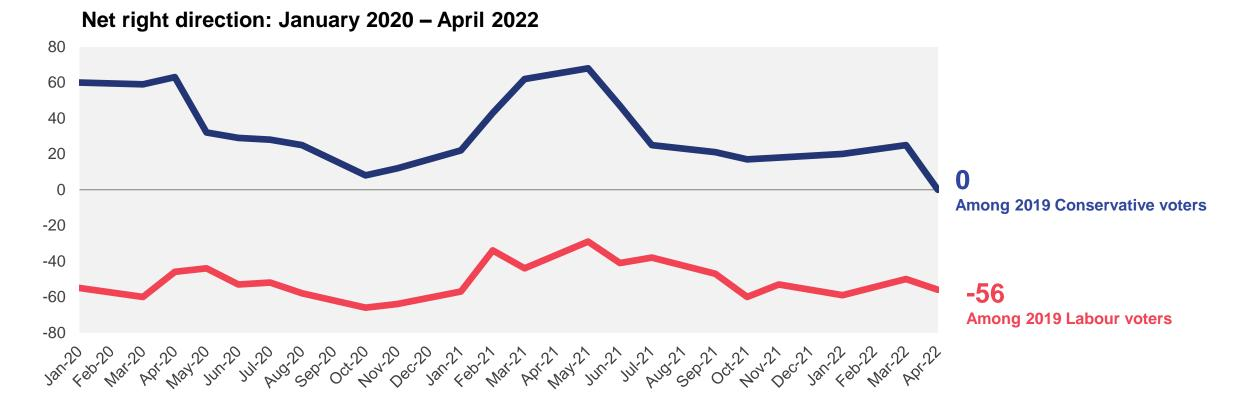
-27
Among those aged 18-34
-32
Among those aged 55+
-45
Among those aged 35-54

Base: 1,137 Online British adults aged 18+, 1st - 3rd April 2022. Including those aged 18-34 (360), 35-54 (402), 55-75+ (375)



Direction of the country: By 2019 General Election Vote

Generally speaking, do you think things in Great Britain are heading in the right direction or wrong direction?



Base: 1,137 Online British adults aged 18+, 1st - 3rd April 2022. Including 2019 Conservative voters (332) and 2019 Labour voters (302).

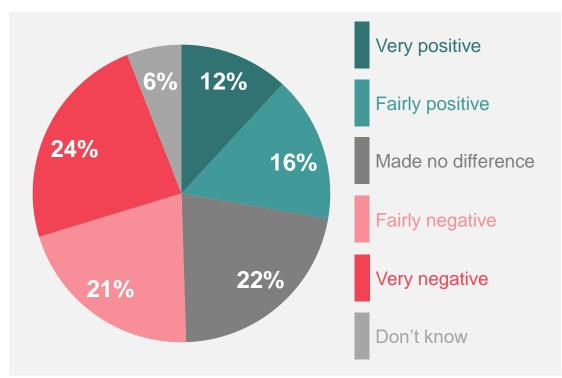




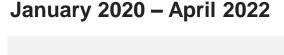
Impact of the UK's decision to leave the European Union

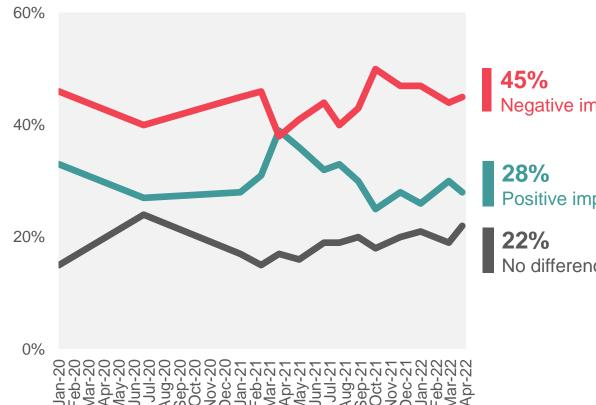
Overall, do you think the UK's decision to leave the European Union has had a positive or negative impact on the country, or has it made no difference?

April 2022



Base: 1,137 Online British adults aged 18+, 1st - 3rd April 2022

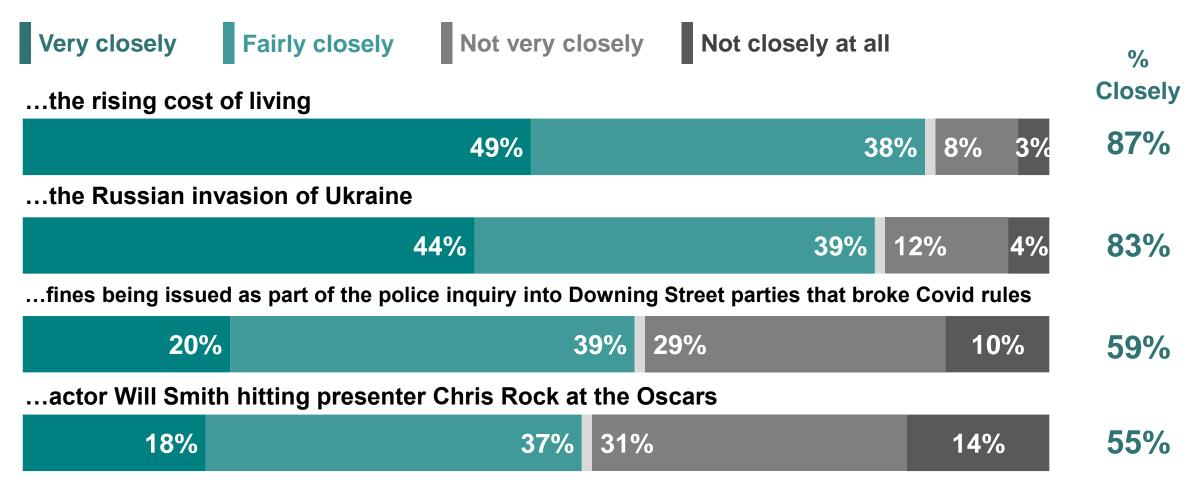






How closely have you followed these stories?

How closely, if at all, have you been following stories about...?



Base: 1,137 Online British adults aged 18+, 1st – 3rd April 2022



Should Boris Johnson resign if issued a Fixed Penalty notice?

As you may be aware, it has been revealed that the Metropolitan Police will issue 20 Fixed Penalty Notices as part of the police inquiry into Downing Street Parties that broke Covid rules. Fixed penalty notices are a sanction for breaking the law, and mean a fine, which needs to be paid within 28 days, or contested.

If Prime Minister, Boris Johnson is issued with a Fixed Penalty notice for breaking Covid rules, to what extent, if at all, would you support or oppose Boris Johnson resigning as Prime Minister?

Tend to / strongly oppose Strongly / tend to support Among all 52% 22% **Among 2019 Conservative voters** 30% 40% **Among 2019 Labour voters** 74% 13%

Base: 1,137 Online British adults aged 18+, 1st - 3rd April 2022. Including 2019 Conservative voters (332) and 2019 Labour voters (302).



lpsos UK

Political Pulse April 2022

For more information

Gideon Skinner Research Director gideon.skinner@ipsos.com

Keiran Pedley Research Director keiran.pedley@ipsos.com Cameron Garrett
Research Manager
cameron.garrett@ipsos.com

Ben Roff Research Executive ben.roff@ipsos.com

