HOW THE WORLD SEES THE METAVERSE AND EXTENDED REALITY

A 29-country Global Advisor survey

May 2022

For more information: https://www.ipsos.com/en/global-advisor-metaverse-extended-reality-may-2022

GAME CHANGERS



SUMMARY OF FINDINGS

On average across 29 countries...



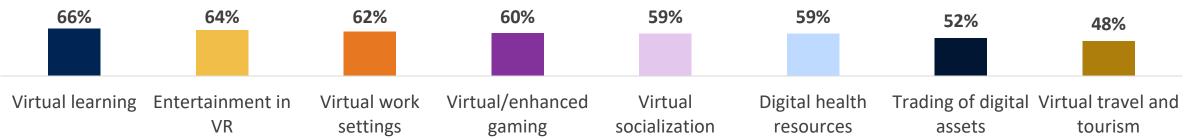
say they are familiar with the metaverse



have positive feelings about engaging with XR in daily life



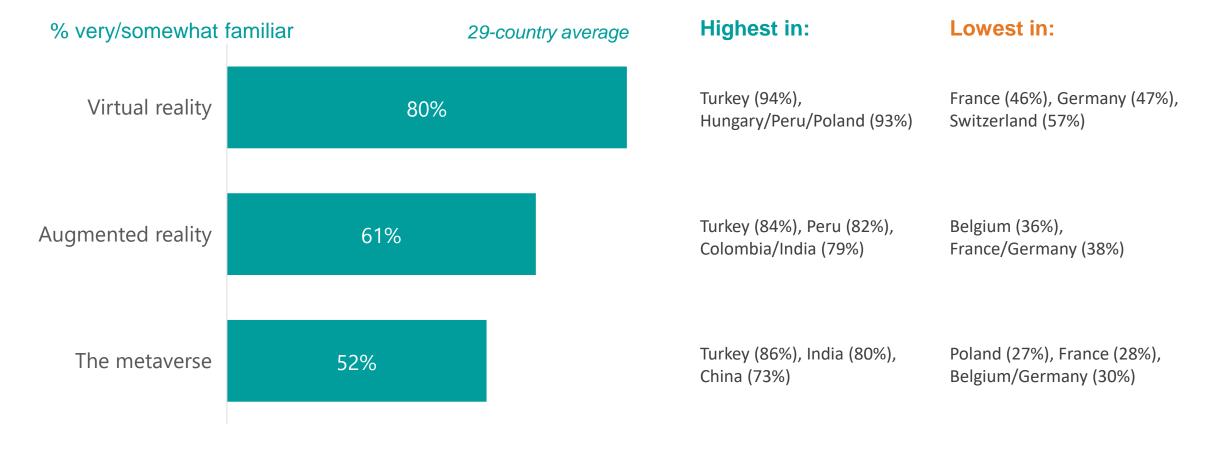
Between half and two-thirds expect various types of metaverse apps using XR to significantly change people's lives in the next 10 years





FAMILIARITY ACROSS THE WORLD

Q. How familiar are you with each of these concepts?





FAMILIARITY BY COUNTRY

Q. How familiar are you with each of these concepts?

	Global Country Average	Argentina	Australia	Belgium	Brazil	Canada	Chile	China	Colombia	France	Germany	Great Britain	Hungary	India	Italy	Japan	Malaysia	Mexico	Netherlands	Peru	Poland	Saudi Arabia	Singapore	South Africa	South Korea	Spain	Sweden	Switzerland	Turkey	United States
Virtual reality	80%	88%	80%	64%	84%	74%	89%	88%	92%	46%	47%	73%	93%	89%	84%	67%	73%	85%	75%	93%	93%	86%	77%	87%	77%	85%	82%	57%	94%	86%
Augmented reality	61%	68%	51%	36%	73%	43%	71%	73%	79%	38%	38%	52%	75%	79%	66%	43%	49%	74%	41%	82%	67%	75%	63%	51%	70%	77%	55%	46%	84%	63%
The metaverse	52%	51%	44%	30%	63%	37%	44%	73%	63%	28%	30%	45%	51%	80%	58%	46%	54%	61%	31%	62%	27%	60%	58%	51%	71%	63%	38%	35%	86%	59%

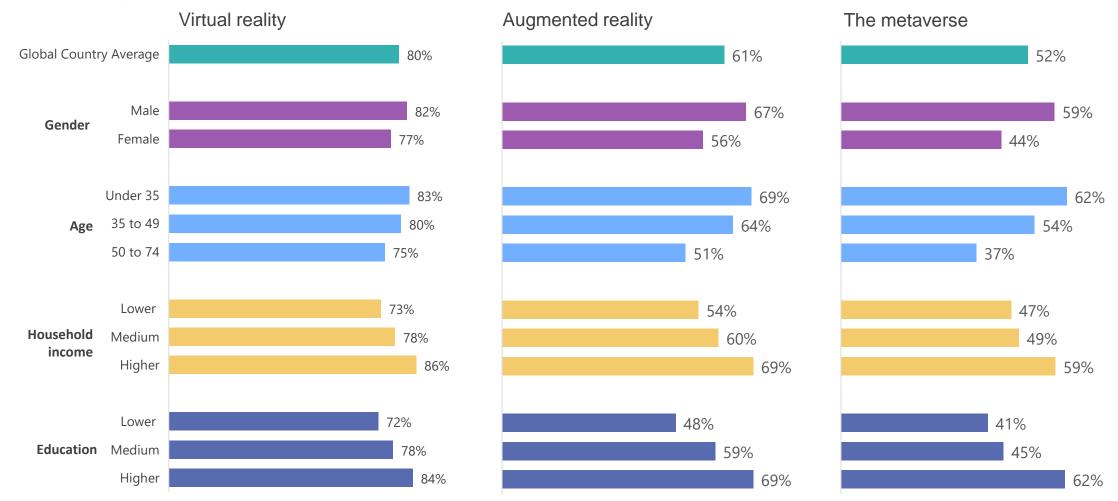


Base: 21,005 online adults under the age of 75 across 29 countries, interviewed April 22-May 6, 2022
The "Global Country Average" reflects the average result for all the countries and markets where the survey was conducted. It has not been adjusted to the population size of each country or market and is not intended to suggest a total result. The samples in Brazil, Chile, China, Colombia, India, Malaysia, Mexico, Peru, Saudi Arabia, Singapore, South Africa, and Turkey are more urban, more educated, and/or more affluent than the general population.





Q. How familiar are you with each of these concepts?

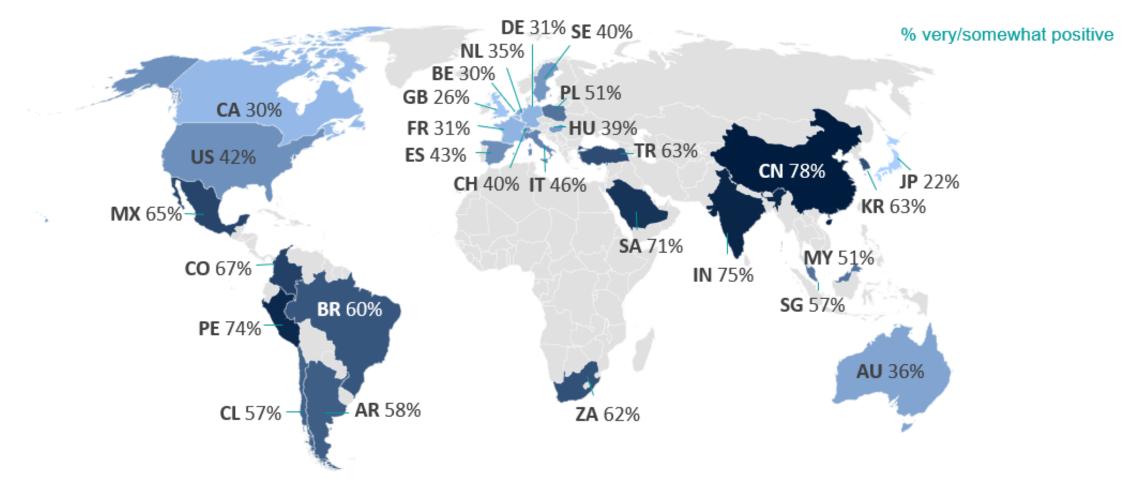


Base: 21,005 online adults under the age of 75 across 29 countries, interviewed April 22-May 6, 2022



OPINION OF EXTENDED REALITY

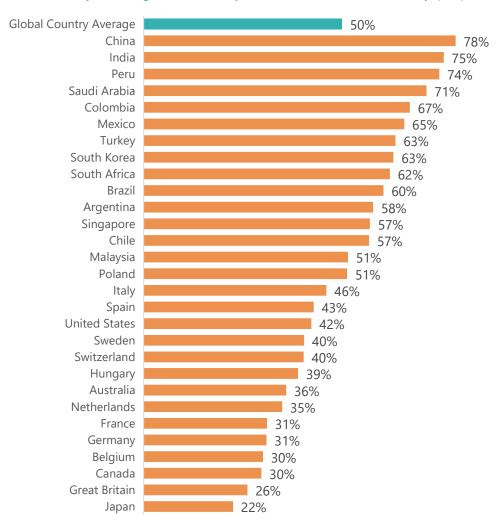
Q. Virtual reality and augmented reality are forms of extended reality (XR). How would you describe your feelings about the possibility of engaging with it in your daily life?

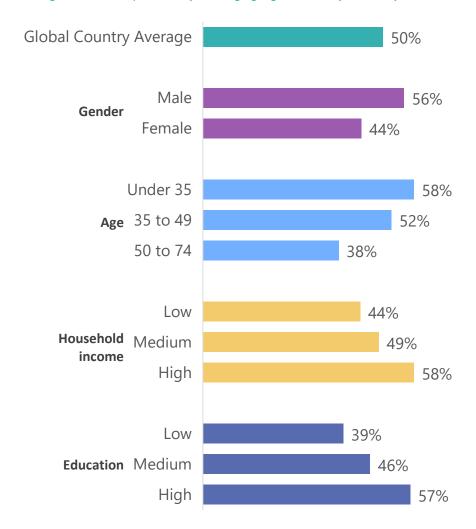


Base: 21,005 online adults under the age of 75 across 29 countries, interviewed April 22-May 6, 2022
The "Global Country Average" reflects the average result for all the countries and markets where the survey was conducted. It has not been adjusted to the population size of each country or market and is not intended to suggest a total result.
The samples in Brazil, Chile, China, Colombia, India, Malaysia, Mexico, Peru, Saudi Arabia, Singapore, South Africa, and Turkey are more urban, more educated, and/or more affluent than the general population.



Q. Virtual reality and augmented reality are forms of extended reality (XR). How would you describe your feelings about the possibility of engaging with it in your daily life?





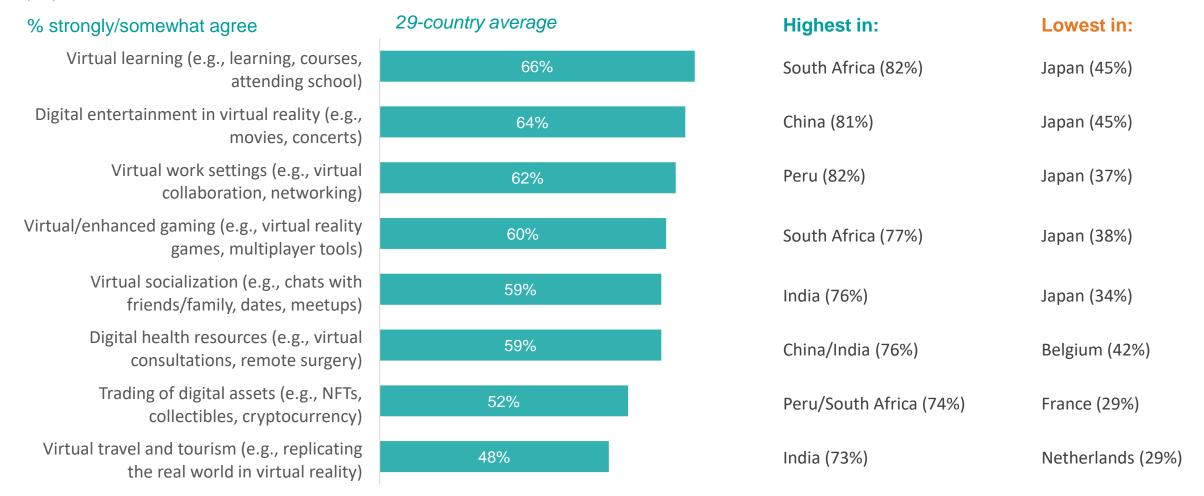
Base: 21,005 online adults under the age of 75 across 29 countries, interviewed April 22-May 6, 2022





HOW METAVERSE APPLICATIONS WILL IMPACT PEOPLE'S LIVES

Q. How much do you agree or disagree that, over the next 10 years, the development of the following metaverse applications using extended reality will significantly change the way people live?



Base: 21,005 online adults under the age of 75 across 29 countries, interviewed April 22-May 6, 2022



EXPECTED METAVERSE APPLICATIONS' IMPACT BY COUNTRY

Q. How much do you agree or disagree that, over the next 10 years, the development of the following metaverse applications using extended reality will significantly change the way people live?

% Strongly/somewhat agree

	Virtual learning (e.g., learning, courses, attending school)	Digital entertainment in virtual reality (e.g., movies, concerts)	Virtual work settings (e.g., virtual collaboration, networking)	Virtual/enhanced gaming (e.g., virtual reality games, multiplayer tools)	Virtual socialization (e.g., chats with friends/family, dates, meetups)	Digital health resources (e.g., virtual consultations, remote surgery)	Trading of digital assets (e.g., NFTs, collectibles, cryptocurrency)	Virtual travel and tourism (e.g., replicating the real world in virtual reality)
Global Country Average	66%	64%	62%	60%	59%	59%	52%	48%
Argentina	77%	79%	78%	69%	68%	67%	67%	49%
Australia	65%	60%	58%	56%	59%	61%	48%	44%
Belgium	55%	51%	44%	49%	45%	42%	37%	34%
Brazil	71%	73%	73%	71%	70%	67%	63%	54%
Canada	59%	54%	53%	53%	53%	52%	41%	38%
Chile	74%	72%	75%	63%	68%	69%	59%	53%
China	78%	81%	71%	72%	73%	76%	65%	67%
Colombia	80%	76%	80%	71%	73%	67%	69%	50%
France	46%	49%	41%	44%	39%	46%	29%	37%
Germany	51%	46%	46%	43%	44%	47%	36%	33%
Great Britain	53%	45%	46%	45%	45%	46%	30%	31%
Hungary	62%	62%	58%	57%	56%	47%	50%	43%
India	73%	72%	76%	71%	76%	76%	72%	73%
Italy	60%	55%	54%	49%	49%	56%	38%	43%
Japan	45%	45%	37%	38%	34%	45%	30%	35%
Malaysia	61%	57%	54%	56%	60%	56%	54%	50%
Mexico	75%	75%	74%	66%	66%	68%	65%	53%
Netherlands	56%	54%	48%	50%	40%	48%	32%	29%
Peru	78%	78%	82%	72%	75%	72%	74%	61%
Poland	62%	61%	57%	60%	58%	50%	57%	45%
Saudi Arabia	69%	67%	68%	64%	67%	63%	59%	61%
Singapore	72%	69%	73%	69%	69%	68%	61%	61%
South Africa	82%	78%	76%	77%	74%	69%	74%	66%
South Korea	73%	72%	68%	69%	55%	66%	59%	59%
Spain	63%	61%	55%	57%	54%	54%	45%	48%
Sweden	65%	61%	54%	54%	59%	54%	42%	32%
Switzerland	57%	50%	52%	52%	51%	50%	47%	34%
Turkey	71%	72%	68%	70%	66%	62%	69%	60%
United States	69%	65%	66%	63%	64%	61%	49%	50%

Base: 21,005 online adults under the age of 75 across 29 countries, interviewed April 22-May 6, 2022

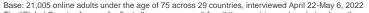


EXPECTED METAVERSE APPLICATIONS' IMPACT BY DEMOS

Q. How much do you agree or disagree that, over the next 10 years, the development of the following metaverse applications using extended reality will significantly change the way people live?

Strongly/somewhat agree

		learning, courses, attending school)	Digital entertainment in virtual reality (e.g., movies, concerts)	Virtual work settings (e.g., virtual collaboration, networking)	Virtual/enhanced gaming (e.g., virtual reality games, multiplayer tools)	Virtual socialization (e.g., chats with friends/family, dates, meetups)	remote surgery)	Trading of digital assets (e.g., NFTs, collectibles, cryptocurrency)	Virtual travel and tourism (e.g., replicating the real world in virtual reality)
	Global Country Average	66%	64%	62%	60%	59%	59%	52%	48%
Gender	Male	67%	66%	63%	63%	61%	62%	55%	51%
Gender	Female	64%	61%	60%	57%	57%	56%	50%	45%
	Under 35	66%	66%	64%	65%	62%	60%	58%	53%
Age	35 to 49	67%	65%	63%	62%	60%	60%	55%	49%
	50 to 74	63%	60%	57%	51%	54%	57%	44%	41%
Hawaahald	Lower	60%	56%	56%	53%	54%	53%	46%	45%
Household	Medium	65%	62%	61%	58%	58%	58%	51%	48%
Income	Higher	72%	71%	68%	67%	65%	66%	60%	53%
		,							
	Lower	58%	55%	51%	52%	52%	49%	44%	41%
Education	Medium	63%	61%	60%	57%	57%	56%	50%	45%
	Higher	71%	69%	68%	65%	63%	65%	59%	53%



The "Global Country Average" reflects the average result for all the countries and markets where the survey was conducted. It has not been adjusted to the population size of each country or market and is not intended to suggest a total result. The samples in Brazil, Chile, China, Colombia, India, Malaysia, Mexico, Peru, Saudi Arabia, Singapore, South Africa, and Turkey are more urban, more educated, and/or more affluent than the general population.



Methodology

These are the findings of a 29-country Ipsos survey conducted April 22 – May 6, 2022, among 21,005 adults aged 18-74 in the United States, Canada, Malaysia, South Africa, and Turkey, 21-74 in Singapore, and 16-74 in 23 other countries, via Ipsos's Global Advisor online survey platform.

Each country's sample consists of ca. 1,000 individuals in each of Australia, Brazil, Canada, China (mainland), France, Germany, Great Britain, Italy, Japan, Spain, and the U.S. and ca. 500 individuals in each of Argentina, Belgium, Chile, Colombia, Hungary, India, Malaysia, Mexico, the Netherlands, Peru, Poland, Saudi Arabia, Singapore, South Africa, South Korea, Sweden, Switzerland, and Turkey.

The samples in Argentina, Australia, Belgium, Canada, France, Germany, Great Britain, Hungary, Italy, Japan, the Netherlands, Poland, South Korea, Spain, Sweden, Switzerland, and the U.S. can be taken as representative of these countries' general adult population under the age of 75.

The samples in Brazil, Chile, China, Colombia, India, Malaysia, Mexico, Peru, Saudi Arabia, Singapore, South Africa, and Turkey are more urban, more educated, and/or more affluent than the general population. The survey results for these markets should be viewed as reflecting the views of the more "connected" segment of their population.

The data is weighted so that each market's sample composition best reflects the demographic profile of the adult population according to the most recent census data.

The Global average reflects the average result of all the countries and markets where the survey was conducted that year. It has not been adjusted to the population size of each country or market and is not intended to suggest a total result.

Where results do not sum to 100 or the 'difference' appears to be +/-1 more/less than the actual, this may be due to rounding, multiple responses or the exclusion of don't knows or not stated responses.

The precision of Ipsos online polls is calculated using a credibility interval with a poll of 1,000 accurate to +/- 3.8 percentage points and of 500 accurate to +/- 5.4 percentage points. For more information on Ipsos's use of credibility intervals, please visit the Ipsos website.

The publication of these findings abides by local rules and regulations.



ABOUT IPSOS

Ipsos is the third largest market research company in the world, present in 90 markets and employing more than 18,000 people.

Our research professionals, analysts and scientists have built unique multi-specialist capabilities that provide powerful insights into the actions, opinions and motivations of citizens, consumers, patients, customers or employees. Our 75 business solutions are based on primary data coming from our surveys, social media monitoring, and qualitative or observational techniques.

"Game Changers" – our tagline – summarises our ambition to help our 5,000 clients to navigate more easily our deeply changing world.

Founded in France in 1975, Ipsos is listed on the Euronext Paris since July 1st, 1999. The company is part of the SBF 120 and the Mid-60 index and is eligible for the Deferred Settlement Service (SRD).

ISIN code FR0000073298, Reuters ISOS.PA, Bloomberg IPS:FP www.ipsos.com

GAME CHANGERS

In our world of rapid change, the need for reliable information to make confident decisions has never been greater.

At Ipsos we believe our clients need more than a data supplier, they need a partner who can produce accurate and relevant information and turn it into actionable truth.

This is why our passionately curious experts not only provide the most precise measurement, but shape it to provide True Understanding of Society, Markets and People.

To do this we use the best of science, technology and know-how and apply the principles of security, simplicity, speed and substance to everything we do.

So that our clients can act faster, smarter and bolder. Ultimately, success comes down to a simple truth: You act better when you are sure.

