SCOTTISH POLITICAL MONITOR

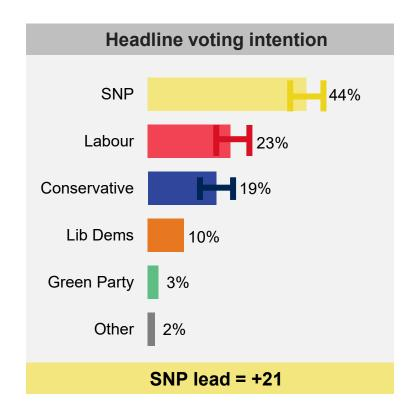
May 2022

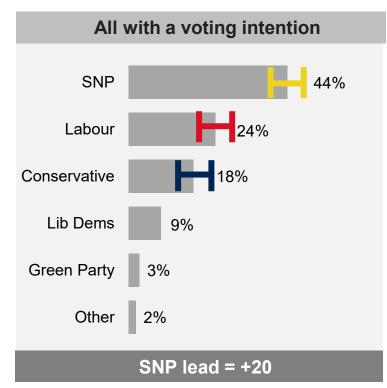




Westminster Voting Intention: May 2022

How would you vote if there were a General Election tomorrow?







Base: 1,000 Scottish adults 18+, 23 – 29 May 2022; Headline voting intention: all expressing a voting intention and at least 9/10 likely to vote and usually/always vote/it depends (689); All with a voting intention: all expressing a voting intention (855). Margin of error is displayed at +/- 4%. All polls are subject to a wide range of potential sources of error. On the basis of the historical record of the polls at recent general elections, there is a 9 in 10 chance that the true value of a party's support lies within 4 points of the estimates provided by this poll, and a 2 in 3 chance that they lie within 2 points. This is especially important to keep in mind when calculating party lead figures.

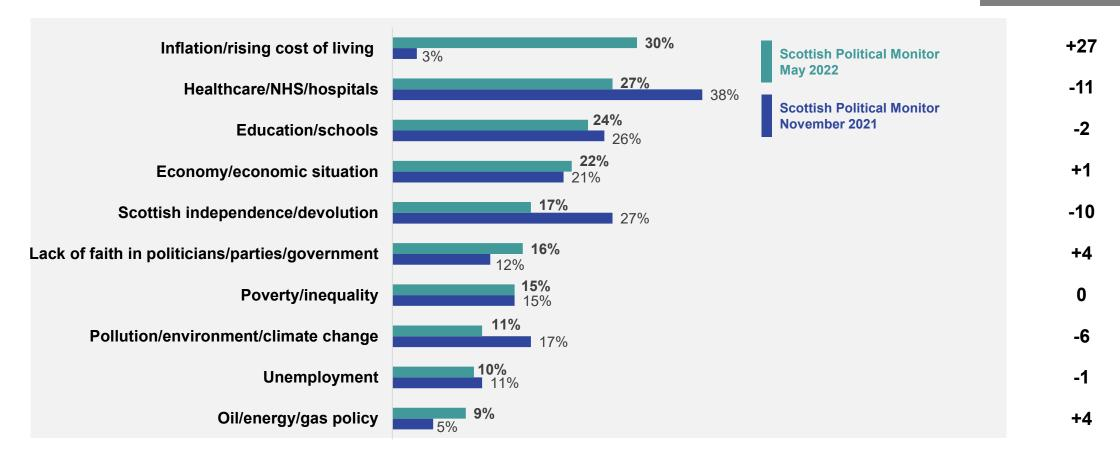


Issues facing Scotland today

What do you see as the most important issue/issues facing Scotland today?

Only the top 10 issues are shown here. For the full list of issues, see the data tables on the Ipsos website.

CHANGE SINCE NOV 2021

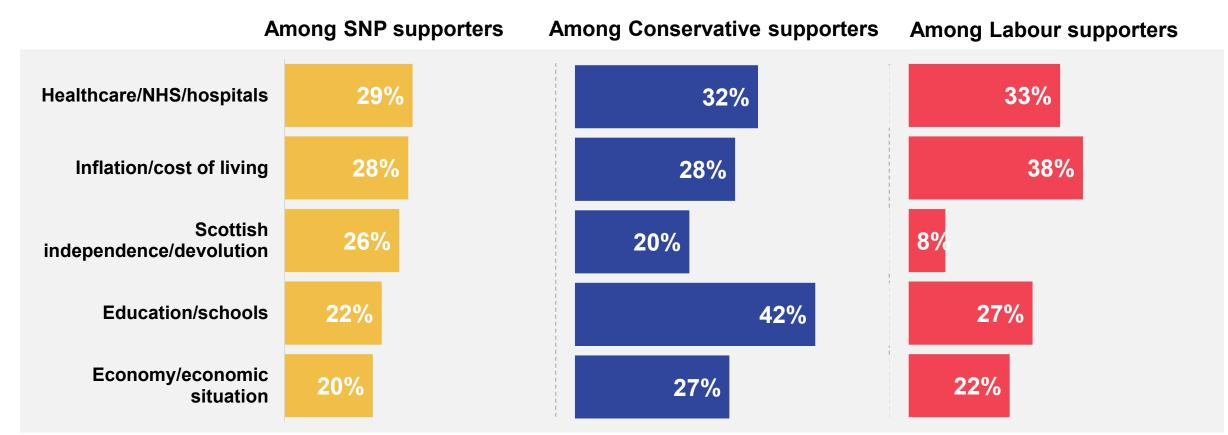


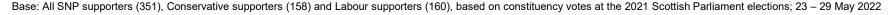


Issues facing Scotland today

Top five issues by party vote

What do you see as the most important issue/issues facing Scotland today?







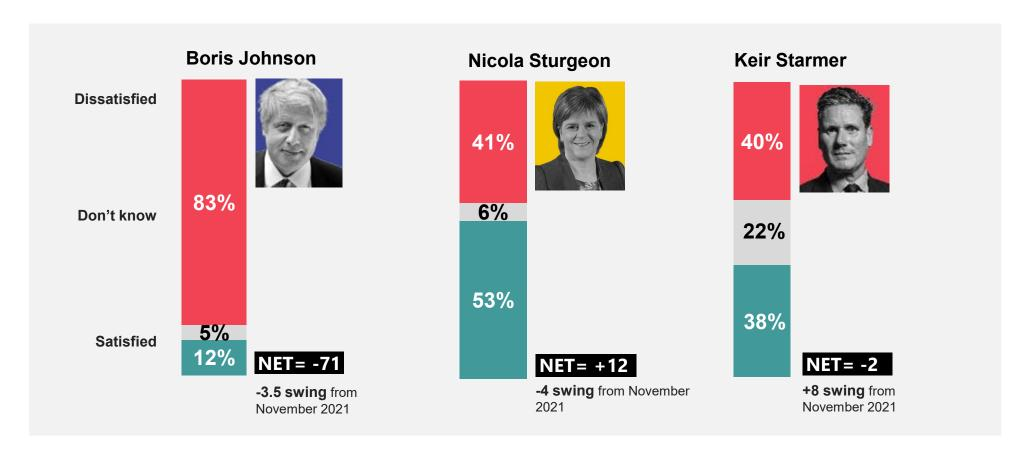
PARTY LEADERS





Satisfaction with leaders and opposition

Are you satisfied or dissatisfied with the way.... is doing his/her job... as Prime Minister/First Minister/leader of the UK Labour Party?



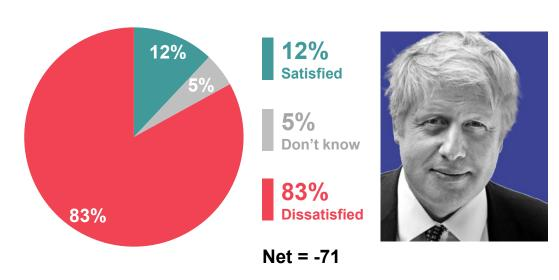
Base: 1,000 Scottish adults aged 16+, 23 – 29 May 2022



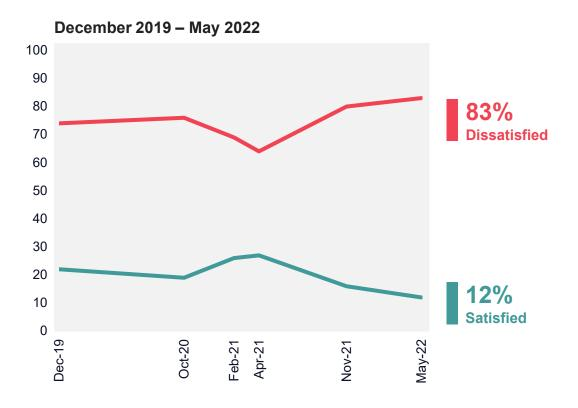
Boris Johnson: satisfaction trends

Are you satisfied or dissatisfied with the way Boris Johnson is doing his job as Prime Minister?

May 2022



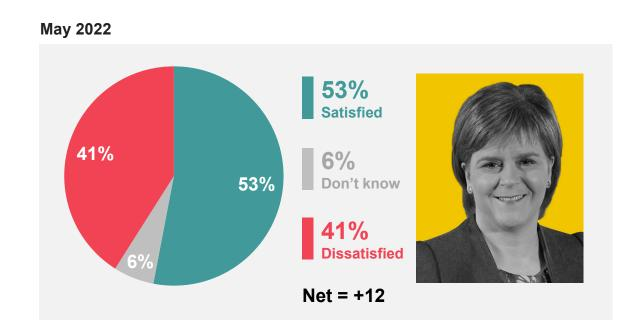
Base: 1,000 Scottish adults aged 16+, 23 - 29 May 2022



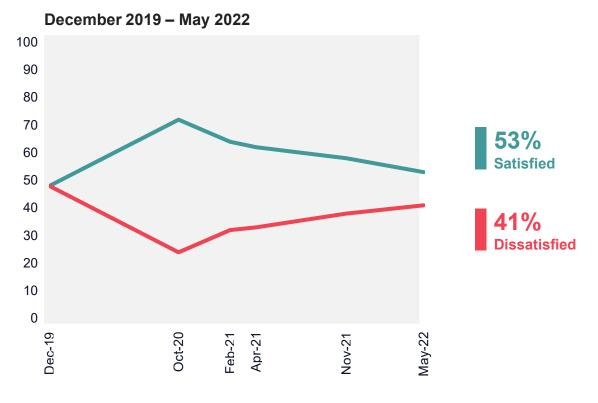


Nicola Sturgeon: satisfaction trends

Are you satisfied or dissatisfied with the way Nicola Sturgeon is doing her job as First Minister?



Base: 1,000 Scottish adults aged 16+, 23 - 29 May 2022

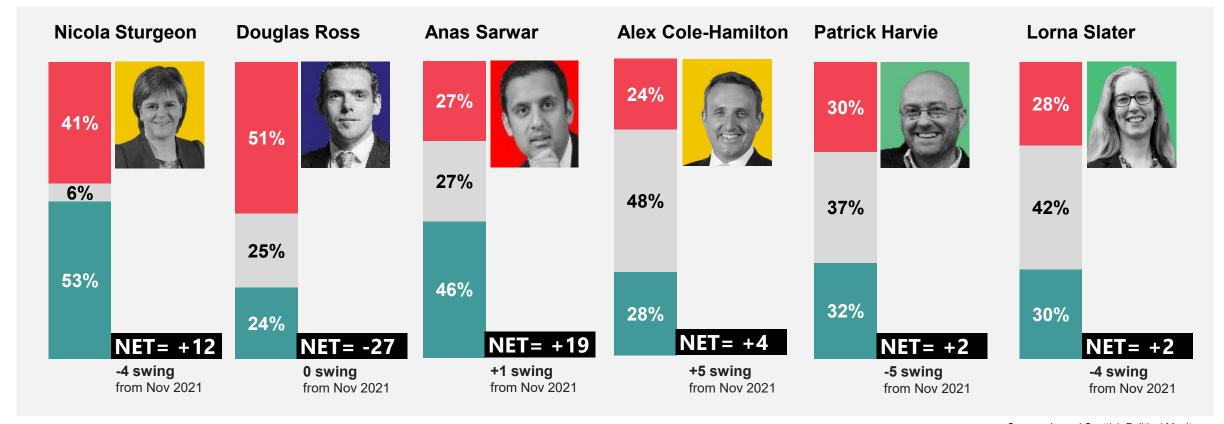






Satisfaction with party leaders

Are you satisfied or dissatisfied with the way... is doing his/her job... as First Minister of Scotland/ leader of the Scottish Conservative and Unionist Party/ Scottish Labour Party/ Scottish Liberal Democrats/ co-leader of the Scottish Green Party?



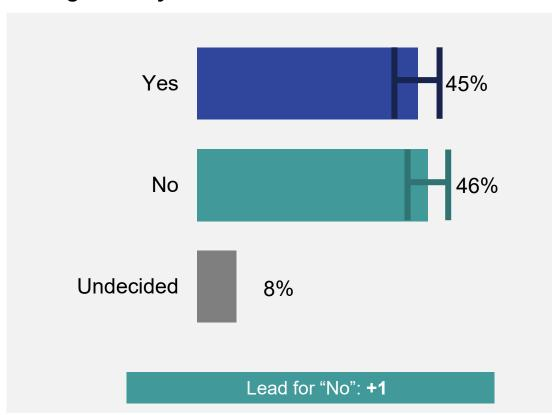




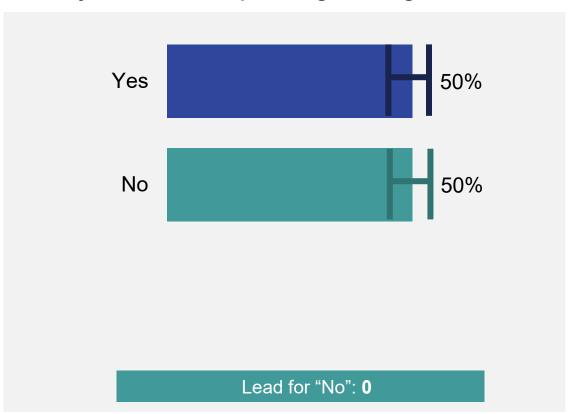
Support for Scottish independence: May 2022

If a referendum were held tomorrow about Scotland's constitutional future, how would you vote in response to the following question: Should Scotland be an independent country?

Among all likely to vote



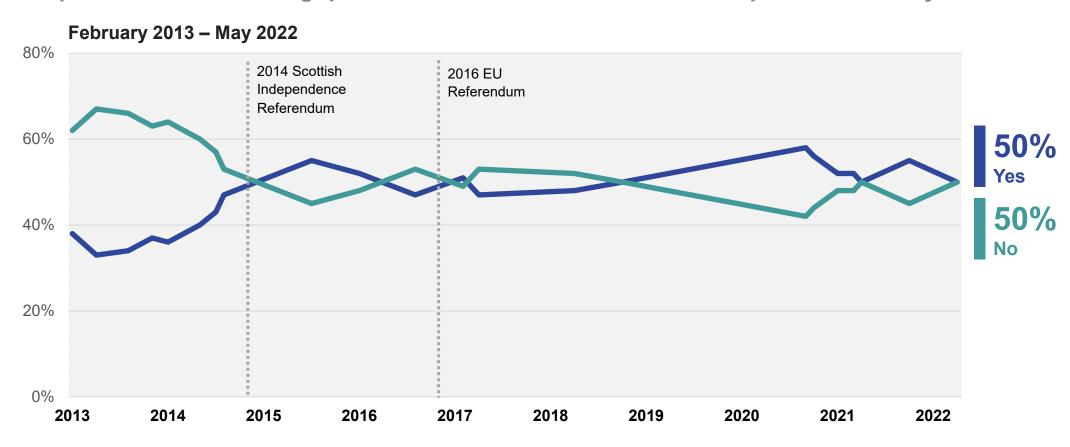
All likely to vote and expressing a voting intention



Base: All Scottish adults aged 16+ who are at least 9/10 likely to vote in a Scottish independence referendum (829); All Scottish adults 16+ who are at least 9/10 likely to vote in a Scottish independence referendum and expressing a voting intention (759), 23 – 29 May 2022. Margin of error is displayed at +/- 4%.

Support for Scottish independence: Change over time

If a referendum were held tomorrow about Scotland's constitutional future, how would you vote in response to the following question: Should Scotland be an independent country?

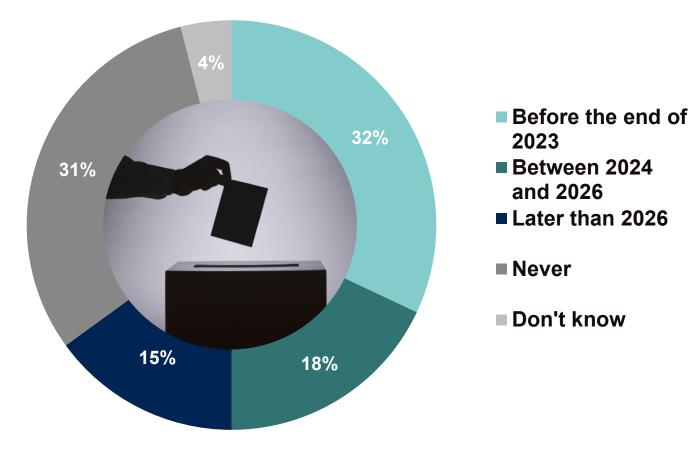


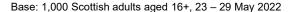
Base: c.750 Scottish adults aged 16+ per wave. Based on all likely to vote, excluding undecideds/don't knows



Independence referendum timing

When, if at all, do you think there should be another referendum on Scottish independence?



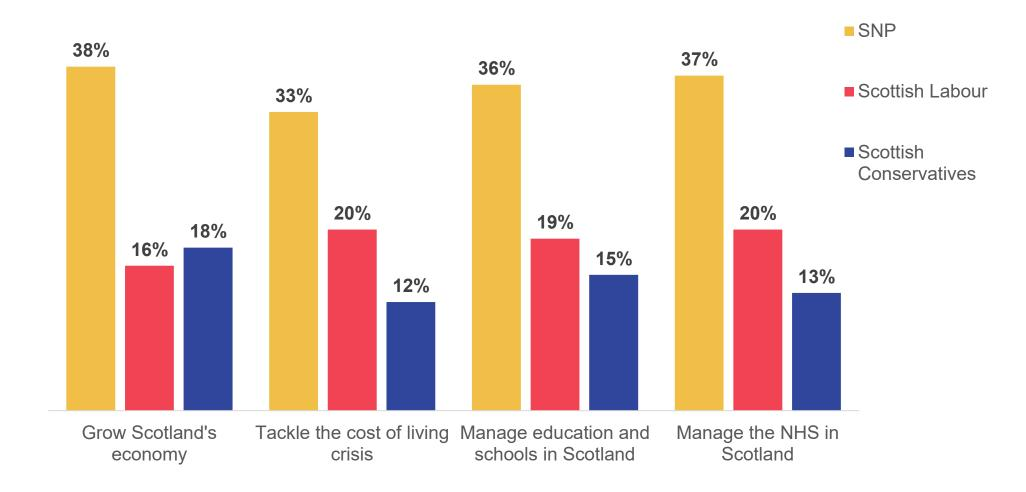






Trust in parties, by issue

Which party, if any, do you trust most to....?



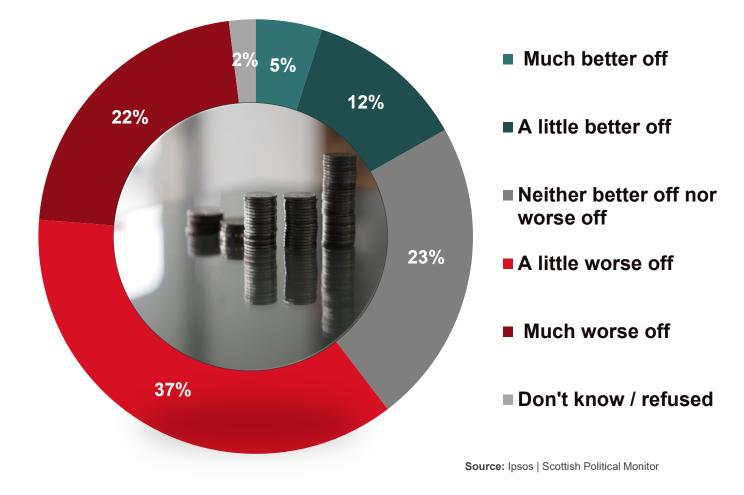
Base: 1,000 Scottish adults 16+, 23-29 May 2022



Changes in living standards compared to a year ago

Thinking about your own standard of living compared with a year ago in May 2021, would you

say you are now...

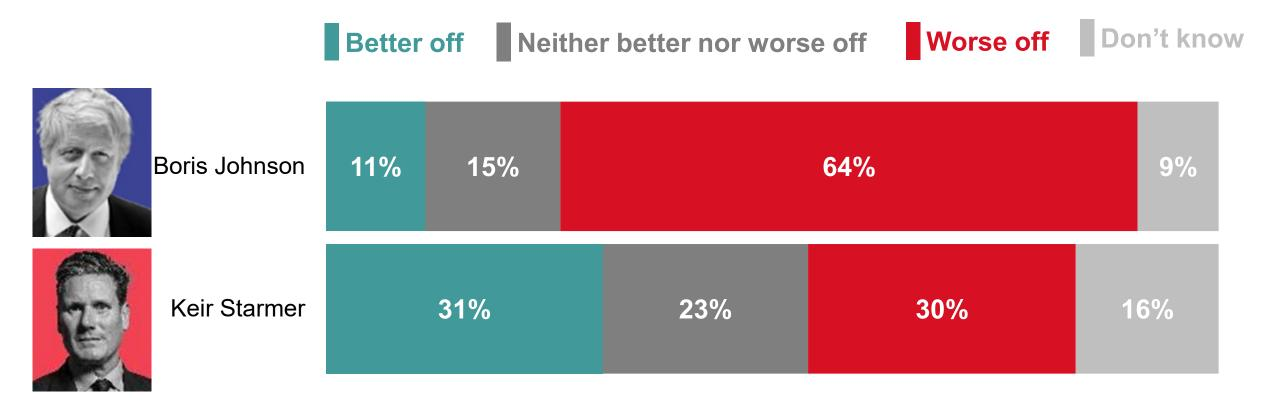


Base: 1,000 Scottish adults, 16+, 23-29 May 2022



Expected living standards under a Conservative or Labour Government

And do you think you will be better or worse off, if either, in the future...



Base: 1,000 Scottish adults 16+, 23-29 May 2022



Technical note

lpsos interviewed a representative sample of 1,000 adults aged 16+ across Scotland. Interviews were conducted by telephone: 23 – 29 May 2022. Data are weighted by age, sex, region, working status, education and country of birth to match the profile of the population.

Where percentages do not sum to 100 this may be due to computer rounding, the exclusion of "don't know" categories, or multiple answers. An asterisk (*) denotes any value of less than half a per cent.



psos

Scottish Political Monitor 2022

For more information

Emily Gray
Managing Director, Ipsos Scotland
Emily.Gray@ipsos.com

Rachel Ormston
Research Director, Ipsos Scotland
Rachel.Ormston@ipsos.com

Stefania Pagani Senior Research Executive, Ipsos Scotland Stefania.Pagani@ipsos.com

Tom Coyle Graduate Research Executive, Ipsos Scotland Tom.Coyle@ipsos.com

