

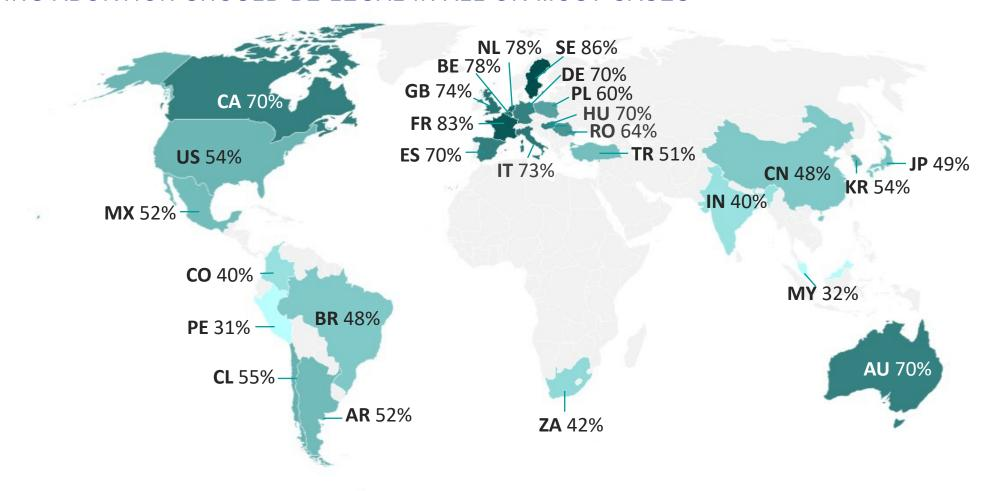
SUMMARY OF FINDINGS

Should abortion be legal	27-country Yes	average No	Yes highest in:	No highest in:
in all or most cases	59%	26%	Sweden (86%)	India (49%)
if the pregnancy threatens the woman's life or health	80%	9%	Sweden (91%)	Malaysia (20%)
if the pregnancy is the result of a rape	76%	13%	Belgium (90%) Sweden (90%)	Malaysia (40%)
if the baby is likely to be born with severe disabilities or health problems	67%	17%	France (85%)	Malaysia (36%)
for any woman in the first 6 weeks of a pregnancy	62%	21%	Sweden (80%)	Peru (43%)
for any woman in the first 14 weeks of a pregnancy	45%	34%	Sweden (70%)	Peru (66%)
for any woman in the first 20 weeks of a pregnancy	27%	47%	Sweden (44%)	Peru (75%)

Ipsos

SUPPORT FOR ABORTION LEGALITY

% SAYING ABORTION SHOULD BE LEGAL IN ALL OR MOST CASES



Base: 20, 523 online adults across 27 countries



SUPPORT FOR ABORTION LEGALITY

Total %

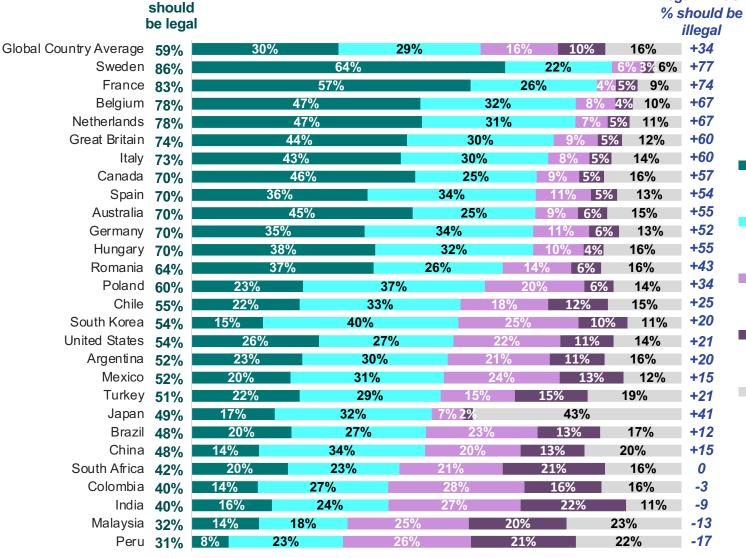
BY COUNTRY

Q. Thinking of abortion, which of the following is closest to your personal opinion?

Abortion should be...

Base: 20, 523 online adults across 27 countries The "Global Country Average" reflects the average result for all the countries and markets where the survey was conducted. It has not been adjusted to the population size of each country or market and is not intended to suggest a total result.

The samples in Brazil, Chile, China (mainland), Colombia, India, Malaysia, Mexico, Peru, South Africa, and Turkey are more urban, more educated, and/or more affluent than the general population.



Legal in all cases

Net support: % should be

legal minus

Legal in most cases

Illegal in most cases

■ Illegal in all cases

Don't know/Prefer not to say

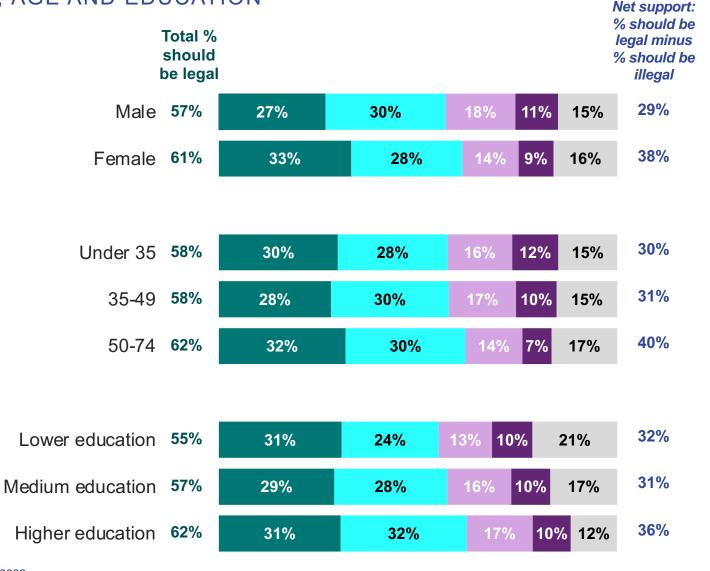


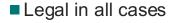
SUPPORT FOR ABORTION LEGALITY

GLOBALLY BY GENDER, AGE AND EDUCATION

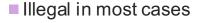
Q. Thinking of abortion, which of the following is closest to your personal opinion?

Abortion should be...









■ Illegal in all cases

Don't know/Prefer not to say

The "Global Country Average" reflects the average result for all the countries and markets where the survey was conducted. It has not been adjusted to the population size of each country or market

Base: 20, 523 online adults across 27 countries

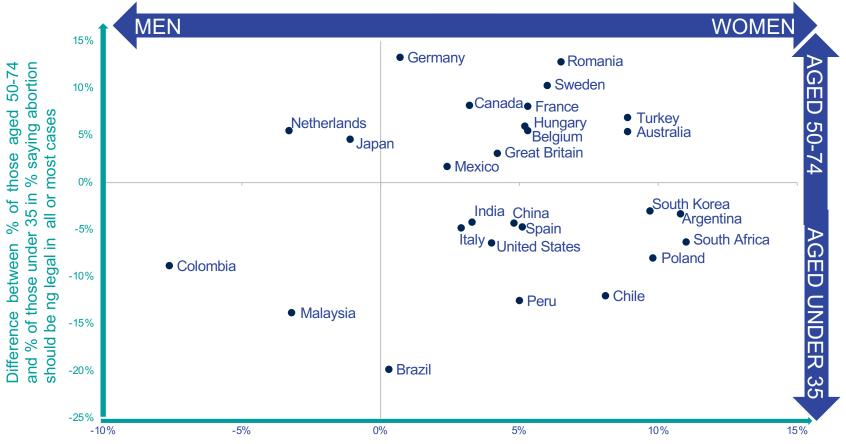
and is not intended to suggest a total result.

The samples in Brazil, Chile, China (mainland), Colombia, India. Malaysia, Mexico, Peru, South Africa, and Turkey are more urban, more educated, and/or more affluent than the general population.



AGE AND GENDER SKEWS IN LEGAL ABORTION SUPPORT

Who is more likely to say abortion should be legal in all or most cases:



Difference between % of females and % of males saying abortion should be legal in all or most cases

Support for abortion skews strongly higher among:

Women in South Africa, Argentina, South Korea, Poland (10+ ppts higher than among men)

Younger adults in Brazil, Malaysia, Peru, Chile (10+ ppts higher among those under 35 than among those aged 50-74)

Older adults in Germany, Romania, Sweden (10+ ppts higher among those aged 50-74 than those under 35)



TRENDS IN SUPPORT FOR LEGAL STATUS OF ABORTION BY COUNTRY SINCE 2014

Base: 20, 523 online adults across 27 countries
The "Global Country Average" reflects the average result for all
the countries and markets where the survey was conducted. It has
not been adjusted to the population size of each country or market

and is not intended to suggest a total result.
The samples in Brazil, Chile, China (mainland), Colombia, India,
Malaysia, Mexico, Peru, South Africa, and Turkey are more urban,
more educated, and/or more affluent than the general population.

	"legal in all										
Total % "abortion should be"	cases" or	"permitted whenever a woman decides she wants one" or "permitted in certrain									
. Ctal 70 abortion circuit boil	"legal in most cases"	circumstances, such as when a woman has been raped"									
Year	2022	2021	2020	2019	2018	2017	2016	2015	2014		
Global Country Average*	59	71	70	70	70	72	75	72	72		
Argentina	52	79	72	71	74	66	66	65	64		
Australia	70	76	78	75	74	77	77	75	77		
Belgium	78	79	87	87	83	87	90	85	85		
Brazil	48	64	53	61	57	50	57	52	53		
Canada	70	77	77	74	77	77	79	74	76		
Chile	55	73	68	-	71	75	73	71	65		
China	48										
Colombia	40	62	-	-	-	-	-	-	-		
France	83	81	84	86	84	86	90	88	90		
Germany	70	81	76	82	77	84	84	83	85		
Great Britain	74	80	83	84	76	82	86	84	85		
Hungary	70	79	78	78	81	84	83	77	79		
India	40	63	63	64	64	68	70	63	61		
Italy	73	77	70	73	73	71	74	74	73		
Japan	49	67	66	65	62	60	65	67	67		
Malaysia	32	30	24	28	27	-	-	-	-		
Mexico	52	59	64	62	59	57	58	49	51		
Netherlands	78	85	83	_	-	-	-	-	-		
Peru	31	53	48	50	53	49	53	-	-		
Poland	60	74	69	74	71	-	-	-	-		
Romania	64	71	-	-	-	-	-	-	-		
Russia	-	68	69	65	65	66	62	65	59		
South Africa	42	62	64	80	84	80	80	77	74		
South Korea	54	79	79	61	56	58	71	56	59		
Spain	70	80	83	84	80	83	86	86	88		
Sweden	86	88	88	84	88	87	93	87	91		
Turkey	51	56	56	58	64	63	72	68	71		
United States	54	66	64	68	68	68	69	68	64		



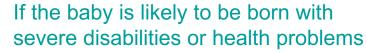
CIRCUMSTANCES WHEN ABORTION SHOULD BE LEGAL

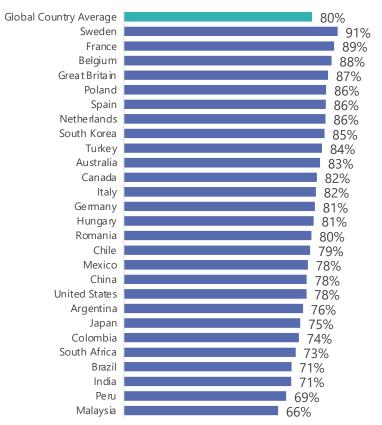
BY COUNTRY

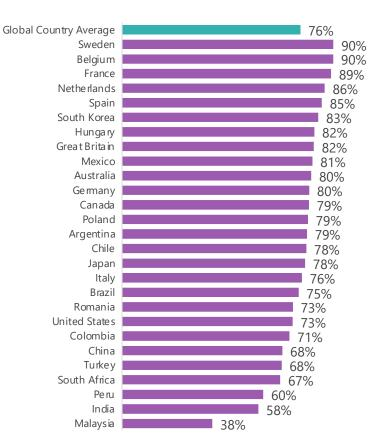
Q. Do you think abortion should be legal in the following circumstances... (% Yes among all adults)

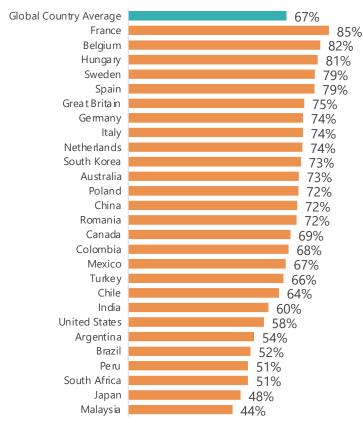
If the pregnancy threatens the woman's life or health

If the pregnancy is the result of a rape









Base: 20, 523 online adults across 27 countries



CIRCUMSTANCES WHEN ABORTION SHOULD BE LEGAL

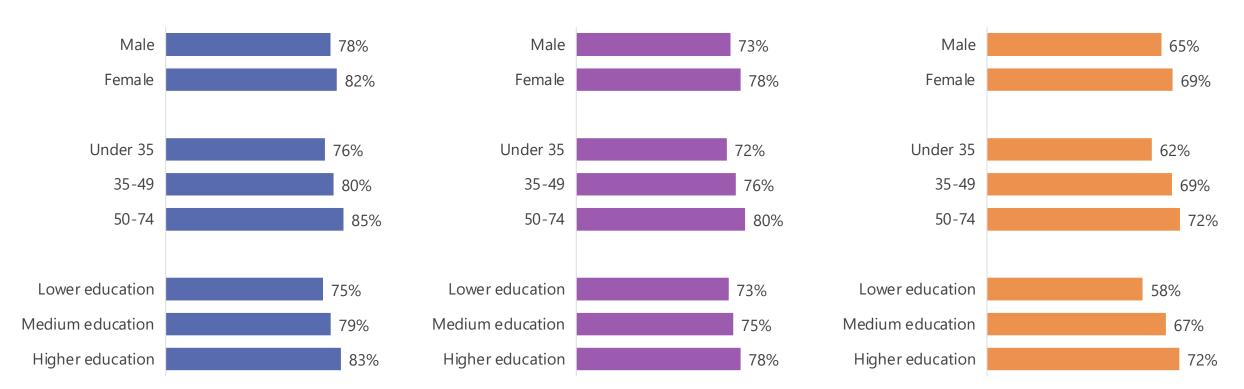
BY GENDER, AGE AND EDUCATION

Q. Do you think abortion should be legal in the following circumstances... (% Yes among all adults)

If the pregnancy threatens the woman's life or health

If the pregnancy is the result of a rape

If the baby is likely to be born with severe disabilities or health problems



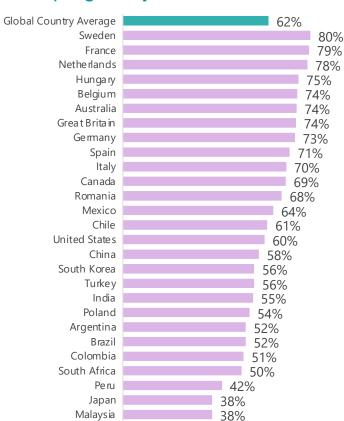
Base: 20, 523 online adults across 27 countries



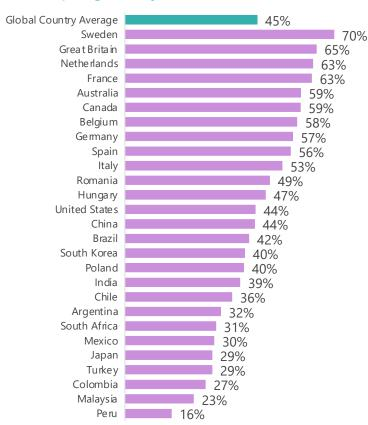
LENGTH OF PREGNANCY WHEN ABORTION SHOULD BE LEGAL BY COUNTRY

Q. Do you think abortion should be legal in the following circumstances... (% Yes among all adults)

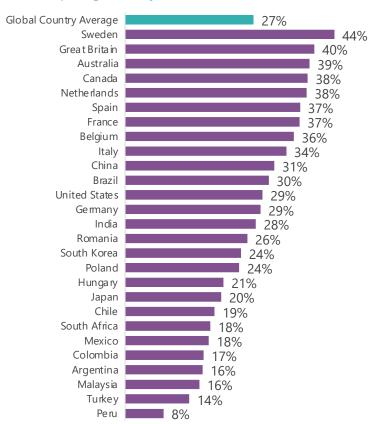
For any woman in the first 6 weeks of a pregnancy



For any woman in the first 14 weeks of a pregnancy



For any woman in the first 20 weeks of a pregnancy

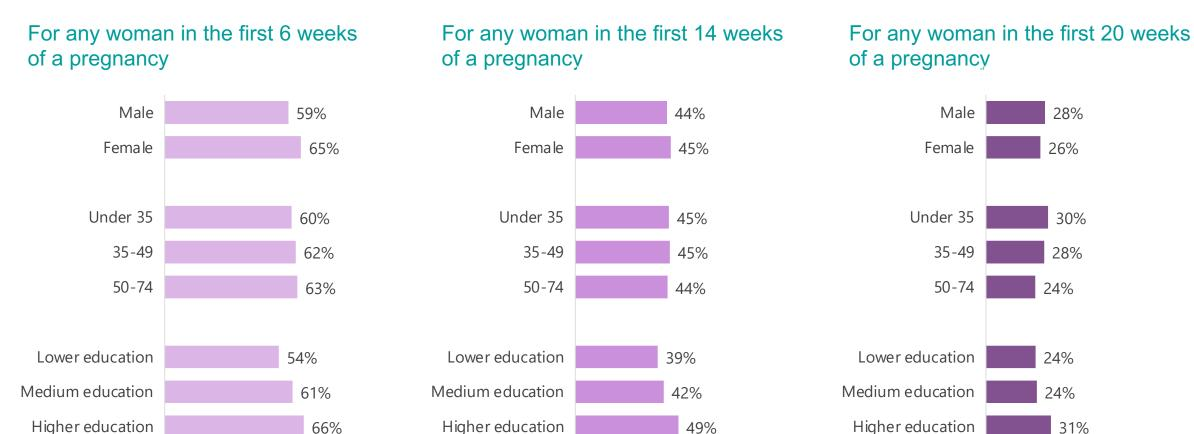


Base: 20, 523 online adults across 27 countries



LENGTH OF PREGNANCY WHEN ABORTION SHOULD BE LEGAL BY GENDER, AGE AND EDUCATION

Q. Do you think abortion should be legal for any woman ... (% Yes among all adults)



Base: 20, 523 online adults across 27 countries



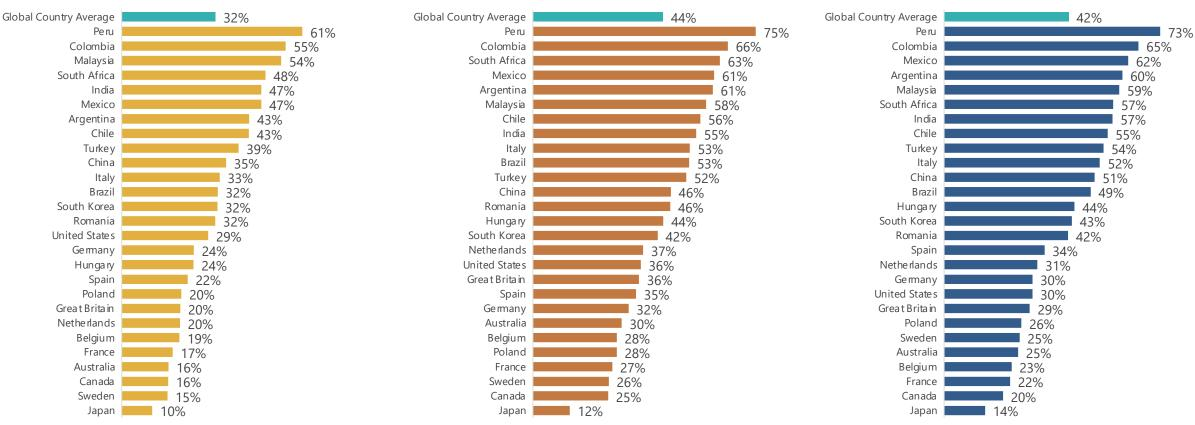
SUPPORT FOR PENALIZING THOSE INVOLVED IN AN ILLEGAL ABORTION BY COUNTRY

Q. If an abortion was carried out in a situation where it is illegal, do you think each of the following should face a penalty? (% Yes among all adults)

The woman who had an abortion

The person who performed the abortion

Someone else who arranged for the abortion

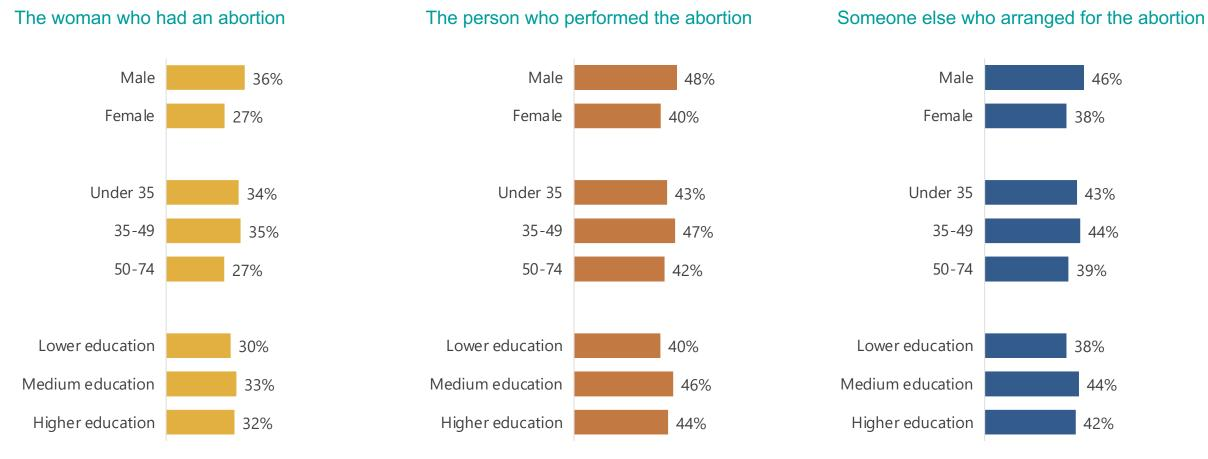


Base: 20, 523 online adults across 27 countries



SUPPORT FOR PENALIZING THOSE INVOLVED IN AN ILLEGAL ABORTION BY GENDER, AGE AND EDUCATION

Q. If an abortion was carried out in a situation where it is illegal, do you think each of the following should face a penalty? (% Yes among all adults)



Base: 20, 523 online adults across 27 countries



The "Global Country Average" reflects the average result for all the countries and markets where the survey was conducted. It has not been adjusted to the population size of each country or market and is not intended to suggest a total result. The samples in Brazil, Chile, China (mainland), Colombia, India, Malaysia, Mexico, Peru, South Africa, and Turkey are more urban, more educated, and/or more affluent than the general population.

Methodology

These are the findings of a 27-country Ipsos survey conducted June 24 – July 8, 2022, among 20,523 adults aged 18-74 in the United States, Canada, Malaysia, South Africa, and Turkey, and 16-74 in 22 other countries, via Ipsos's Global Advisor online survey platform.

Each country's sample consists of ca. 1,000 individuals in Australia, Brazil, Canada, China (mainland), France, Germany, Great Britain, Italy, Japan, Spain, and the U.S., and ca. 500 individuals in Argentina, Belgium, Chile, Colombia, Hungary, India, Malaysia, Mexico, the Netherlands, Peru, Poland, Romania, South Africa, South Korea, Sweden, and Turkey.

The samples in Argentina, Australia, Belgium, Canada, France, Germany, Great Britain, Hungary, Italy, Japan, the Netherlands, Poland, Romania, South Korea, Spain, Sweden, and the U.S. can be taken as representative of these countries' general adult population under the age of 75.

The samples in Brazil, Chile, China (mainland), Colombia, India, Malaysia, Mexico, Peru, South Africa, and Turkey are more urban, more educated, and/or more affluent than the general population. The survey results for these markets should be viewed as reflecting the views of the more "connected" segment of their population.

The data is weighted so that each market's sample composition best reflects the demographic profile of the adult population according to the most recent census data.

The Global average reflects the average result of all the countries and markets where the survey was conducted that year. It has not been adjusted to the population size of each country or market and is not intended to suggest a total result.

Where results do not sum to 100 or the 'difference' appears to be +/-1 more/less than the actual, this may be due to rounding, multiple responses or the exclusion of don't knows or not stated responses.

The precision of Ipsos online polls is calculated using a credibility interval with a poll of 1,000 accurate to +/- 3.5 percentage points and of 500 accurate to +/- 4.8 percentage points. For more information on Ipsos's use of credibility intervals, please visit the Ipsos website.

The publication of these findings abides by local rules and regulations.



ABOUT IPSOS

Ipsos is the third largest market research company in the world, present in 90 markets and employing more than 18,000 people.

Our research professionals, analysts and scientists have built unique multi-specialist capabilities that provide powerful insights into the actions, opinions and motivations of citizens, consumers, patients, customers or employees. Our 75 business solutions are based on primary data coming from our surveys, social media monitoring, and qualitative or observational techniques.

"Game Changers" – our tagline – summarises our ambition to help our 5,000 clients to navigate more easily our deeply changing world.

Founded in France in 1975, Ipsos is listed on the Euronext Paris since July 1st, 1999. The company is part of the SBF 120 and the Mid-60 index and is eligible for the Deferred Settlement Service (SRD).

ISIN code FR0000073298, Reuters ISOS.PA, Bloomberg IPS:FP www.ipsos.com

GAME CHANGERS

In our world of rapid change, the need for reliable information to make confident decisions has never been greater.

At Ipsos we believe our clients need more than a data supplier, they need a partner who can produce accurate and relevant information and turn it into actionable truth.

This is why our passionately curious experts not only provide the most precise measurement, but shape it to provide True Understanding of Society, Markets and People.

To do this we use the best of science, technology and know-how and apply the principles of security, simplicity, speed and substance to everything we do.

So that our clients can act faster, smarter and bolder. Ultimately, success comes down to a simple truth: You act better when you are sure.



CONTACT FOR MORE INFORMATION

Nicolas Boyon
Senior Vice President
Public Affairs, U.S.
Nicolas.Boyon@ipsos.com

Lucía Wiener

Senior Project Director

Public Affairs, Peru

Lucia.Wiener@ipsos.com

