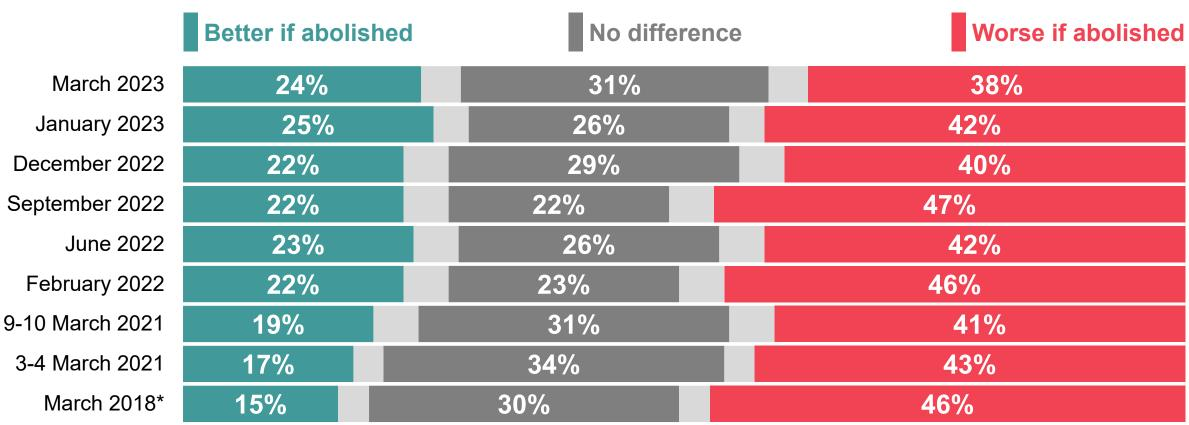


Two in five think it would be worse for Britain in the future if the monarchy was abolished, compared to a quarter who say it would better

On balance, do you think it would be better or worse for Britain in the future if the Monarchy was abolished, or do you think it would make no difference?



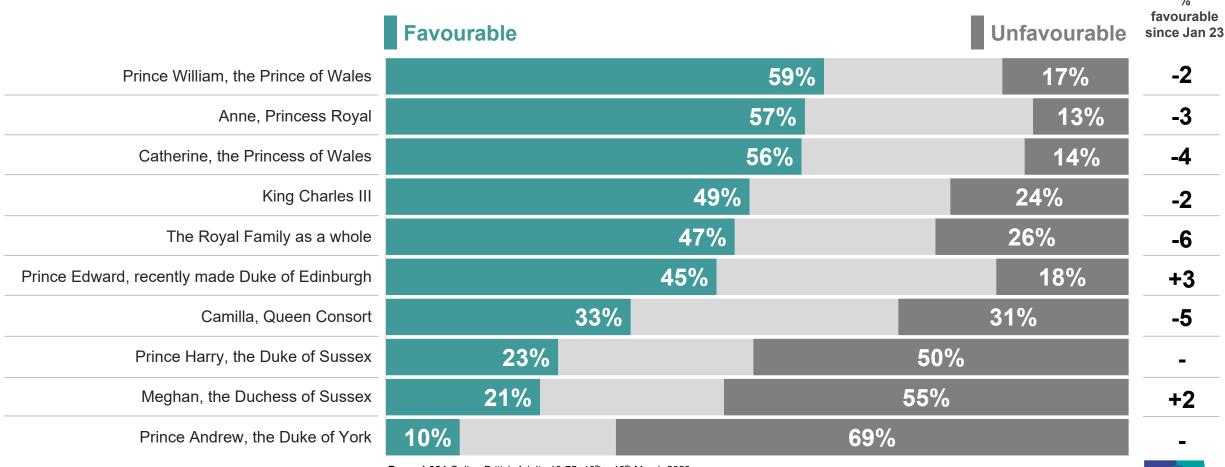
Base: 1,084 Online British Adults 18-75, 10th - 13th March 2023



^{*}Note 2018 not exactly comparable as sample was aged 18-65 (more recent surveys based on 18-75)

Prince William, Princess Anne and the Princess of Wales, remain the most popular members of the Royal Family, however several have seen a decrease in favourability

How favourable or unfavourable are your opinions and impressions of each of the following members of the British Royal family?

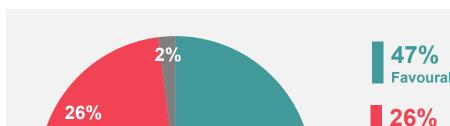


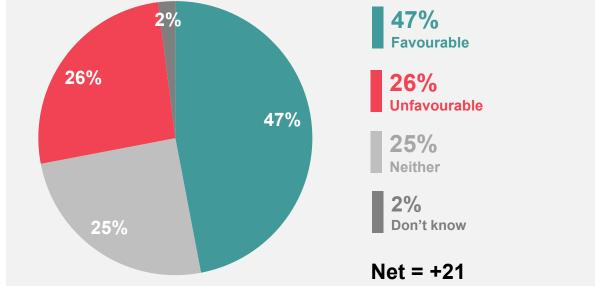


Change in

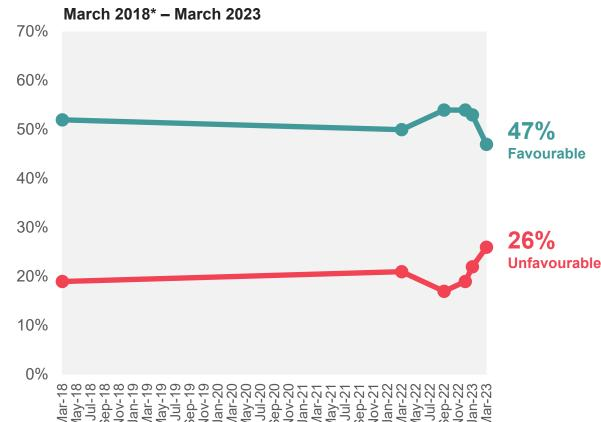
The Royal Family as a whole: Favourability

How favourable or unfavourable are your opinions and impressions of each of the following members of the British Royal family?





Base: 1,084 Online British Adults 18-75, 10th - 13th March 2023 *Note 2018 not exactly comparable as sample was aged 18-65 (more recent surveys based on 18-75)



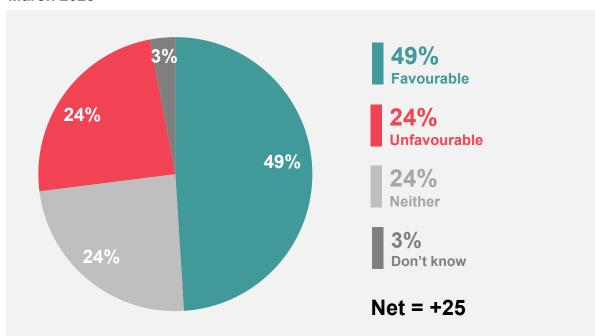


March 2023

King Charles III: Favourability

How favourable or unfavourable are your opinions and impressions of each of the following members of the British Royal family?





Base: 1,084 Online British Adults 18-75, 10th – 13th March 2023 *Note 2018 not exactly comparable as sample was aged 18-65 (more recent surveys based on 18-75)

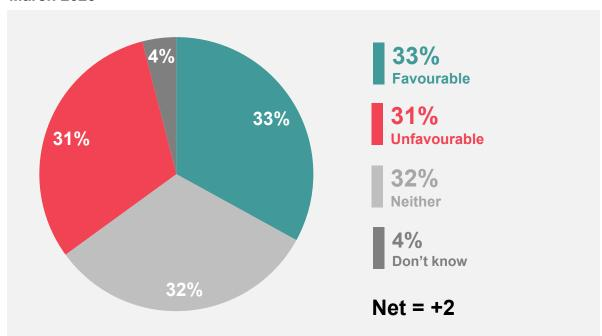




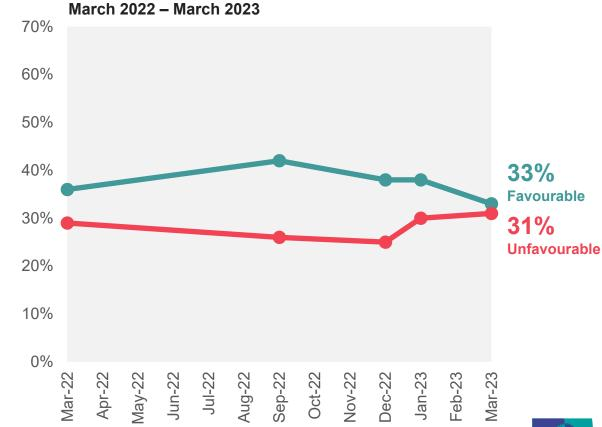
Camilla, Queen Consort: Favourability

How favourable or unfavourable are your opinions and impressions of each of the following members of the British Royal family?

March 2023



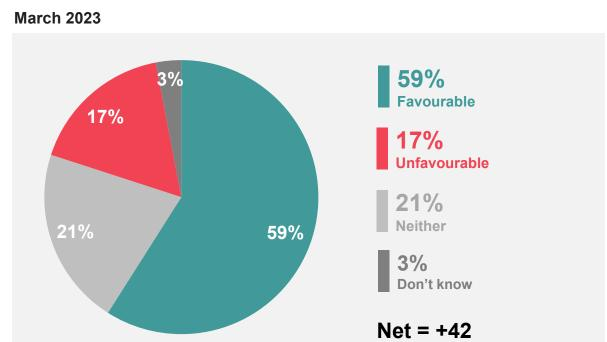
Base: 1,084 Online British Adults 18-75, 10th - 13th March 2023

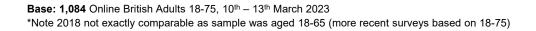


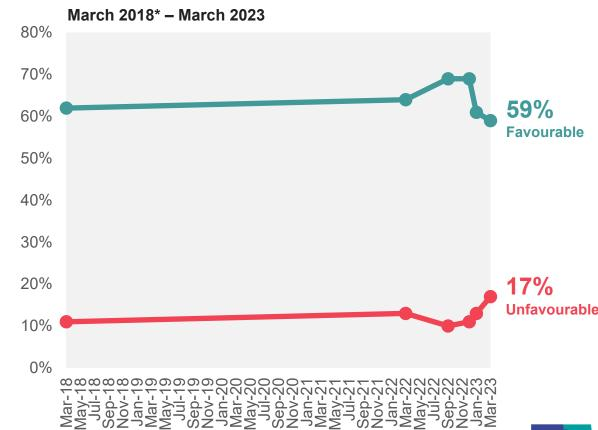


Prince William: Favourability

How favourable or unfavourable are your opinions and impressions of each of the following members of the British Royal family?



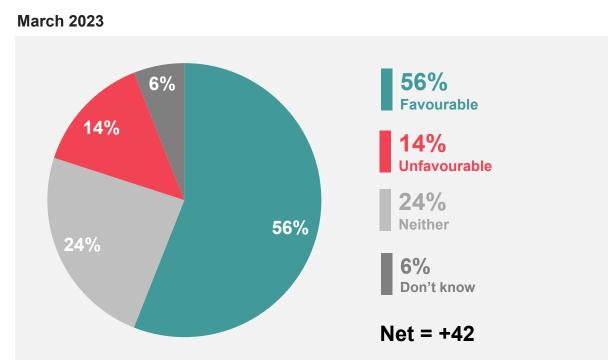


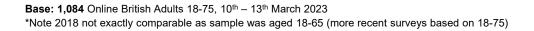


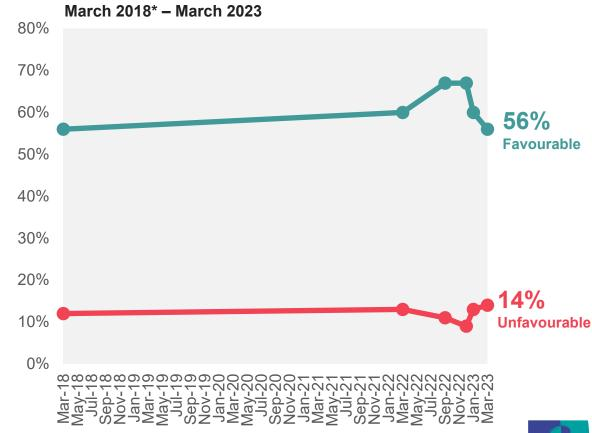


Catherine, the Princess of Wales: Favourability

How favourable or unfavourable are your opinions and impressions of each of the following members of the British Royal family?





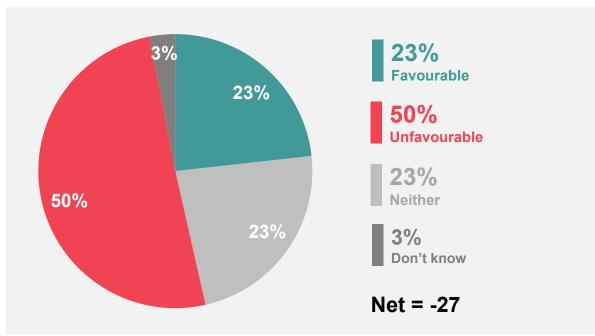




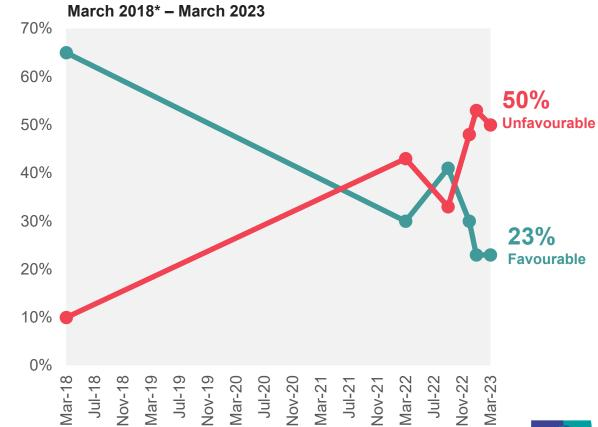
Prince Harry: Favourability

How favourable or unfavourable are your opinions and impressions of each of the following members of the British Royal family?





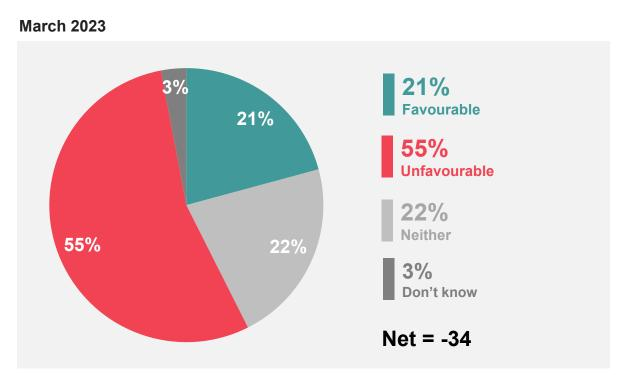
Base: 1,084 Online British Adults 18-75, 10th – 13th March 2023 *Note 2018 not exactly comparable as sample was aged 18-65 (more recent surveys based on 18-75)

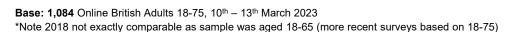


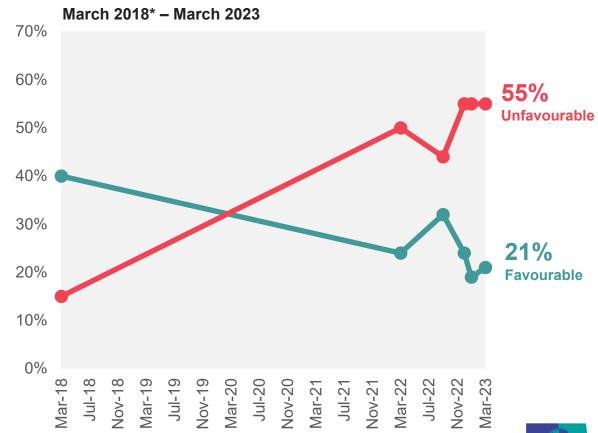


Meghan, The Duchess of Sussex: Favourability

How favourable or unfavourable are your opinions and impressions of each of the following members of the British Royal family?



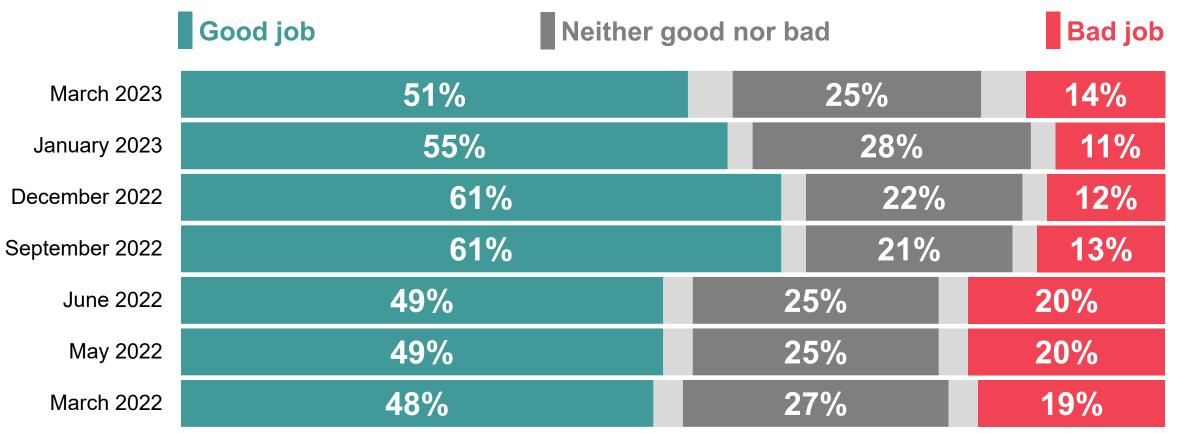






Half of Brits think King Charles would do a good job as King, a decrease since the end of last year

To what extent, if at all, do you think King Charles III would do a good job or bad job as King?

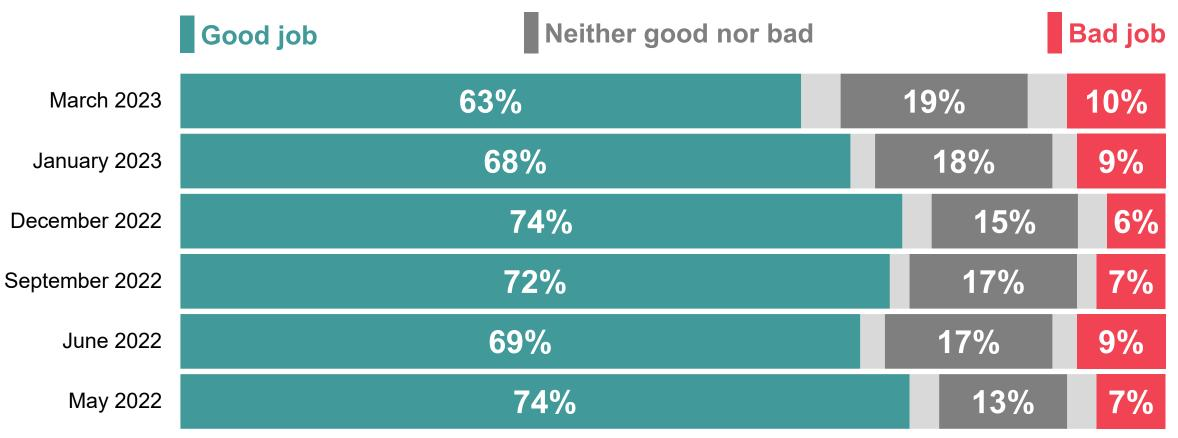


Base: 1.084 Online British Adults 18-75. 10th - 13th March 2023



Three in five think that Prince William would do a good job as King

To what extent, if at all, do you think Prince William would do a good job or bad job as King?

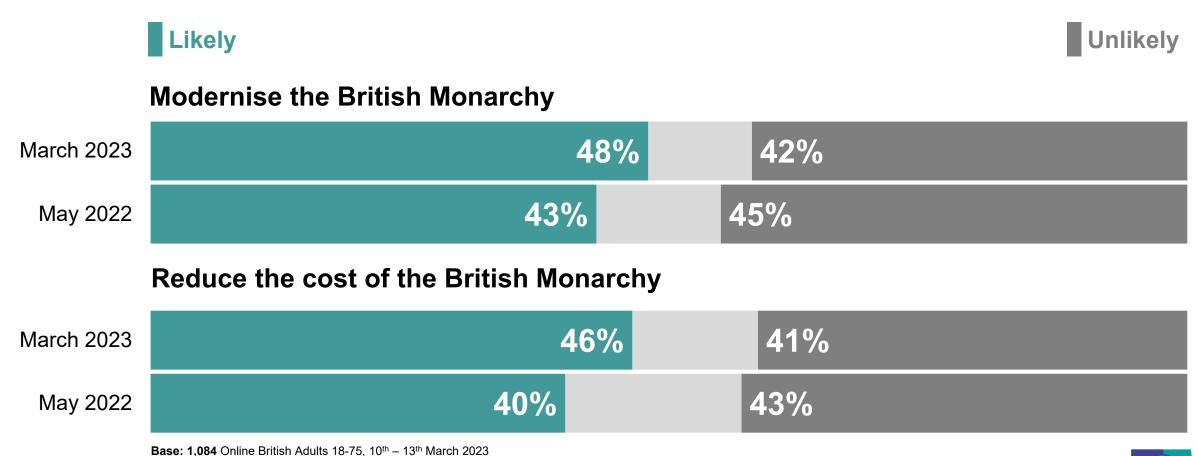


Base: 1,084 Online British Adults 18-75, 10th - 13th March 2023



The public are largely split as to whether King Charles will modernise the monarchy or reduce its cost

How likely or unlikely do you think it is that King Charles will...?





psos

March 2023

For more information

Gideon Skinner
Research Director
gideon.skinner@ipsos.com

Cameron Garrett
Research Manager
cameron.garrett@ipsos.com

Ben Roff Research Executive ben.roff@ipsos.com Keiran Pedley Research Director keiran.pedley@ipsos.com

Laura King
Research Executive
laura.king@ipsos.com