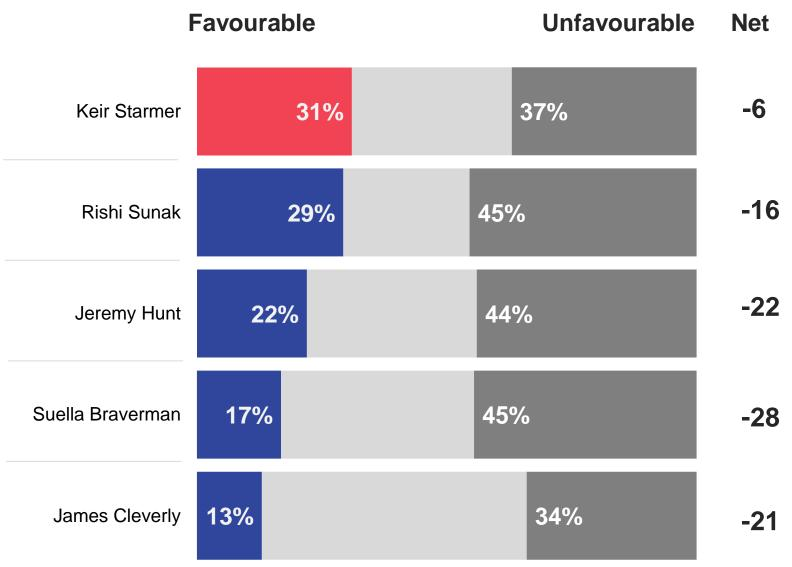




## Favourability of leading politicians

To what extent, if at all, do you have a favourable or unfavourable opinion of the following politicians and political parties?

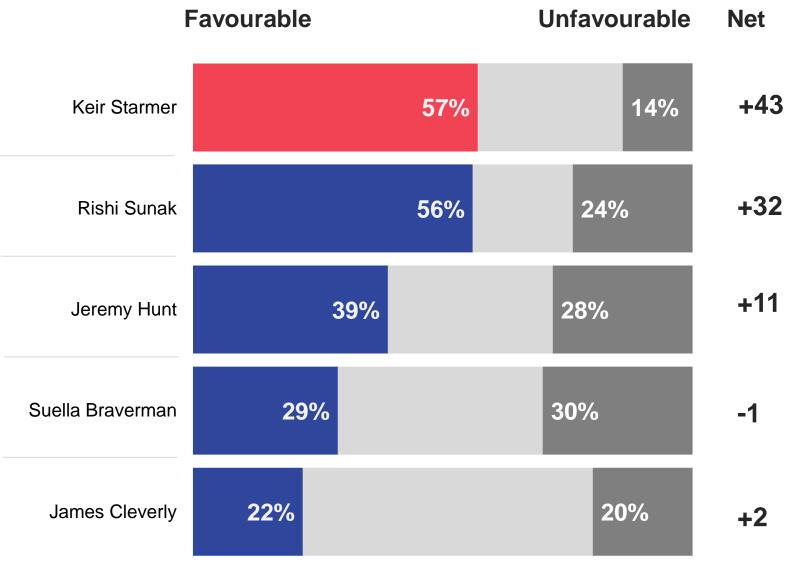




## Favourability of leading politicians

## Among those who voted for their party at GE2019

To what extent, if at all, do you have a favourable or unfavourable opinion of the following politicians and political parties?

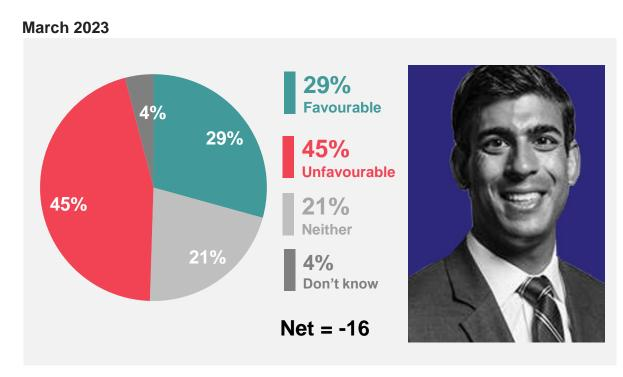


**Base: 1,135** Online British adults aged 18+ 17-20 March 2023, including (340) 2019 Conservative party voters and (295) 2019 Labour party voters

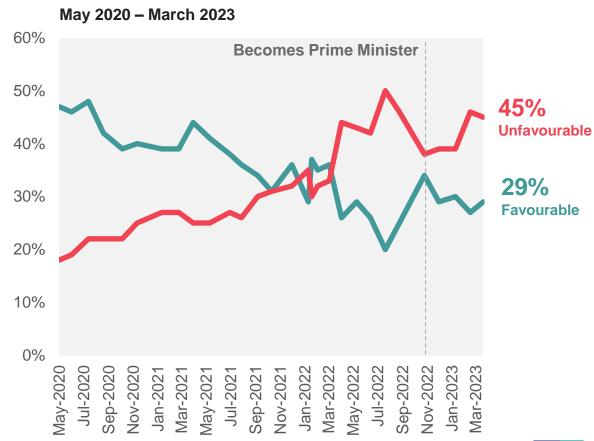


#### Rishi Sunak: Favourability

To what extent, if at all, do you have a favourable or unfavourable opinion of the following politicians and political parties? Rishi Sunak



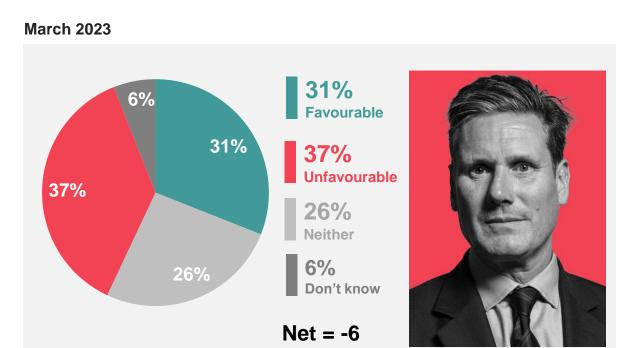
Base: 1,135 Online British adults aged 18+ 17-20 March 2023



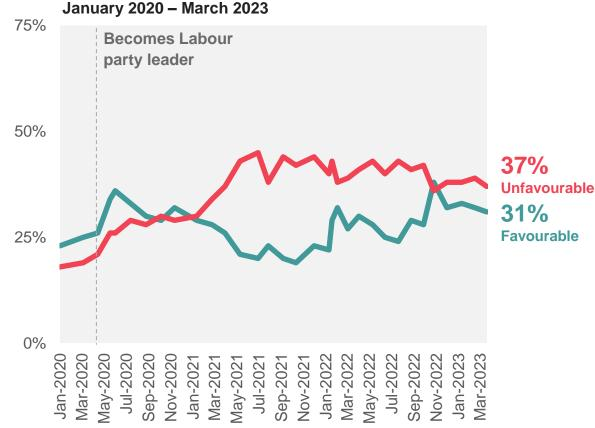


#### **Keir Starmer: Favourability**

To what extent, if at all, do you have a favourable or unfavourable opinion of the following politicians and political parties? Keir Starmer







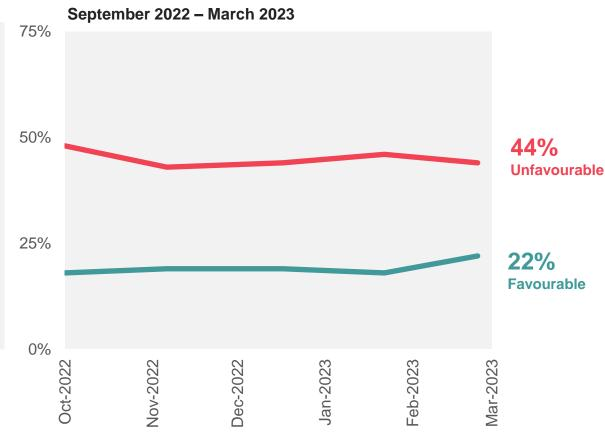


#### **Jeremy Hunt: Favourability**

To what extent, if at all, do you have a favourable or unfavourable opinion of the following politicians and political parties? Jeremy Hunt

# | 22% | 22% | Favourable | 27% | 27% | Neither | 7% | Don't know | Net = -22

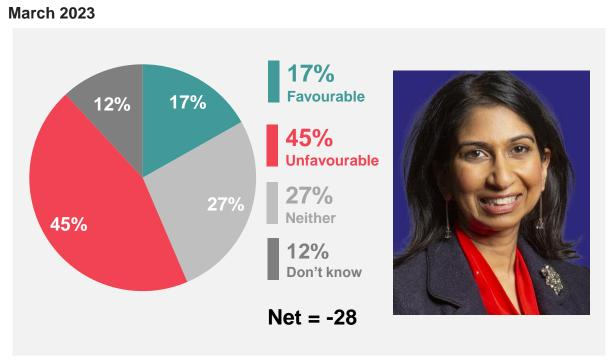




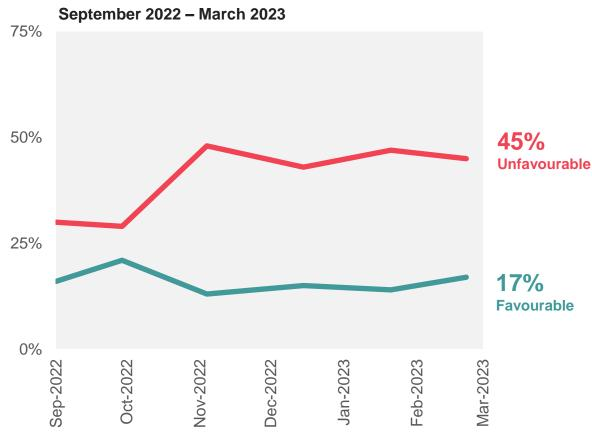


#### **Suella Braverman: Favourability**

To what extent, if at all, do you have a favourable or unfavourable opinion of the following politicians and political parties? Suella Braverman



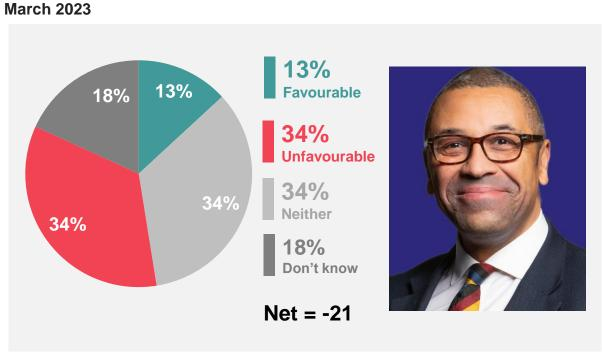
Base: 1,135 Online British adults aged 18+ 17-20 March 2023



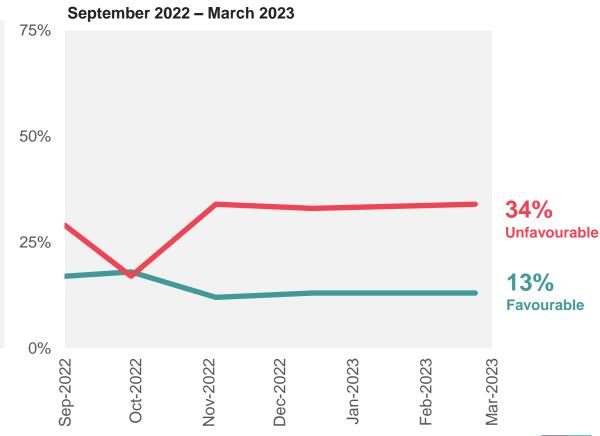


#### **James Cleverly: Favourability**

To what extent, if at all, do you have a favourable or unfavourable opinion of the following politicians and political parties? James Cleverly



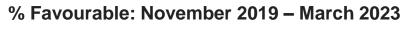
Base: 1,135 Online British adults aged 18+ 17-20 March 2023

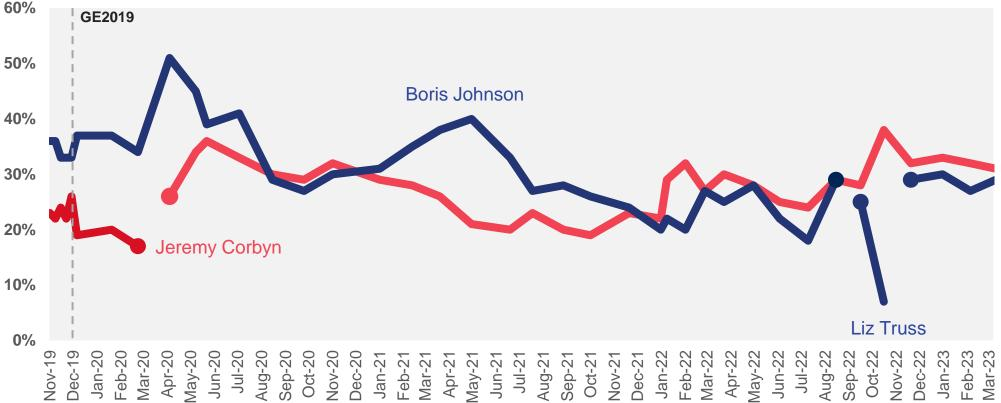




#### Favourability: Rishi Sunak vs Keir Starmer

To what extent, if at all, do you have a favourable or unfavourable opinion of the following politicians and political parties?



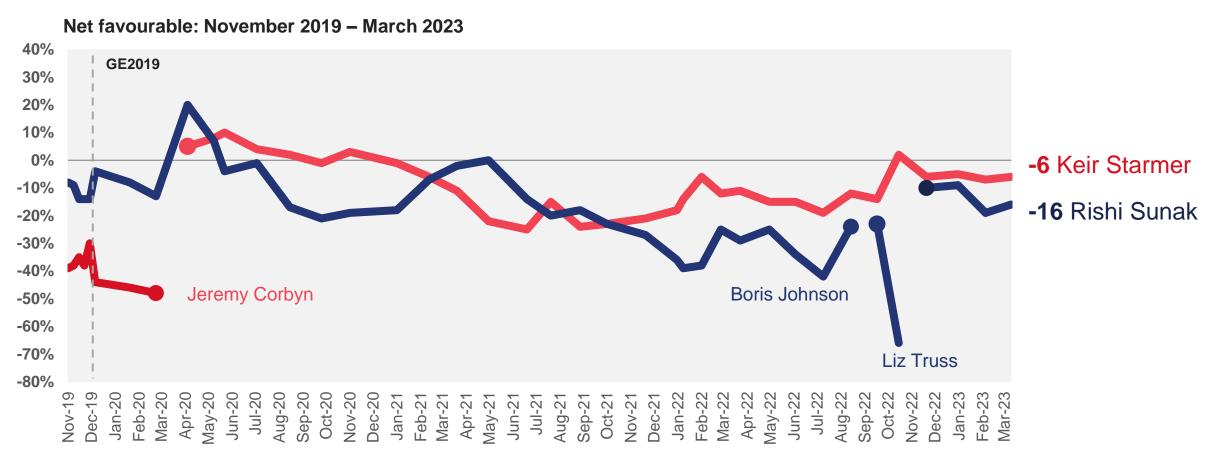


31% Keir Starmer29% Rishi Sunak



#### Net favourability: Rishi Sunak vs Keir Starmer

To what extent, if at all, do you have a favourable or unfavourable opinion of the following politicians and political parties?

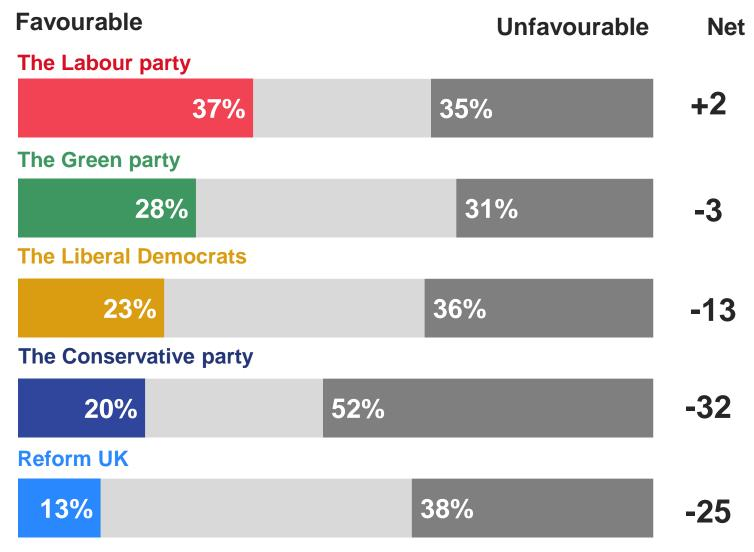






# Favourability towards political parties

To what extent, if at all, do you have a favourable or unfavourable opinion of the following politicians and political parties?

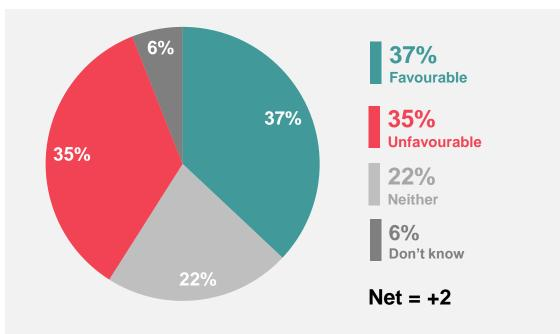




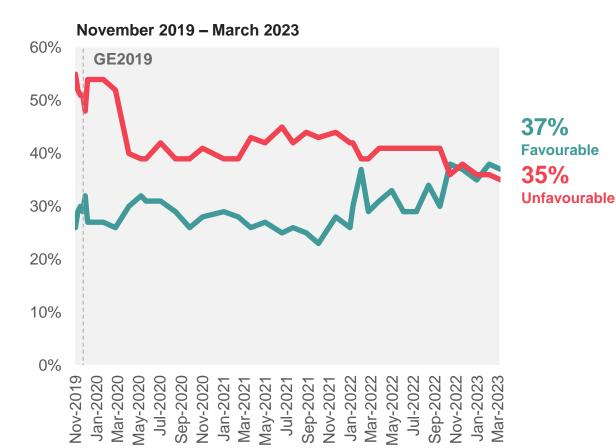
#### The Labour party: Favourability

To what extent, if at all, do you have a favourable or unfavourable opinion of the following politicians and political parties? The Labour party

#### March 2023



Base: 1,135 Online British adults aged 18+ 17-20 March 2023

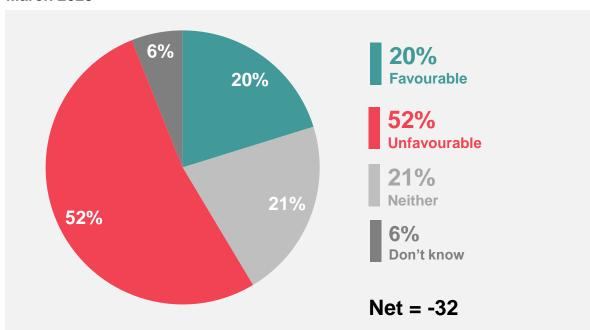


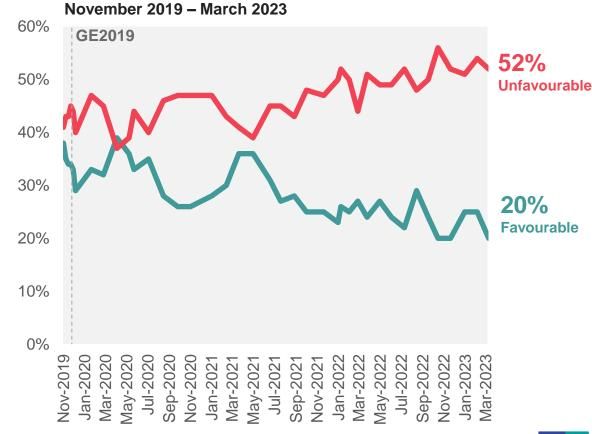


#### The Conservative party: Favourability

To what extent, if at all, do you have a favourable or unfavourable opinion of the following politicians and political parties? The Conservative party

#### March 2023

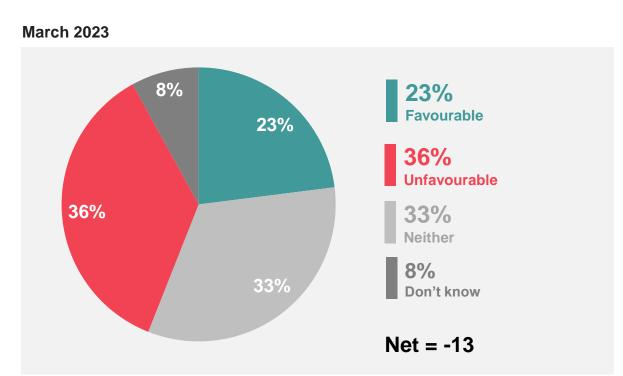




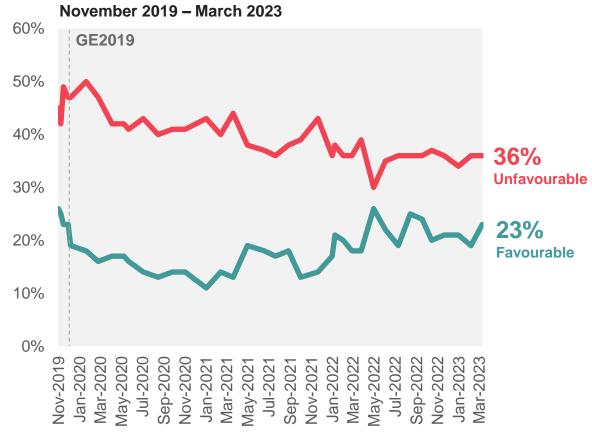


#### **The Liberal Democrats: Favourability**

To what extent, if at all, do you have a favourable or unfavourable opinion of the following politicians and political parties? The Liberal Democrats



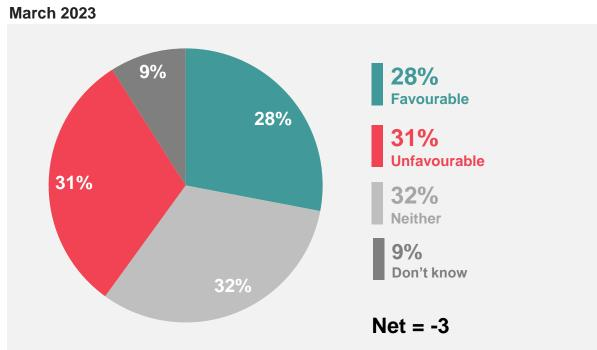
Base: 1,135 Online British adults aged 18+ 17-20 March 2023



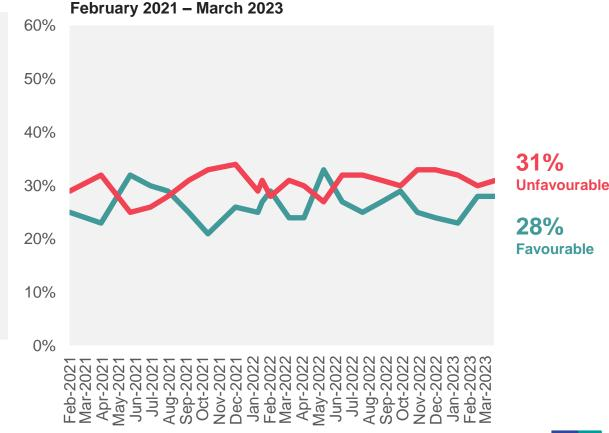


#### The Green Party: Favourability

To what extent, if at all, do you have a favourable or unfavourable opinion of the following politicians and political parties? The Green Party



Base: 1,135 Online British adults aged 18+ 17-20 March 2023

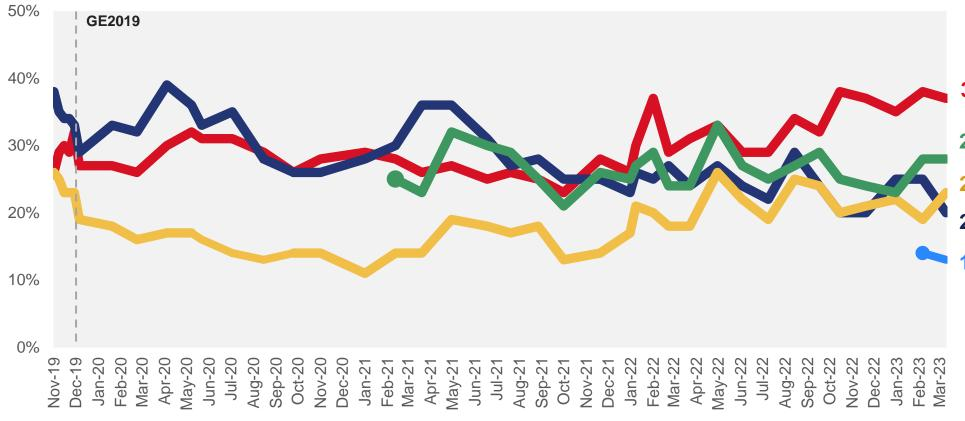




#### **Political parties: Favourability**

To what extent, if at all, do you have a favourable or unfavourable opinion of the following politicians and political parties?





37% Labour

28% Green Party

23% Liberal Democrats

20% Conservatives

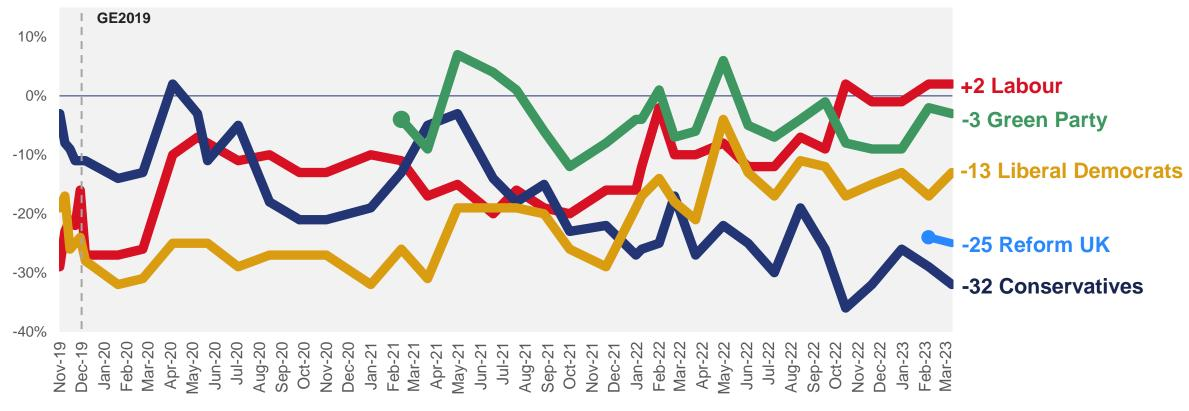
13% Reform UK



#### Political parties: Net favourability

To what extent, if at all, do you have a favourable or unfavourable opinion of the following politicians and political parties?

Net favourable: November 2019 – March 2023





### DIRECTION OF THE COUNTRY

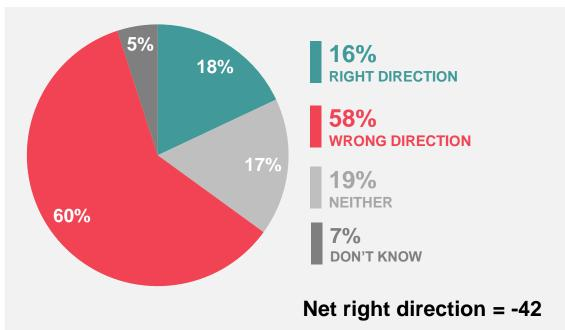
March 2023



#### **Direction of the country**

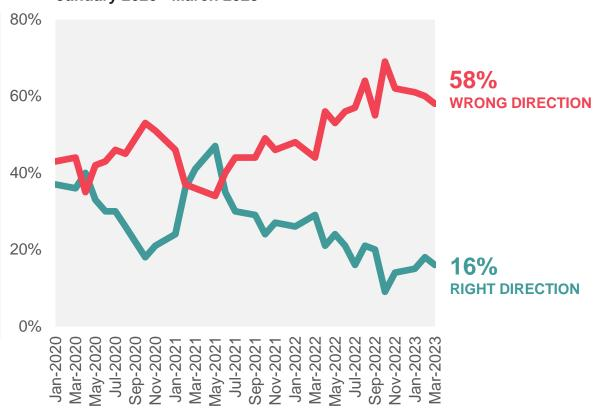
Generally speaking, do you think things in Great Britain are heading in the right direction or wrong direction?

#### March 2023



Base: 1,135 Online British adults aged 18+ 17-20 March 2023

**January 2020 - March 2023** 

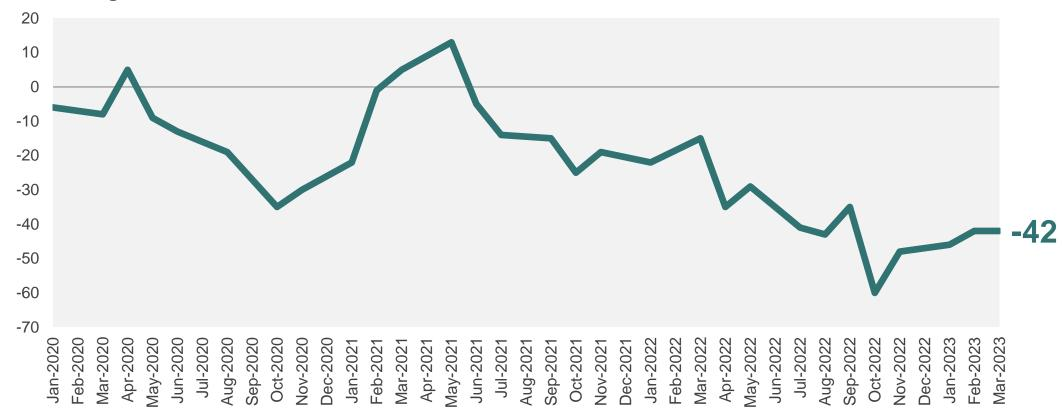




#### Direction of the country: January 2020 – March 2023

Generally speaking, do you think things in Great Britain are heading in the right direction or wrong direction?

#### **Net right direction**

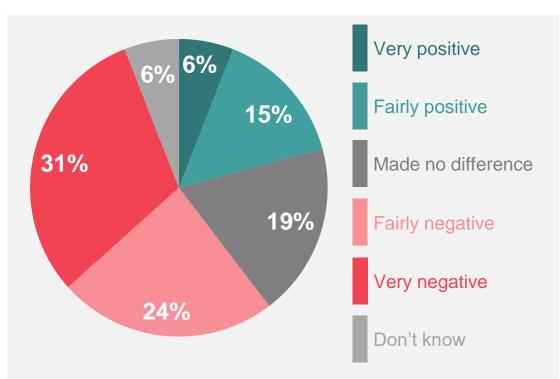




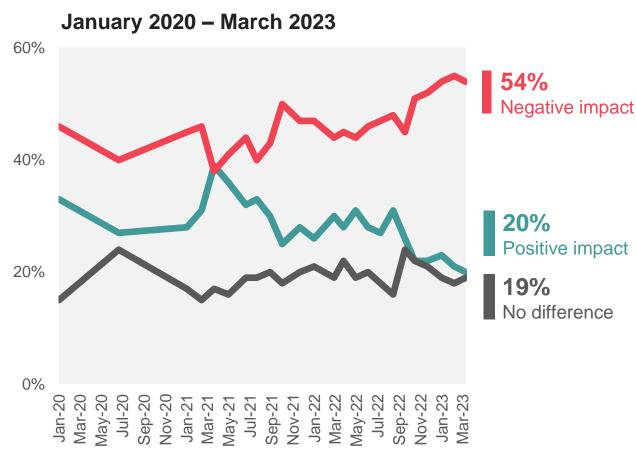
#### Impact of the UK's decision to leave the European Union

Overall, do you think the UK's decision to leave the European Union has had a positive or negative impact on the country, or has it made no difference?

#### March 2023



Base: 1,135 Online British adults aged 18+ 17-20 March 2023





# psos

#### **Political Pulse March 2023**

#### For more information

Gideon Skinner Research Director gideon.skinner@ipsos.com

Keiran Pedley Research Director keiran.pedley@ipsos.com Cameron Garrett
Research Manager
cameron.garrett@ipsos.com

Ben Roff Research Executive ben.roff@ipsos.com

