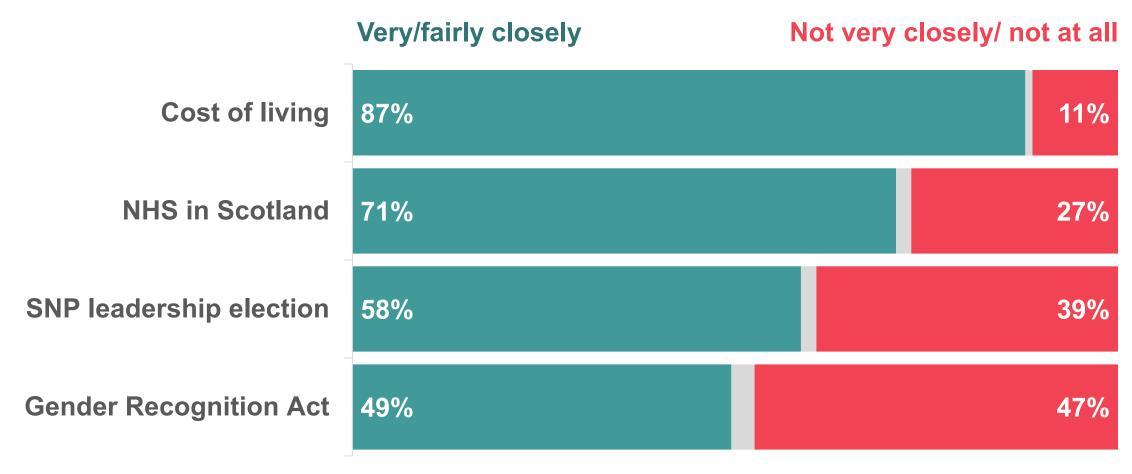




# Following news stories

How closely, if at all, have you been following news about ...

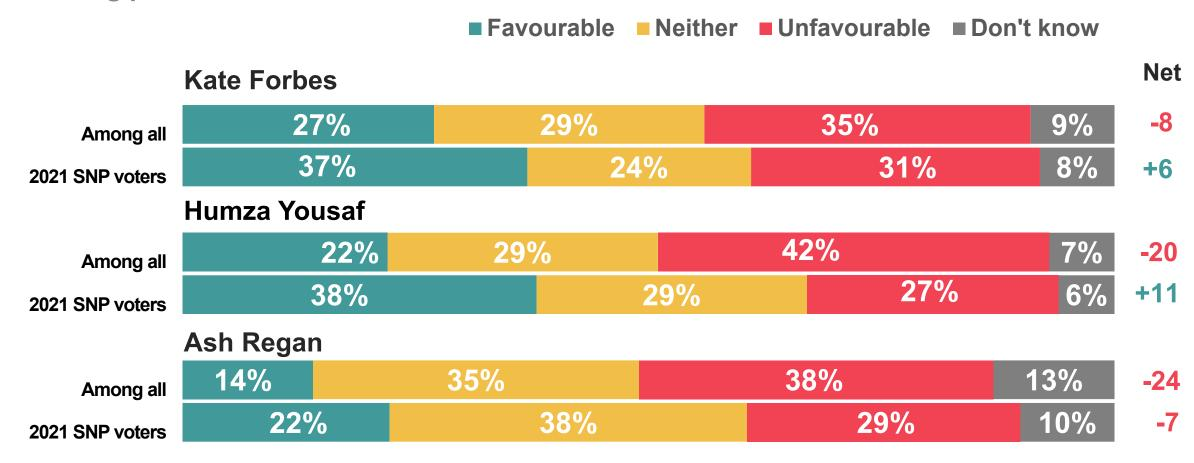


Base: 1,023 Scottish adults aged 16+, 17 – 21 March 2023



### Views of SNP leadership candidates

To what extent, if at all, do you have a favourable or unfavourable opinion of the following politicians?

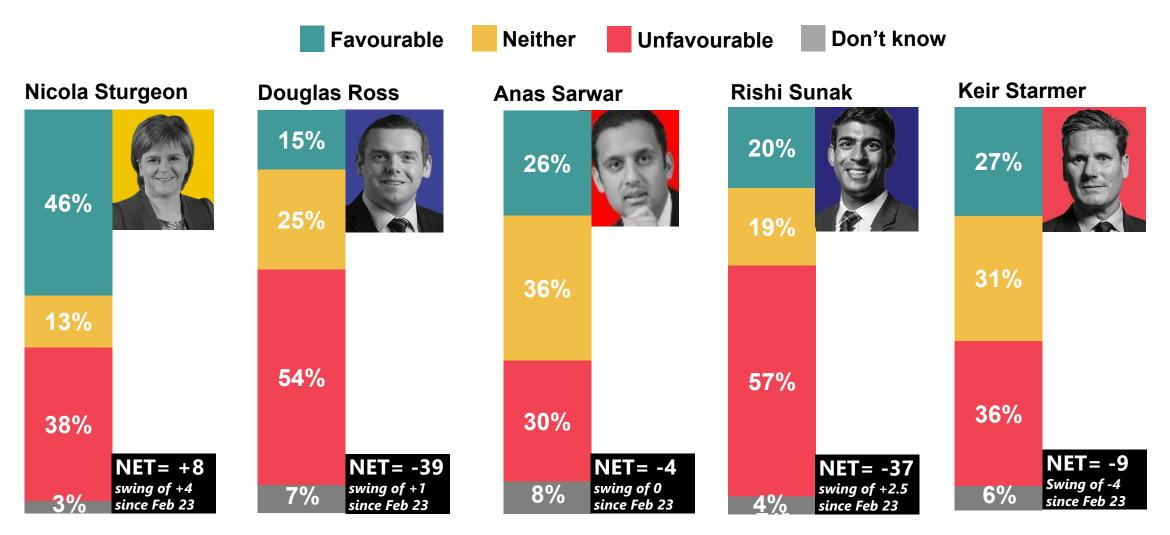


Base:1,023 Scottish adults aged 16+, including 427 who voted SNP at the 2021 Scottish Parliament election, fieldwork 17 – 21 March 2023



### Favourability towards party leaders

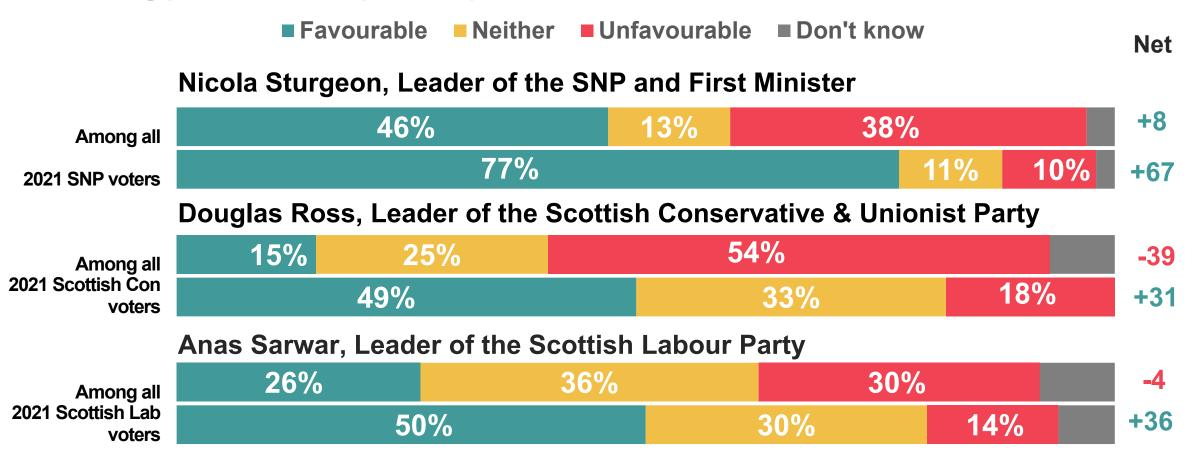
To what extent, if at all, do you have a favourable or unfavourable opinion of the following politicians?





### Favourability towards Scottish party leaders

To what extent, if at all, do you have a favourable or unfavourable opinion of the following politicians and political parties?

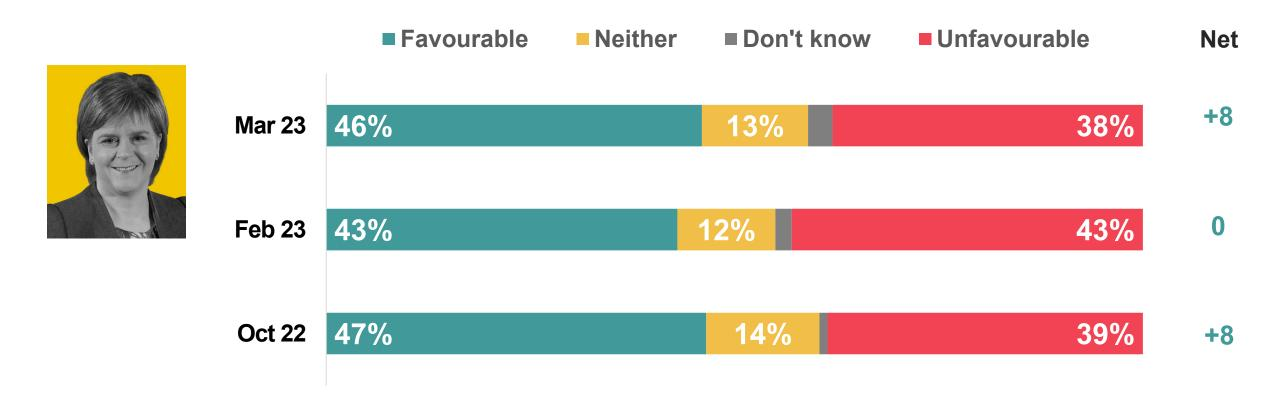


Base: 1,023 Scottish adults aged 16+, including 427 who voted SNP at the 2021 Scottish Parliament election, 152 who voted Conservative and 164 who voted Labour, fieldwork 17 – 21 March 2023



### Nicola Sturgeon: favourability trends

To what extent, if at all, do you have a favourable or unfavourable opinion of Nicola Sturgeon?

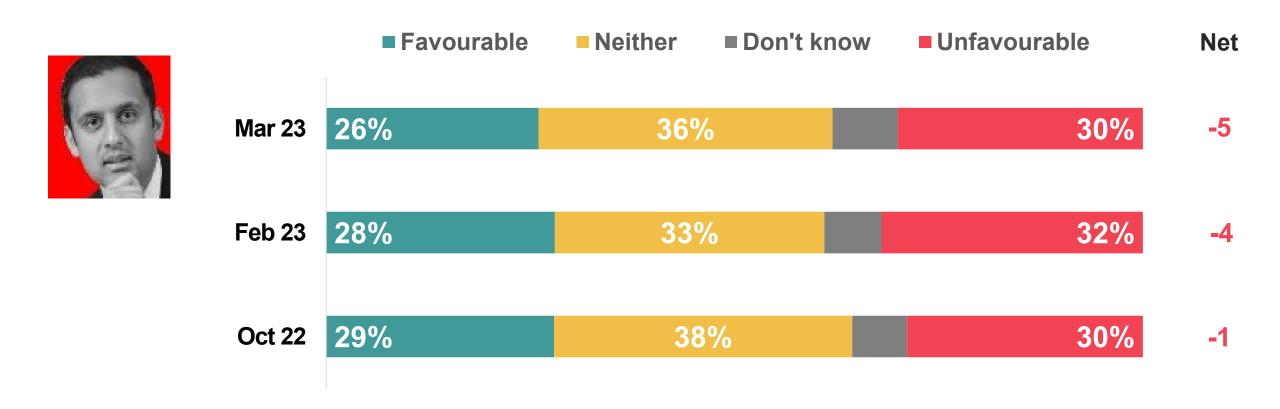


Base: 1,023 Scottish adults aged 16+ (Mar 2023) | 1,087 (Feb 2023) | 1,000 (Oct 2022)



### **Anas Sarwar: favourability trends**

To what extent, if at all, do you have a favourable or unfavourable opinion of Anas Sarwar?

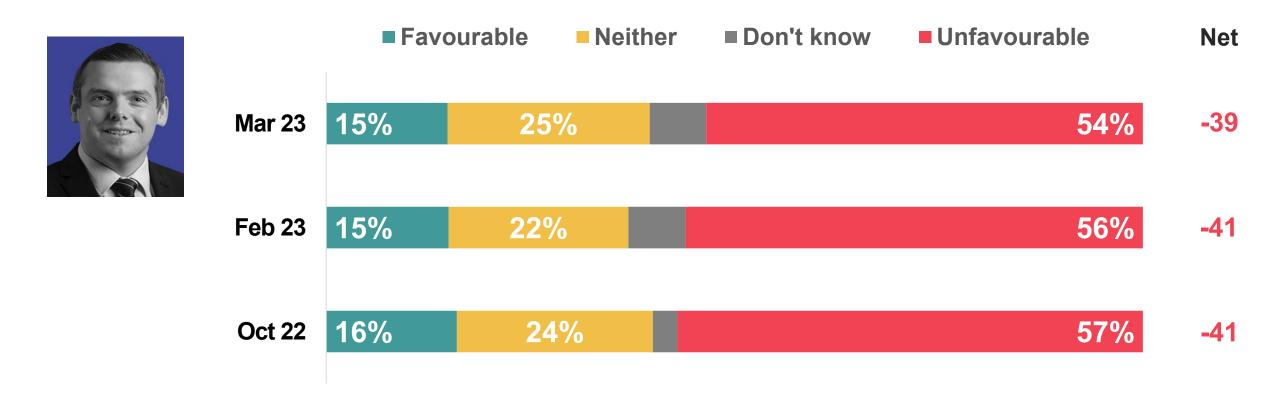


Base: 1,023 Scottish adults aged 16+ (Mar 2023) | 1,087 (Feb 2023) | 1,000 (Oct 2022)



### Douglas Ross: favourability trends

To what extent, if at all, do you have a favourable or unfavourable opinion of Douglas Ross?

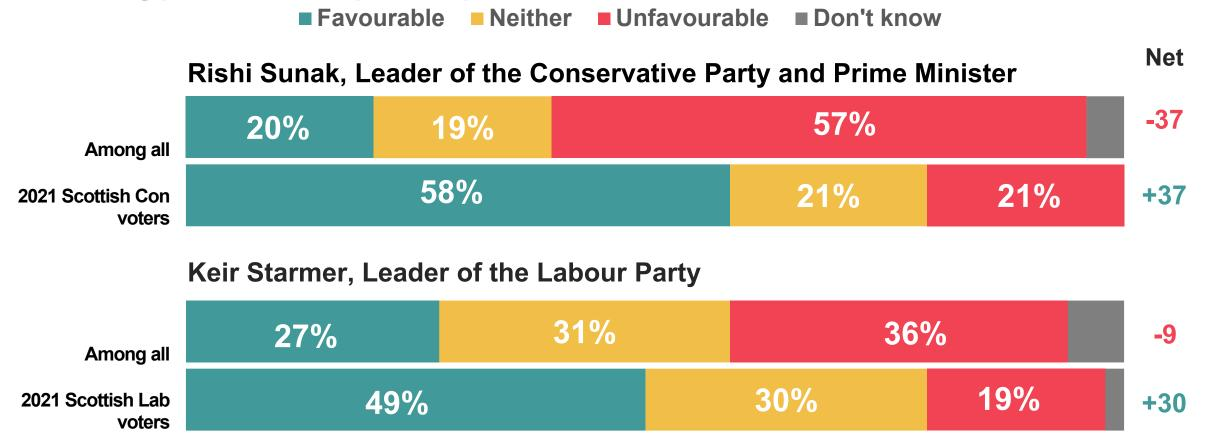


Base: 1,023 Scottish adults aged 16+ (Mar 2023) | 1,087 (Feb 2023) | 1,000 (Oct 2022)



### Favourability towards UK party leaders

To what extent, if at all, do you have a favourable or unfavourable opinion of the following politicians and political parties?

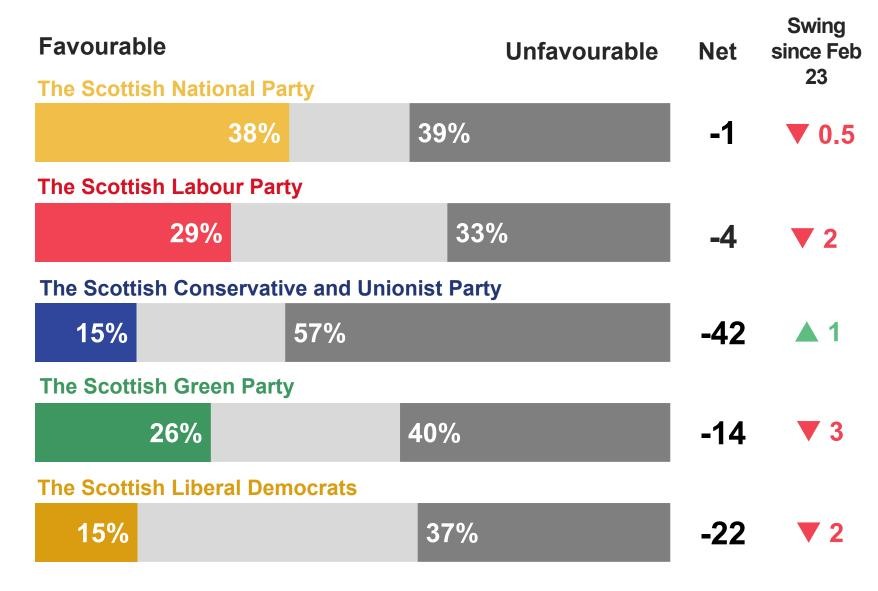


Base: 1,023 Scottish adults aged 16+, including 152 who voted Conservative at the 2021 Scottish Parliament election and 164 who voted Labour, fieldwork 17 – 21 March 2023



# Favourability towards political parties

To what extent, if at all, do you have a favourable or unfavourable opinion of the following politicians and political parties?

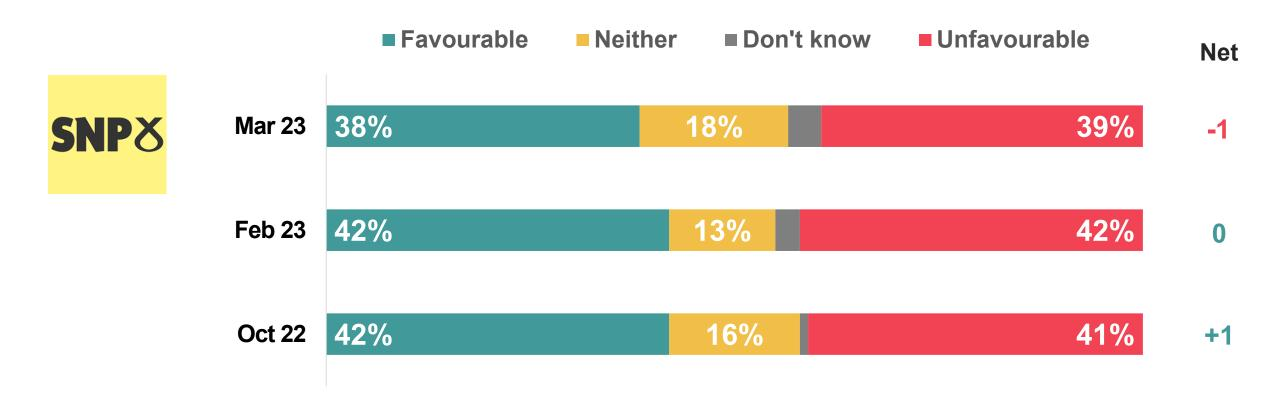


Base: 1,023 Scottish adults aged 16+, 17 - 21 March 2023



## **SNP:** favourability trends

To what extent, if at all, do you have a favourable or unfavourable opinion of the Scottish National Party?

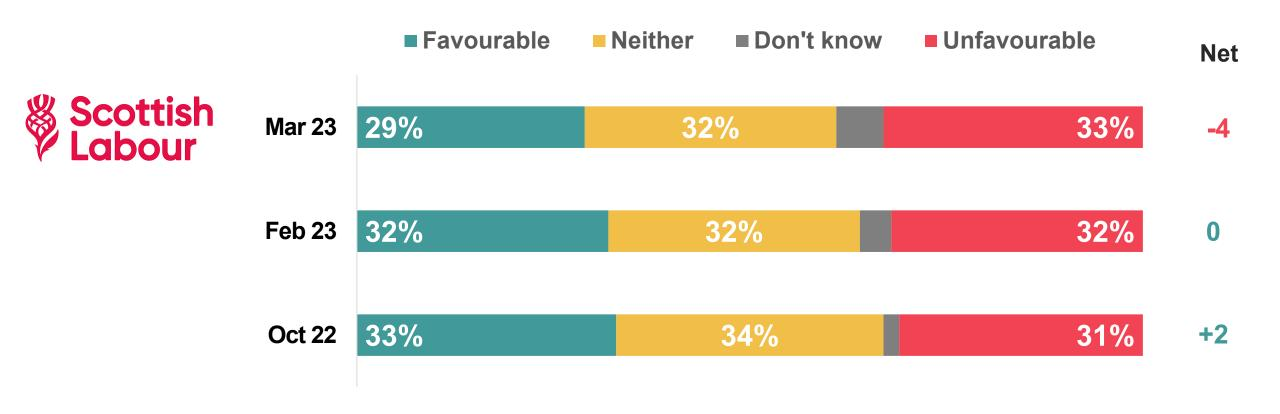


Base: 1,023 Scottish adults aged 16+ (Mar 2023) | 1,087 (Feb 2023) | 1,000 (Oct 2022)



## Scottish Labour: favourability trends

To what extent, if at all, do you have a favourable or unfavourable opinion of the Scottish Labour Party?

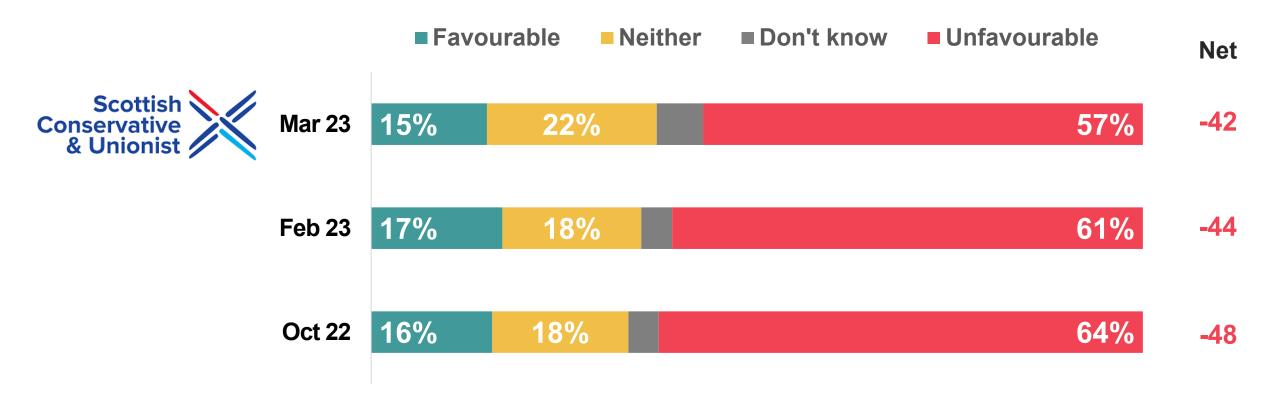


Base: 1,023 Scottish adults aged 16+ (Mar 2023) | 1,087 (Feb 2023) | 1,000 (Oct 2022)



## Scottish Conservatives: favourability trends

To what extent, if at all, do you have a favourable or unfavourable opinion of the Scottish Conservative and Unionist Party?



Base: 1,023 Scottish adults aged 16+ (Mar 2023) | 1,087 (Feb 2023) | 1,000 (Oct 2022)



### Methods

- Ipsos interviewed a representative quota sample of 1,023 adults aged 16+ in Scotland.
- Interviews took place online between 17<sup>th</sup> and 21<sup>st</sup> March 2023.
- Data has been weighted to the known offline population proportions.
- Where results do not sum to 100%, this may be due to computer rounding, multiple responses, or the exclusion of "don't know" categories.
- All polls are subject to a wide range of potential sources of error.



# psos

#### **Scotland Political Pulse March 2023**

#### For more information

Emily Gray
Managing Director
emily.gray@ipsos.com

Tom Coyle
Research Executive
tom.coyle@ipsos.com

Sally Abernethy
Research Manager
sally.abernethy@ipsos.com

Rachel Ormston
Research Director
Rachel.Ormston@ipsos.com

