KSA PRIMARY CONSUMER SENTIMENT INDEX

GAME CHANGERS

lpsos

September 2023

Introducing the Primary Consumer Sentiment Index

Ipsos Saudi Arabia's Primary Consumer Sentiment Index (PCSI), is a national survey of consumer attitudes on the current and future state of the local economy, personal financial situation, as well as confidence to make large investments and ability to save.


Consumer sentiment is a key predictor of purchase trends in the market. Despite it being a lagging indicator, if consumer confidence is high, people will make more purchases and the economy will expand.

Businesses and Policy Makers can monitor changes in the index to factor the data in their decision-making processes. A wave-on-wave decreasing trend suggests consumers have a negative outlook on their ability to spend. Thus, manufacturers may expect consumers to avoid retail purchases, particularly items that require financing. Likewise, banks can anticipate a decrease in lending activity, mortgage applications, and credit card usage.





Introducing the Primary Consumer Sentiment Index





Overall Primary Consumer Sentiment Index

1

6

Rate the current state of the economy in your local area using a scale from 1 to 7, where 7 means a very strong economy today and 1 means a very weak economy.

Compared to 6 months ago,

are you NOW more or less

comfortable making other

household purchases?

2

7

Looking ahead six months from now, do you expect the economy in your local area to be much stronger, somewhat stronger, about the same, somewhat weaker, or much weaker than it is now?

3

8

Rate your current financial situation, using a scale from 1 to 7, where 7 means your personal financial situation is very strong today and 1 means it is very weak.

Compared to 6 months ago, are you NOW more or less confident about job security for yourself, your family and other people you know personally?

Compared to 6 months ago, are you NOW more or less confident of your ability to invest in the future, including your ability to save money for your retirement or your children's education?

4

Looking ahead six months from now, do you expect your personal financial situation to be much stronger, somewhat stronger, about the same, somewhat weaker, or much weaker than it is now?

9

Thinking of the last 6 months, have you, someone in your family or someone else you know personally lost their job as a result of economic conditions?

5

Compared to 6 months ago, are you NOW more or less comfortable making a major purchase, like a home or car?

10

Now look ahead at the next six months. How likely is it that you, someone in your family or someone else you know personally will lose their job in the next six months as a result of economic conditions?



Primary Consumer Sentiment Index



PCSI Summary

PCSI September 2023

Previous Wave August 2023

69.5

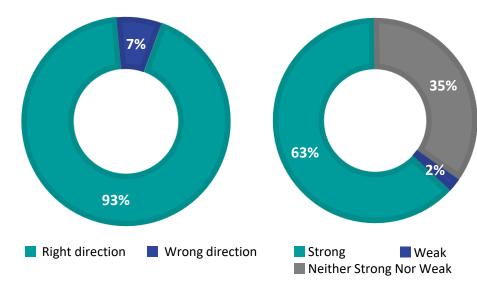


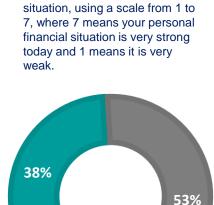
Right Direction / Wrong Track

Q. Generally speaking, would you say things in this country are heading in the right direction, or are they off on the wrong track?

Country Economic Situation

Q: Rate the current state of the economy in your local area using a scale from 1 to 7, where 7 means a very strong economy today and 1 means a very weak economy.





9%

Neither Strong Nor Weak

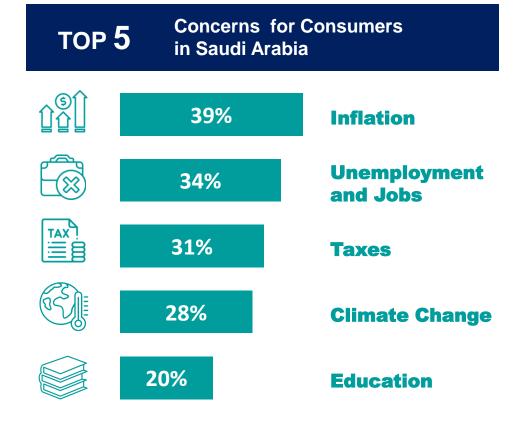
Weak

Strong

Personal Financial

Q: Rate your current financial

Situation







The PCSI result is driven by the aggregation of four, weighted, sub-Indices



Decreased vs previous wave = Less than 1 point difference vs. previous wave

Increased vs previous wave







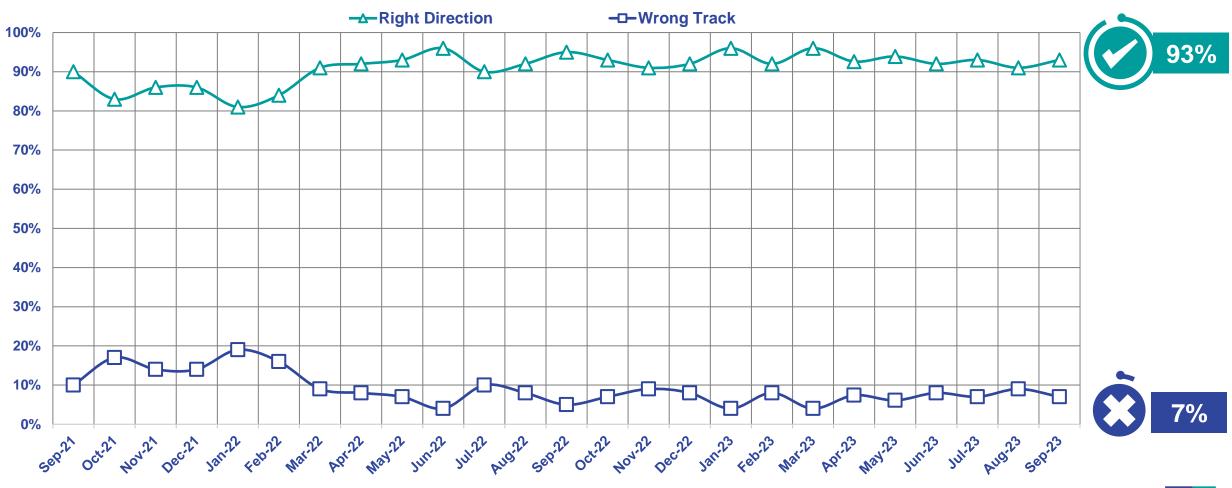
Country's General Situation



Saudi Arabia: Right Direction/Wrong Track

Trending

Q. Generally speaking, would you say things in this country are heading in the right direction, or are they off on the wrong track?



DSO

Saudi Arabia: Right Direction/Wrong Track

Q. Generally speaking, would you say things in this country are heading in the right direction, or are they off on the wrong track?

Global Comparison

August 2023 Right Direction Wrong Direction Saudi Arabia 7% 93% 2% 8% | 92% China -1% India 69% 31% 5% Brazil 46% 54% 1% Australia 51% 49% 1% Mexico 52% 48% -6% **Spain** 61% 39% 1% Canada 64% 36% 0% Poland 65% 35% 6% Belgium 66% 34% 10% USA 67% 33% 2% 68% 32% Japan 6% **Great Britain** 70% 30% -3% Italv 72% 28% -7% **South Korea** 72% 28% 5% Turkey 73% 27% 7% South Africa 73% 27% 13% France 74% 26% 3% 75% 25% Germany -4% Sweden 77% 23% -6% Hungary 80% 20% 0% Argentina 85% 15% 0%



% change compared with previous month;

What Concerns Saudi Arabia

Concerns for Consumers in Saudi Arabia

Inflation 39% -3% **Unemployment and jobs** 34% -8% Taxes 4% 31% **Climate change** 28% -1% Education 20% -1% Covid-19 18% -3% Moral decline 17% 5% Poverty and social inequality 16% 1% Threats against the 15% 5% environment 14% Healthcare 0% Crime and violence 10% -6% 6% 2% **Immigration control** 5% **Maintaining social relations** -1% 4% 0% Access to credit 1% **Rise of extremism** 3%

Q. Which of the following do you find the most worrying in Saudi Arabia?

11 © Ipsos | 2023 | PCSI September Release KSA



% change compared with previous month; August 2023

Personal Financial Situation

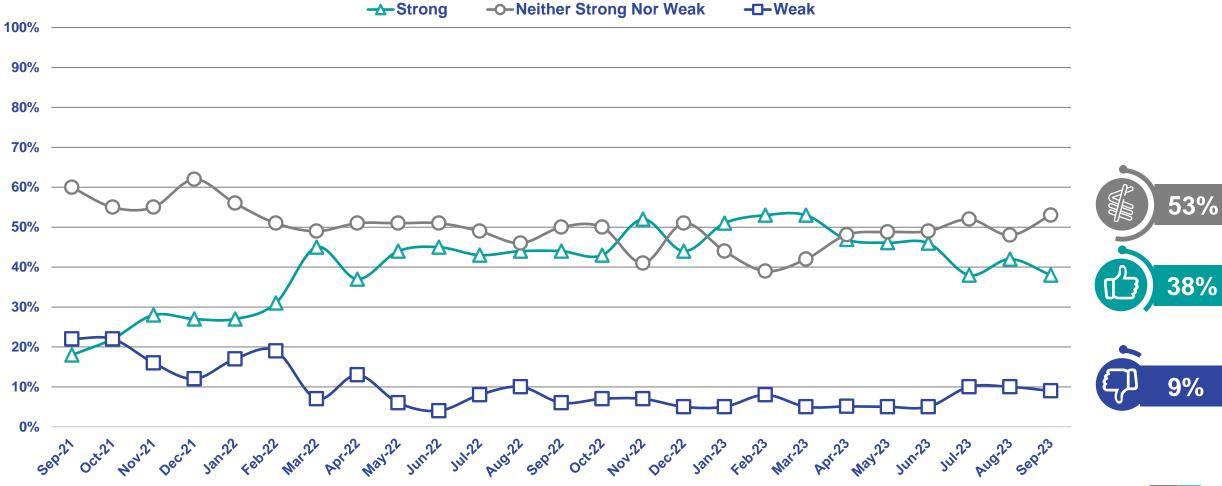


03.

Current Personal Financial Situation

Trending

Q. Rate your current financial situation, using a scale from 1 to 7, where 7 means your personal financial situation is very strong today and 1 means it is very weak.

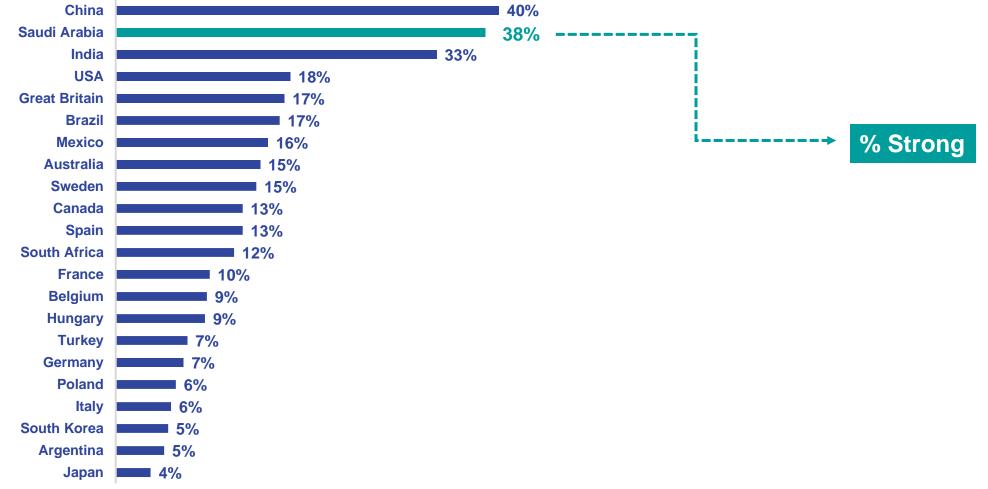




Current Personal Financial Situation

Global Comparison

Q. Rate your current financial situation, using a scale from 1 to 7, where 7 means your personal financial situation is very strong today and 1 means it is very weak.



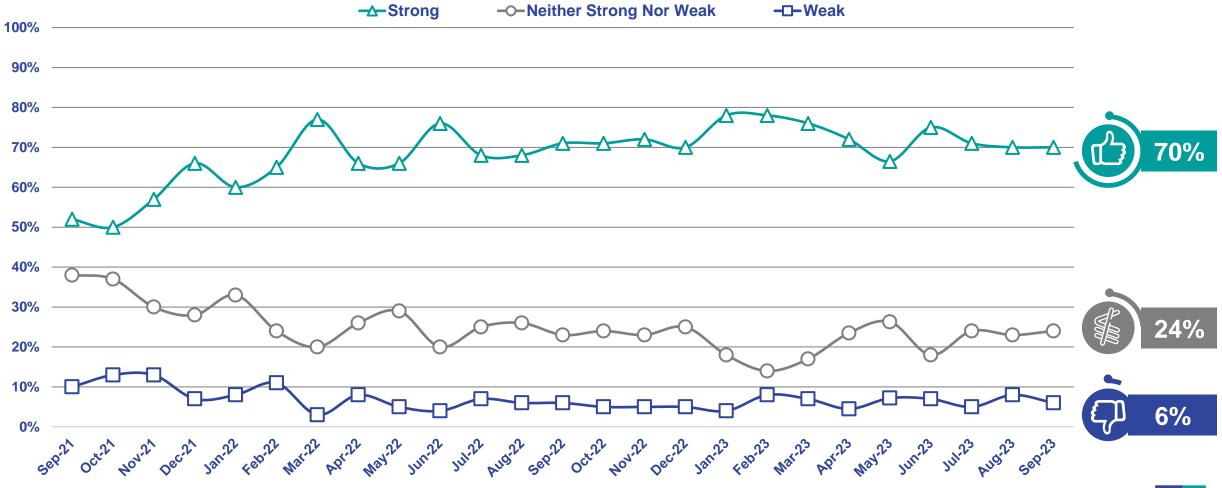
14 – © Ipsos | 2023 | PCSI September Release KSA



Future Personal Financial Situation

Trending

Q. Looking ahead six months from now, do you expect your personal financial situation to be much stronger, somewhat stronger, about the same, somewhat weaker, or much weaker that it is now?







Saudi Arabia's Economic Situation

© Ipsos | 2023 | PCSI September Release KSA

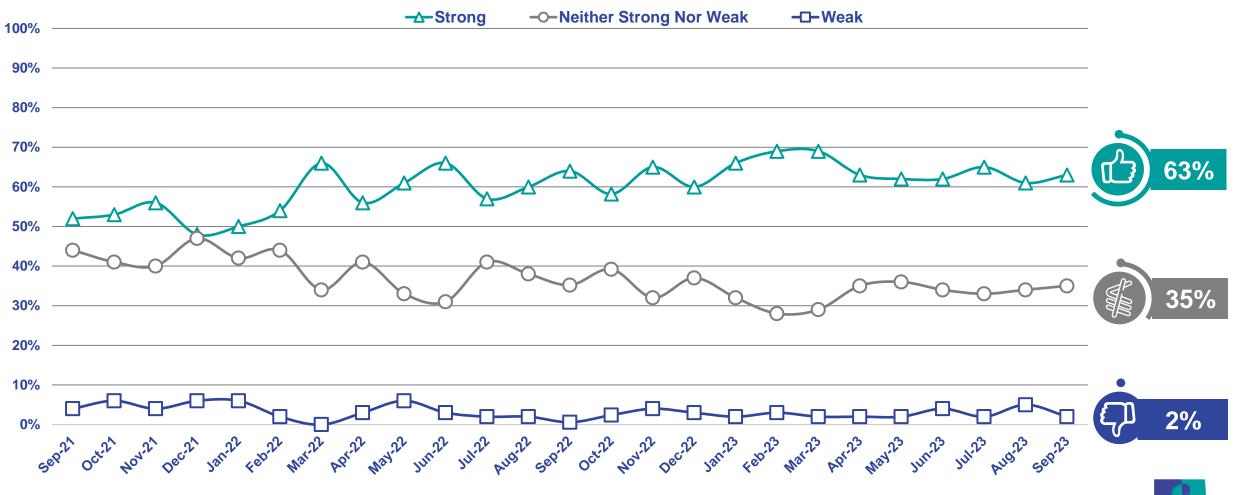
16



Current State of The Economy

Trending

Q: Rate the current state of the economy in your local area using a scale from 1 to 7, where 7 means a very strong economy today and 1 means a very weak economy.

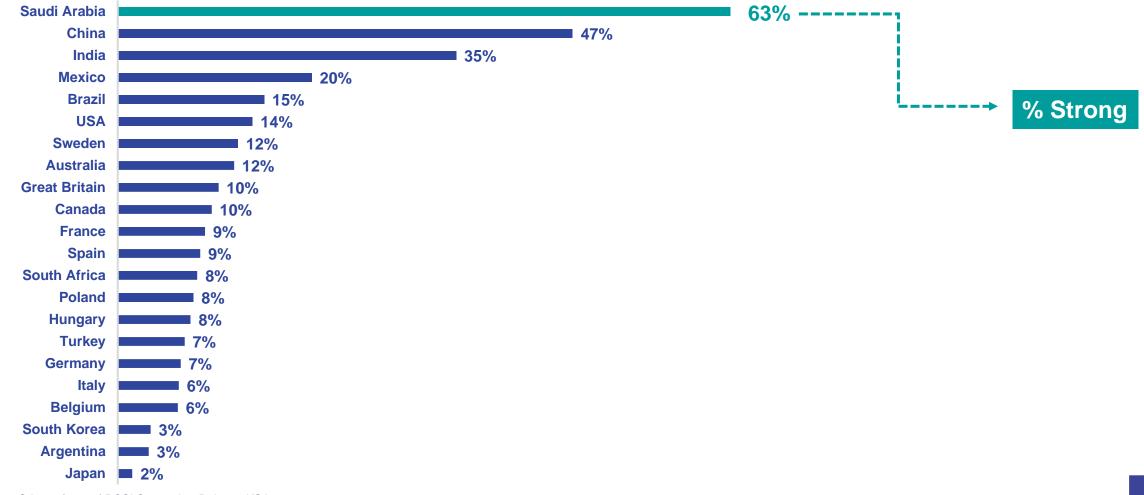


DSO

Current State of The Economy

Global Comparison

Q: Rate the current state of the economy in your local area using a scale from 1 to 7, where 7 means a very strong economy today and 1 means a very weak economy.



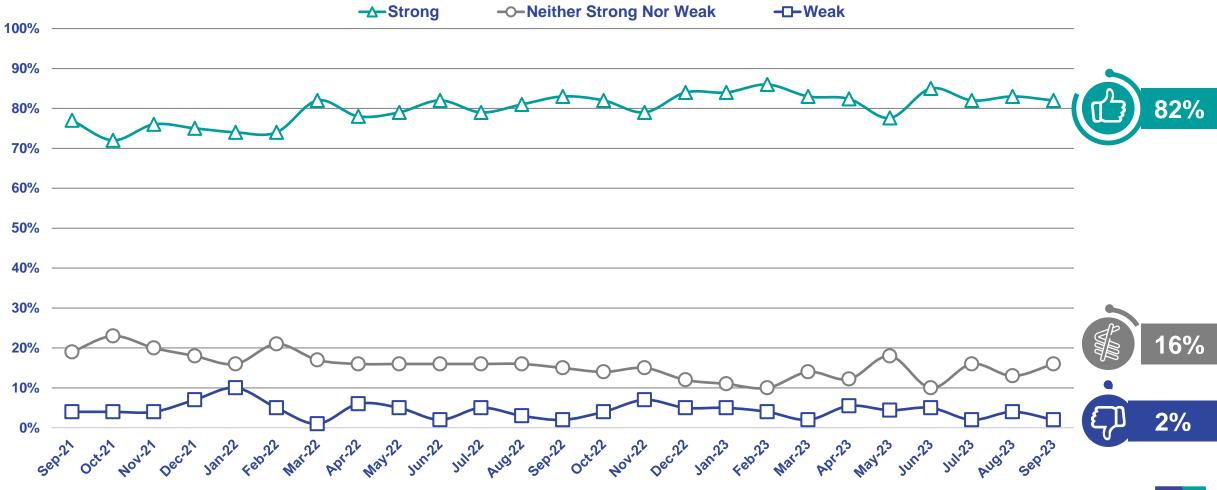
18 – © Ipsos | 2023 | PCSI September Release KSA



Future State of The Economy

Trending


Q. Looking ahead six months from now, do you expect the economy in your local area to be stronger, about the same or weaker than it is now?







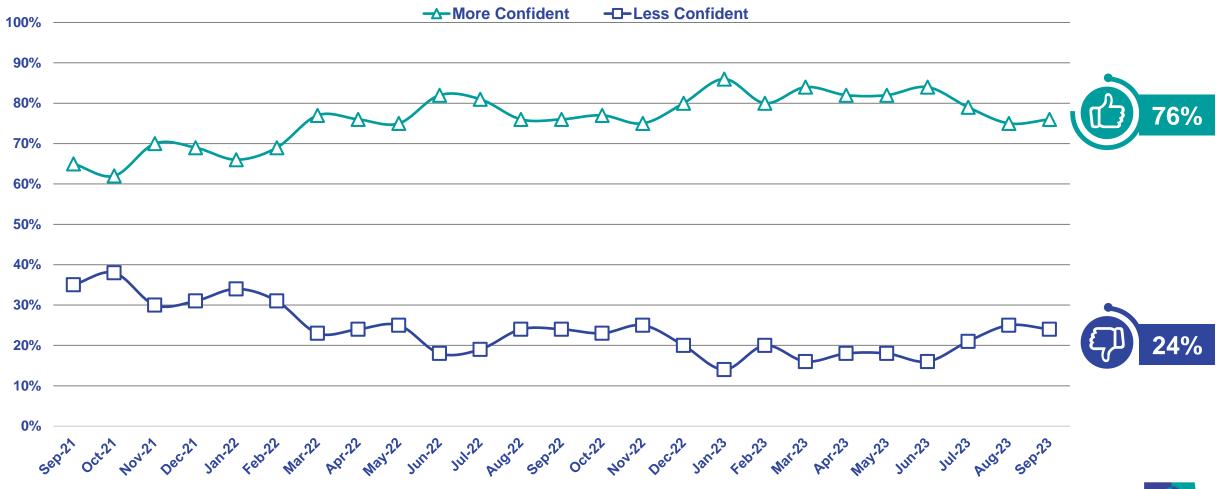
Employment



Job Security

Trending

Q. Compared to 6 months ago, are you now more or less confident about job security for yourself, your family and other people you know personally?

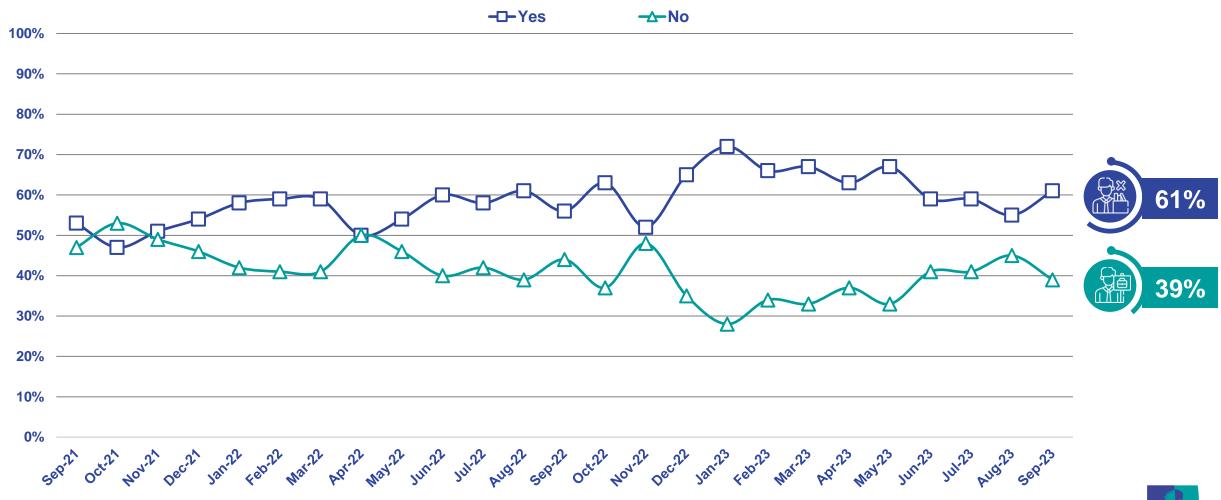




Job Losses In the Past Six Months

Trending

Q. Thinking about the last 6 months, have you, someone in your family or someone else you know personally lost their job as a result of economic conditions?

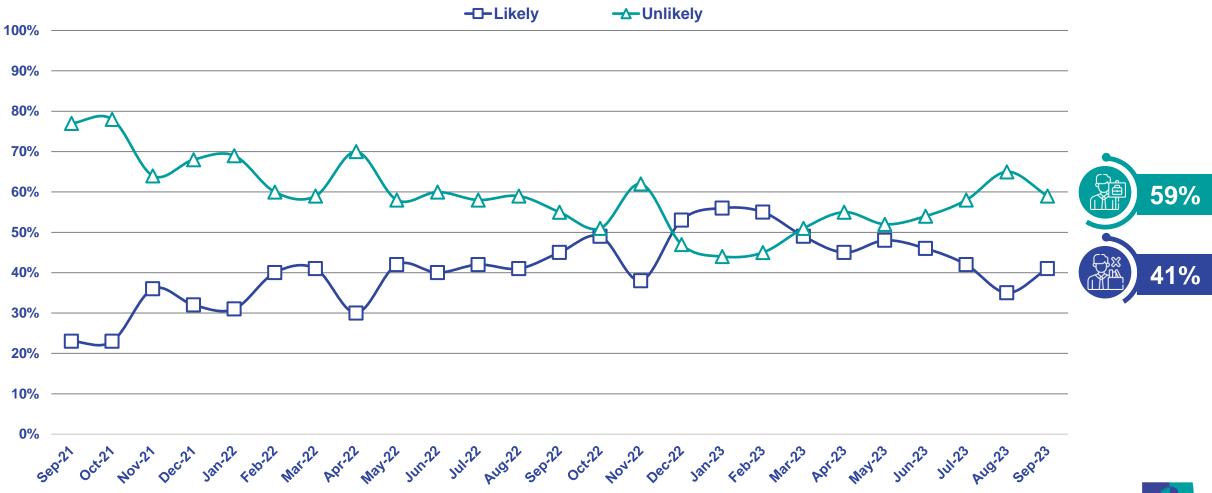


22 - © Ipsos | 2023 | PCSI September Release KSA

Job Losses In the Next Six Months

Trending

Q. Looking ahead at the next six months, how likely is it that you, someone in your family or someone else you know personally will lose their job in the next six months as a result of economic conditions?





06.

Investment Climate

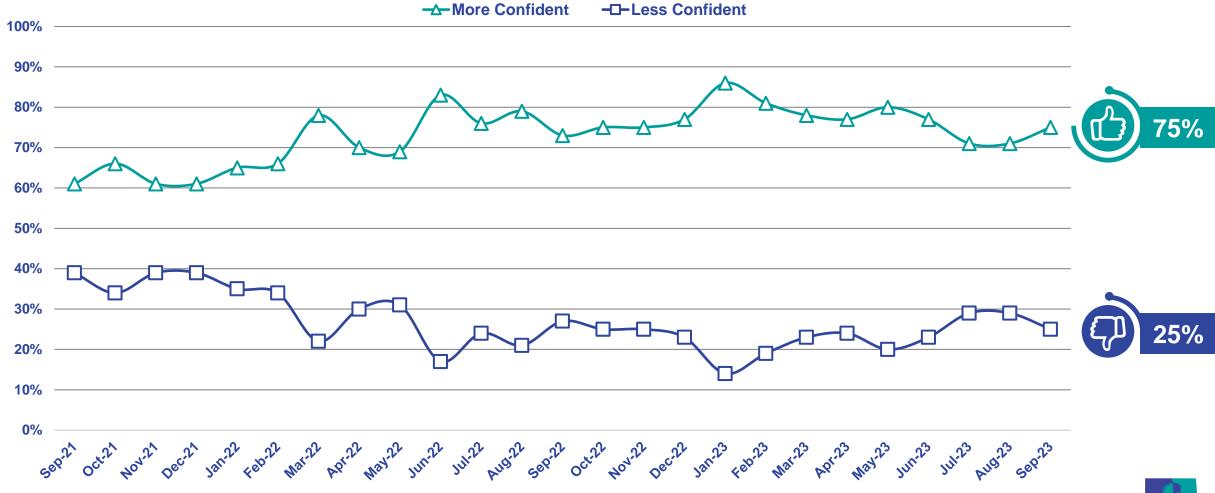




Ability To Invest In The Future

Trending

Q. Compared to 6 months ago, are you NOW more or less confident about your ability to invest in the future, including your ability to save money for your retirement and your children's education?



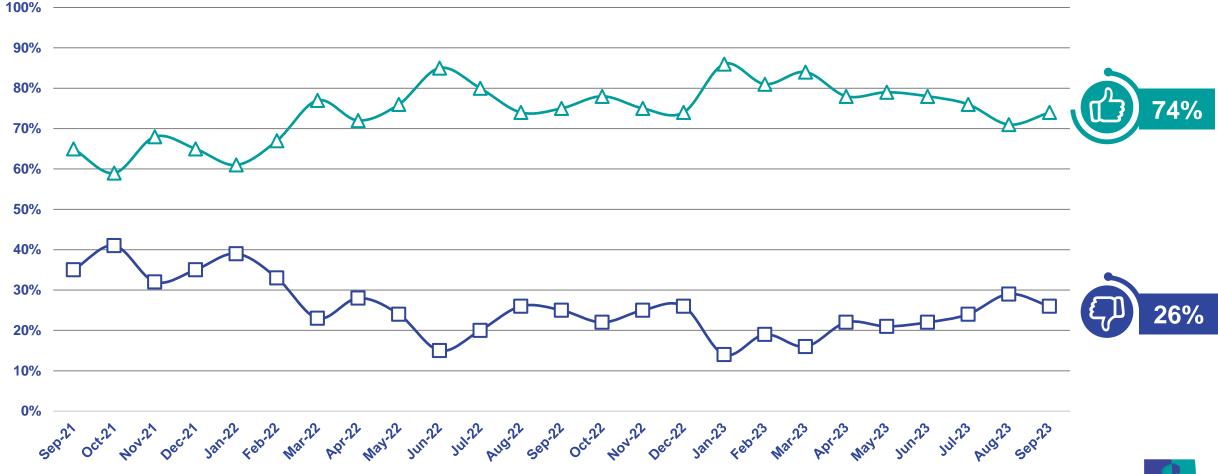


Ability To Make a Major Purchase

Trending

Q. Compared to 6 months ago, are you now more or less comfortable making a major purchase, like a home or car?

More Comfortable Less Comfortable

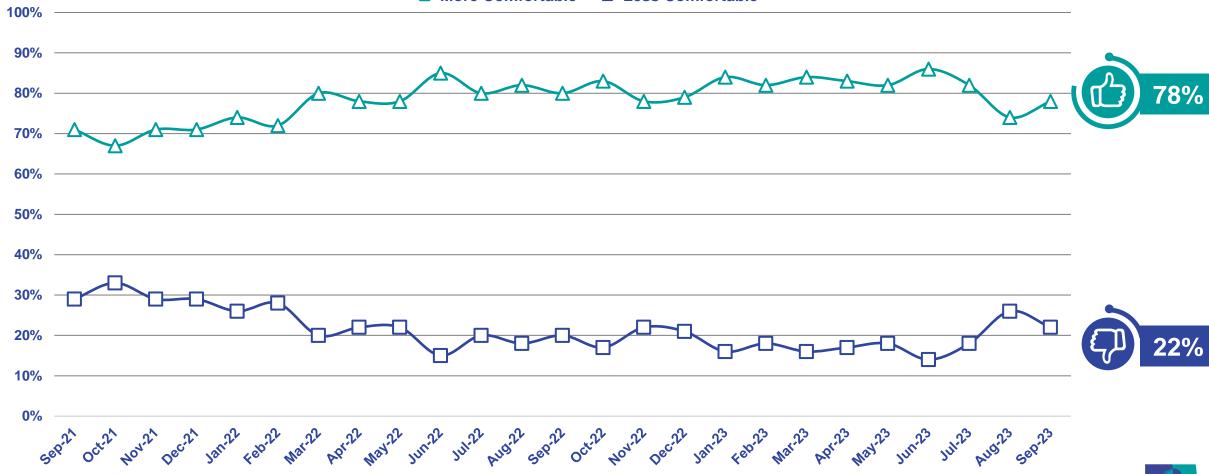


DSO

Buying Household Durables

Trending

Q. Compared to 6 months ago, are you now more or less comfortable making other household purchases?



More Comfortable Less Comfortable



PCSI Deep Dive

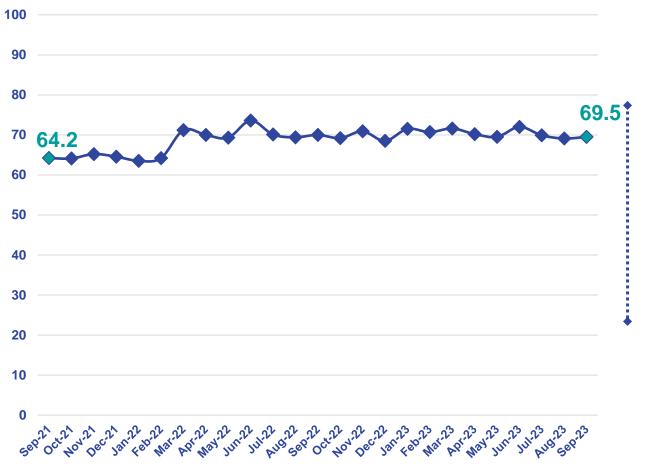




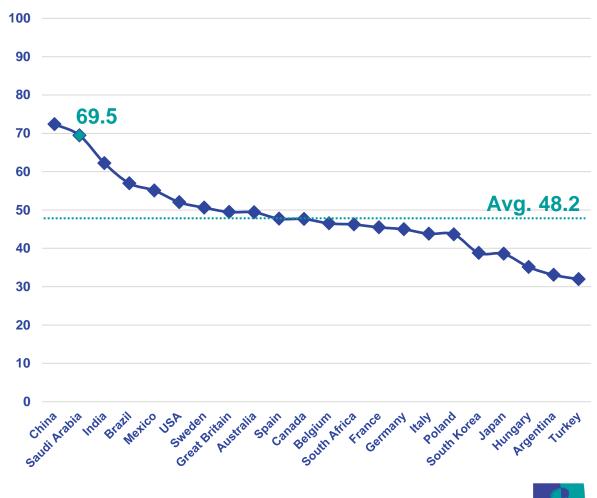


Overall PCSI

Saudi Arabia



Global Comparison



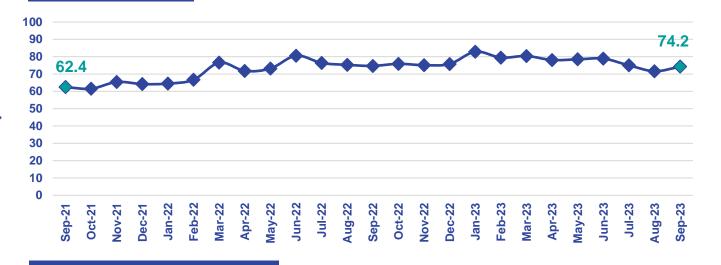
psos

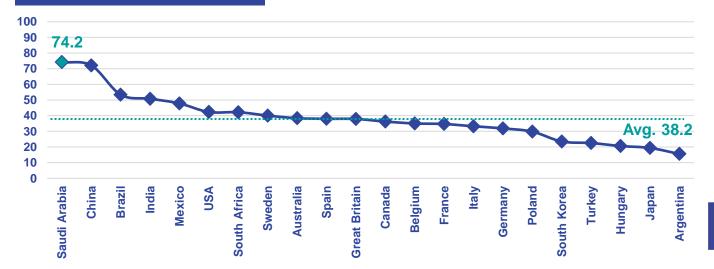


PCSI Personal Financial Conditions

- Compared to 6 months ago, are you NOW more or less comfortable making a major purchase, like a home or car?
- Compared to 6 months ago, are you NOW more or less comfortable making other household purchases?
- Compared to 6 months ago, are you NOW more or less confident about job security for yourself, your family and other people you know personally?
- Compared to 6 months ago, are you NOW more or less confident of your ability to invest in the future, including your ability to save money for your retirement or your children's education?
- Rate your current financial situation, using a scale from 1 to 7, where 7 means your personal financial situation is very strong today and 1 means it is very weak.
- Rate the current state of the economy in your local area using a scale from 1 to 7, where 7 means a very strong economy today and 1 means a very weak economy.

Saudi Arabia



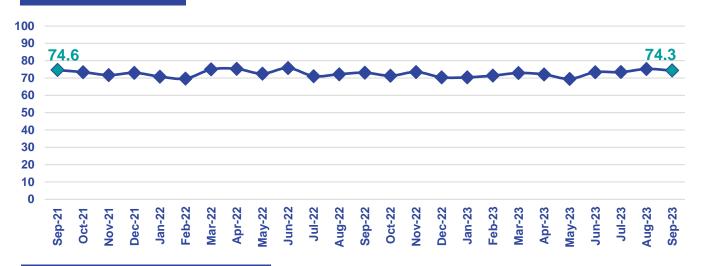


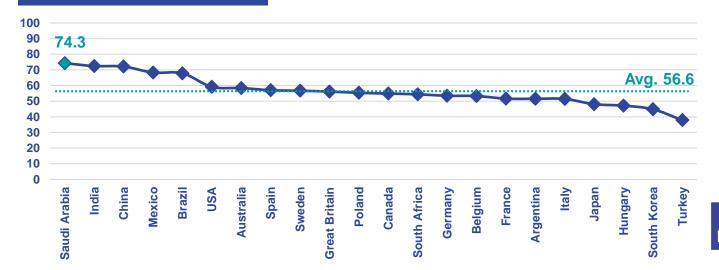
\$

PCSI Economic Expectations

Saudi Arabia

- Now look ahead at the next six months. How likely is it that you, someone in your family or someone else you know personally will lose their job in the next six months as a result of economic conditions?
- Looking ahead six months from now, do you expect the economy in your local area to be much stronger, somewhat stronger, about the same, somewhat weaker, or much weaker than it is now?
- Looking ahead six months from now, do you expect your personal financial situation to be much stronger, somewhat stronger, about the same, somewhat weaker, or much weaker than it is now?



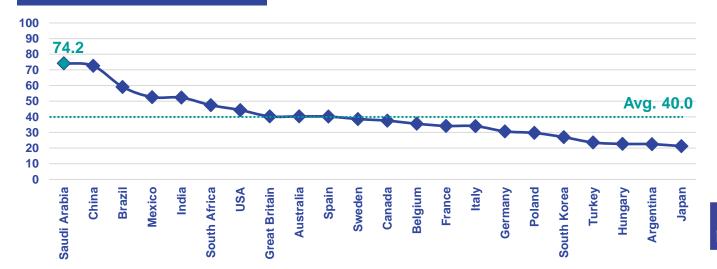




- Compared to 6 months ago, are you NOW more or less comfortable making a major purchase, like a home or car?
- Compared to 6 months ago, are you NOW more or less comfortable making other household purchases?
- Compared to 6 months ago, are you NOW more or less confident of your ability to invest in the future, including your ability to save money for your retirement or your children's education?
- Rate your current financial situation, using a scale from 1 to 7, where 7 means your personal financial situation is very strong today and 1 means it is very weak.
- Looking ahead six months from now, do you expect your personal financial situation to be much stronger, somewhat stronger, about the same, somewhat weaker, or much weaker than it is now?

Saudi Arabia





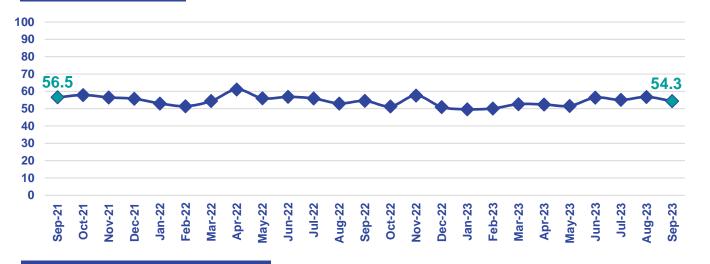
PCSI Employment Confidence

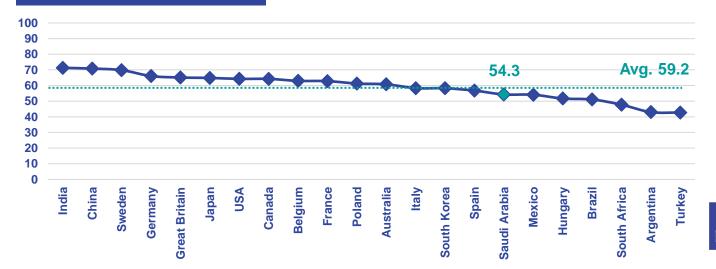
Saudi Arabia

Compared to 6 months ago, are you now more or less confident about job security for yourself, your family and other people you know personally?

10 10

- Thinking about the last 6 months, have you, someone in your family or someone else you know personally lost their job as a result of economic conditions?
- Now look ahead at the next six months. How likely is it that you, someone in your family or someone else you know personally will lose their job in the next six months as a result of economic conditions?





Methodology

- Methodology Self Administered Online Interviews
- Sample Size 500 Respondents
- Age 15 years old and above
- Sample Criteria General Public

The PCSI Index is calculated by utilizing data from the survey results. Responses are divided into aggregated Top Box (Reward) numbers and Bottom Box (Penalty) numbers. Using Shapely Value Analysis, values were generated for the penalty and reward for each question. The magnitude of each question is the difference between the reward and penalty. An Importance factor, which the ultimate weight of the particular question in the index, is the magnitude of each question divided by the total magnitude of all questions. A Top Box Weight for each question. Similarly, the Bottom Weight for each question is calculated by dividing the Reward by the magnitude of each question. Similarly, the Bottom Weight for each question is calculated by dividing the Settem by magnitude of the same. The Index Value for each question is calculated by using the formula: Importance x (Top Box Wt * Top Box %) - (Bottom Box Wt * Bottom box %).





For more information, please contact:

Nicola Qahoush Research Director– Ipsos KSA nicola.qahoush@ipsos.com

Mohamad Jobeilly Research Director – Ipsos KSA mohamad.jobeilly@ipsos.com

GAME CHANGERS

At Ipsos we are passionately curious about people, markets, brands and society. We make our changing world easier and faster to navigate and inspire clients to make smarter decisions. We deliver with security, simplicity, speed and substance.

We are Game Changers

GAME CHANGERS

