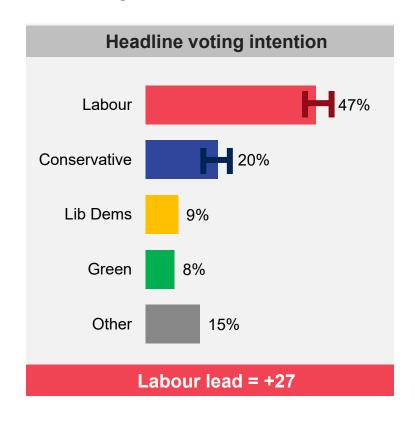
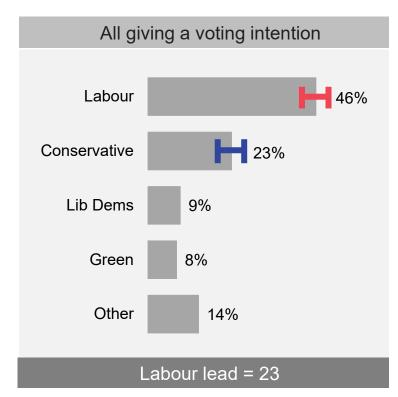


# **Voting Intention:** February 2024

#### How do you intend to vote in the General Election? Will you vote...?







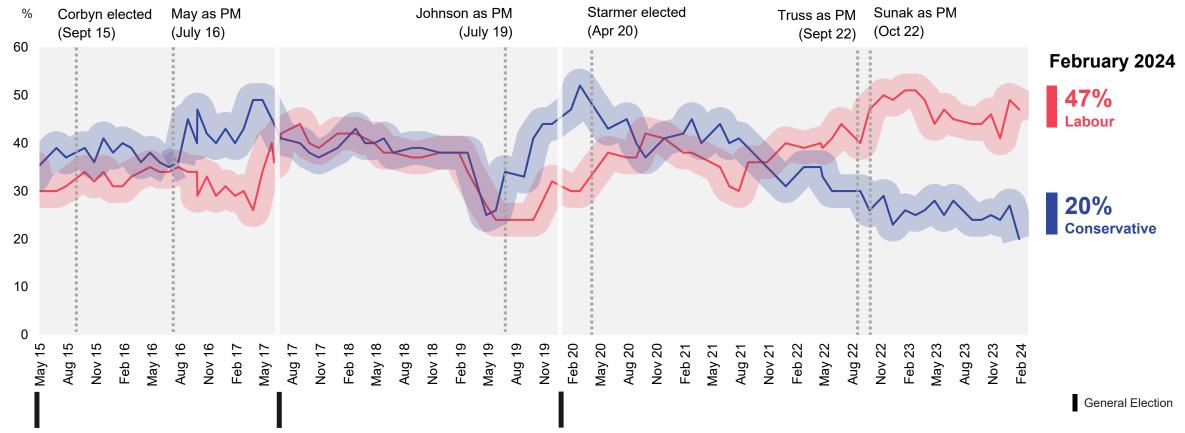
Base: 1,004 British adults 18+, 21-28 February 2024; Headline Voting Intention: all 9/10 certain to vote, always/usually/it depends vote in General Elections = 647. Margin of error is displayed at +/- 4% All polls are subject to a wide range of potential sources of error. On the basis of the historical record of the polls at recent general elections, there is a 9 in 10 chance that the true value of a party's support lies within 4 points of the estimates provided by this poll, and a 2 in 3 chance that they lie within 2 points. This is especially important to keep in mind when calculating party lead figures.





## Headline voting intention: Since the 2015 General Election

How would you vote if there were an election tomorrow?

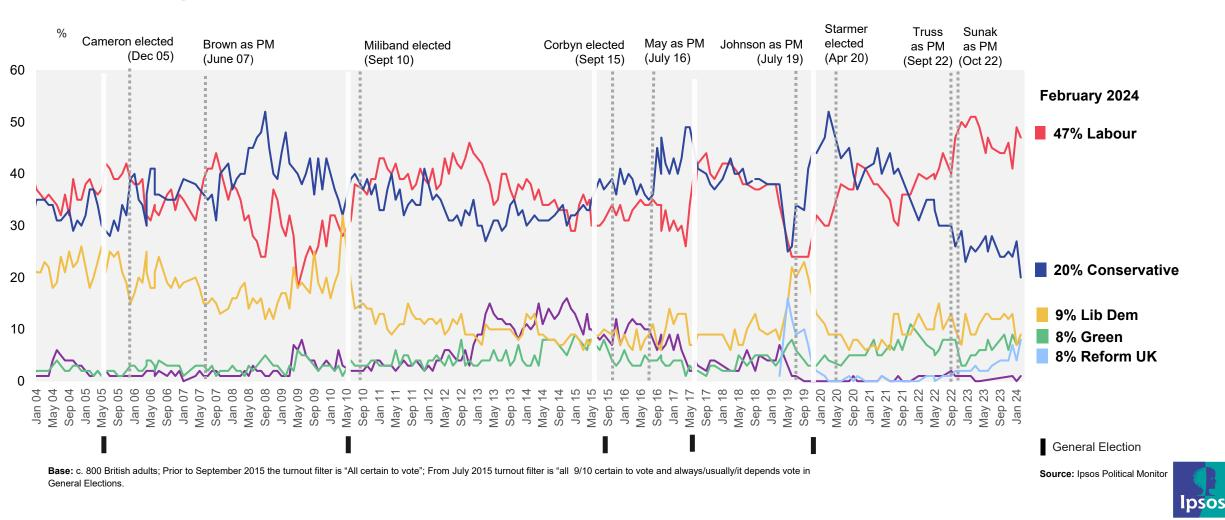


Base: c. :800 British adults 18; Prior to September 2015 the turnout filter is "All certain to vote"; From July 2015 turnout filter is "all 9/10 certain to vote and always/usually/it depends vote in General Elections. Note small change in methodology in approach to prompting Brexit Party in July 2019

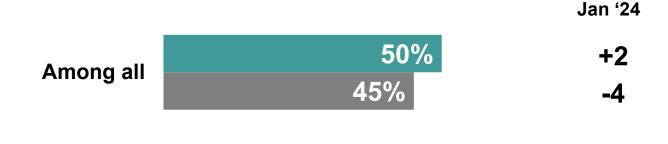


# Headline voting intention: February '04 – February '24

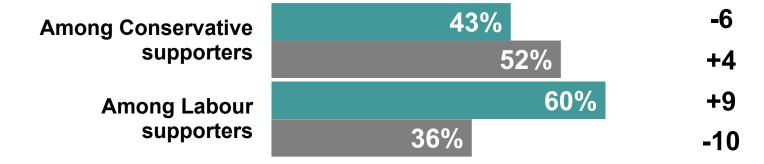
How would you vote if there were an election tomorrow?



# Have people definitely decided who to vote for or might they change their mind?

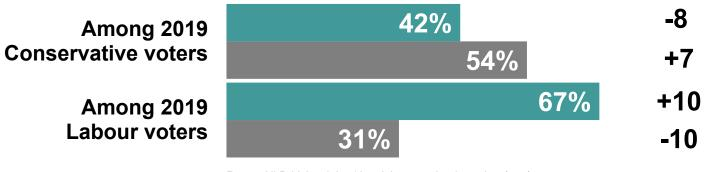


Have you definitely decided to vote for one party or is there a chance you may change your mind before you vote?



**Definitely decided** 

May change mind



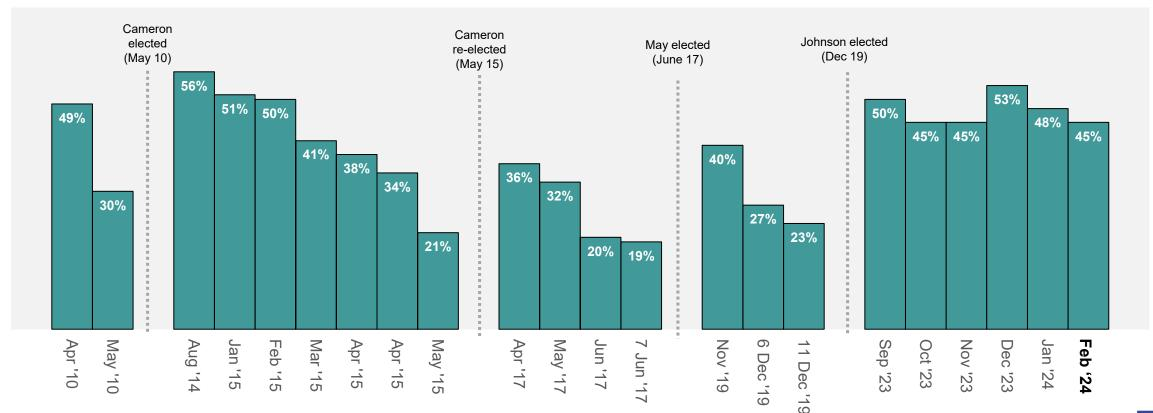
**Base:** All British adults 18+ giving a voting intention (755) 21-28 February 2024 including (327) Labour supporters, (176) Conservative supporters, (225) 2019 Conservative voters and (249) 2019 Labour voters



Change since

## Which party to vote for? % May change mind

Have you definitely decided to vote for one party or is there a chance you may change your mind before you vote?



**Base:** All British adults 18+ giving a voting intention (755)

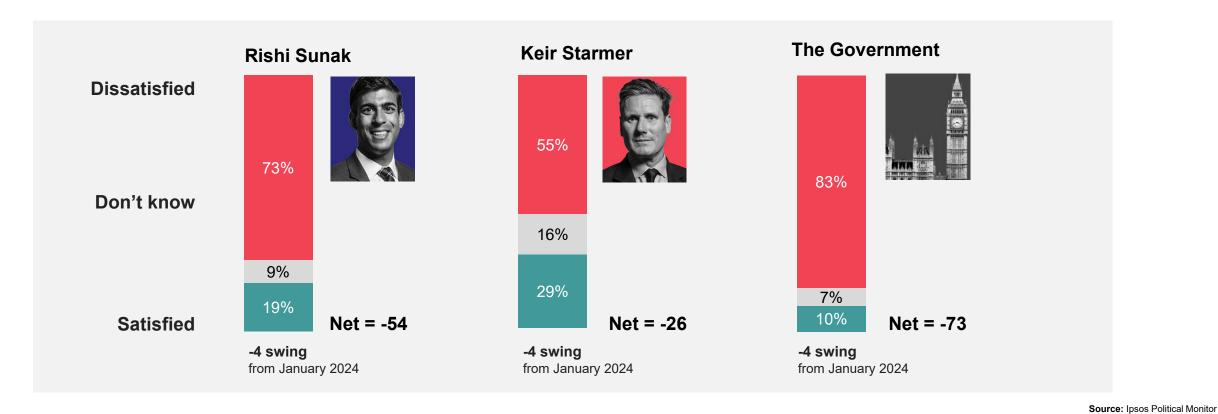






## Satisfaction with leaders and the Government: February 2024

Are you satisfied or dissatisfied with the way.... is running the country / doing his job as Prime Minister /Leader of the Labour Party?



lpsos

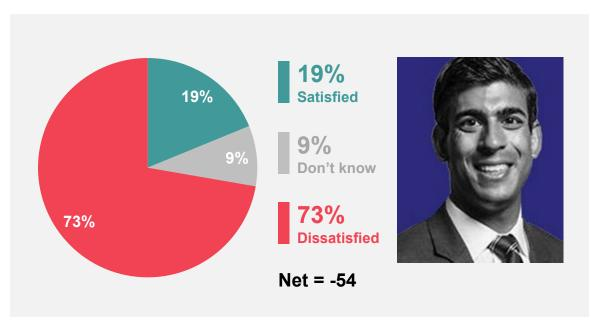
Base: 1,004 British adults 18+, 21-28 February 2024. Swing is calculated as the average of change in % "satisfied" and % "dissatisfied"

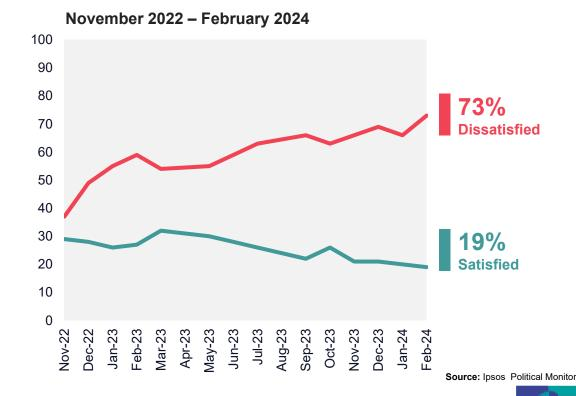
# Rishi Sunak: Satisfaction

Are you satisfied or dissatisfied with the way Rishi Sunak is doing his job as Prime Minister?

#### February 2024

#### Among all

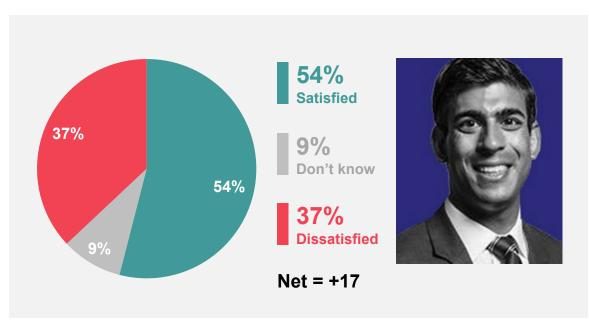




# Rishi Sunak: Satisfaction amongst Conservative supporters

Are you satisfied or dissatisfied with the way Rishi Sunak is doing his job as Prime Minister?

#### February 2024

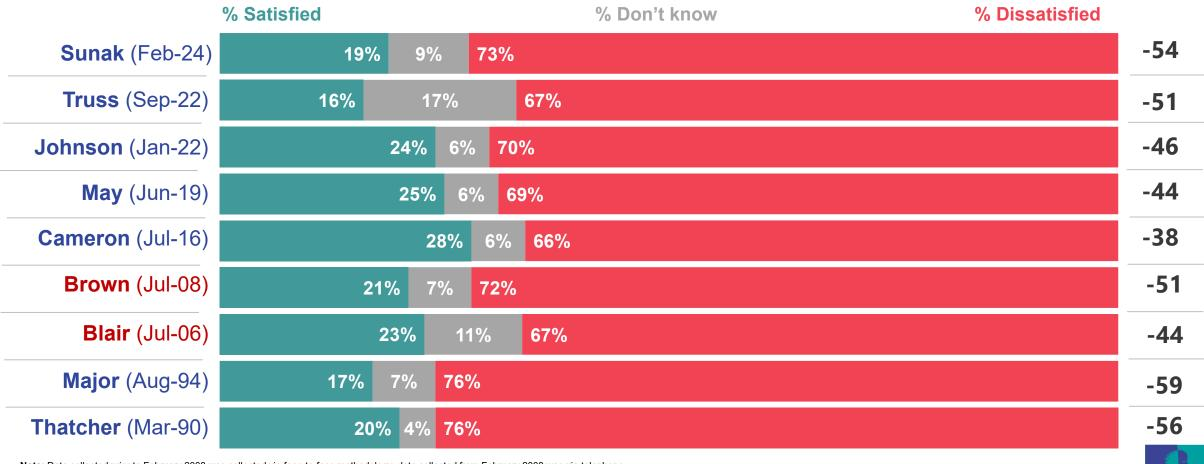


Base: 176 Conservative party supporters aged 18+, 21-28 February 2024



# Satisfaction with Prime Minister: Worst Ipsos rating as Prime Minister

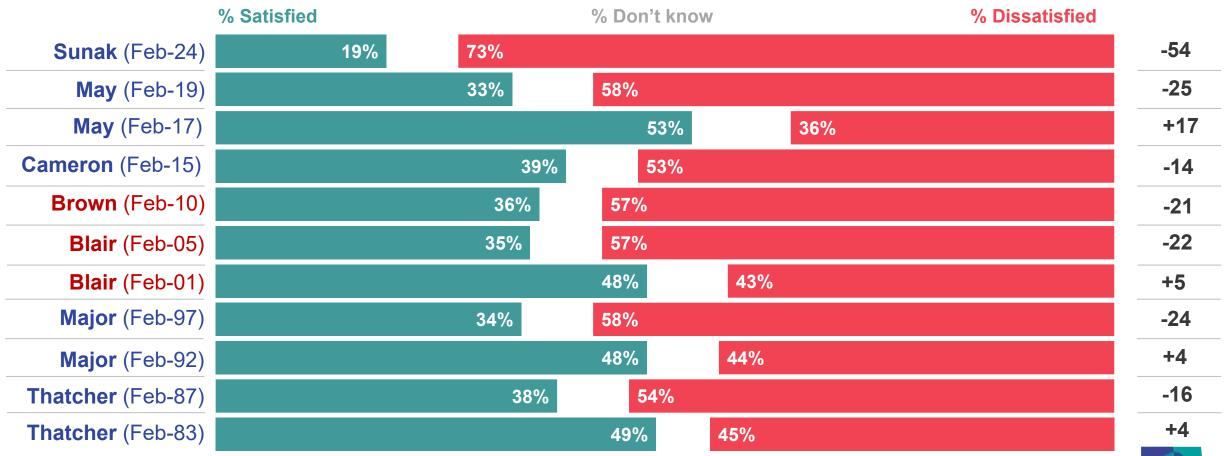
How satisfied or dissatisfied are you with the way ... is doing his/her job as Prime Minister?



**Note:** Data collected prior to February 2008 was collected via face-to-face methodology; data collected from February 2008 was via telephone **Base:** c.1.000 British adults each month

# Satisfaction with Prime Minister: February of an election year

How satisfied or dissatisfied are you with the way ... is doing his/her job as Prime Minister?

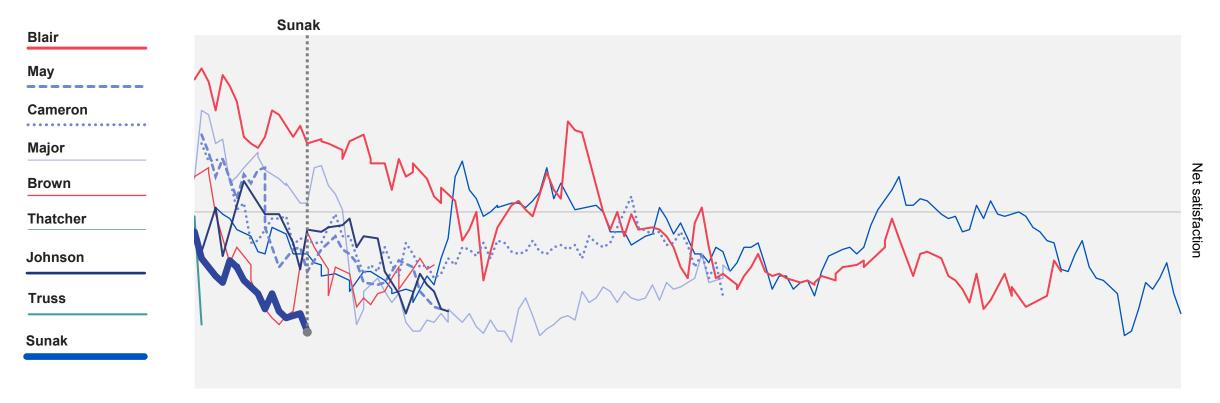


Note: Data collected prior to February 2008 was collected via face-to-face methodology; data collected from February 2008 was via telephone Base: c.1.000 British adults each month



## **Net satisfaction with Prime Ministers (1979-2024)**

How satisfied or dissatisfied are you with the way ... is doing his/her job as Prime Minister?



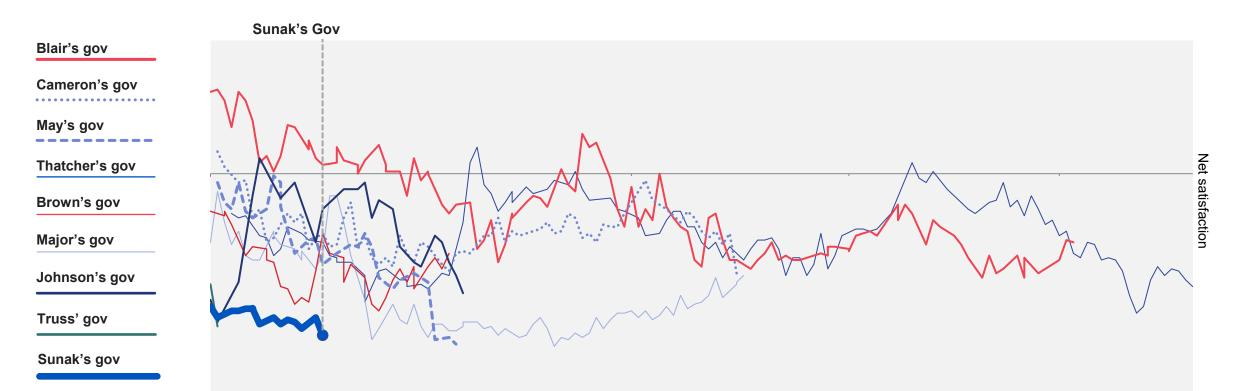
Number of months after becoming prime minister

Note: Data collected prior to September 2008 was collected via face-to-face methodology; data collected from September 2008 was via telephone Base: c.1,000 British adults each month



## Net satisfaction with the Government (1979 – 2024)

How satisfied or dissatisfied are you with the way the government is running the country?



Number of months after assuming government

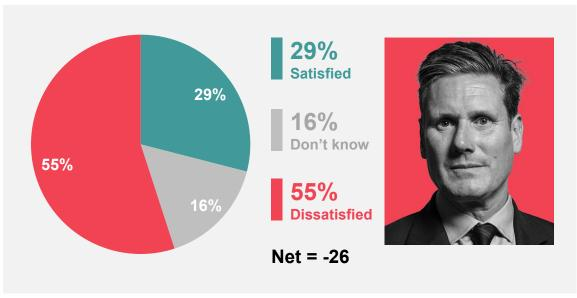
Note: Data collected prior to September 2008 was collected via face-to-face methodology; data collected from September 2008 was via telephone Base: c.1,000 British adults each month



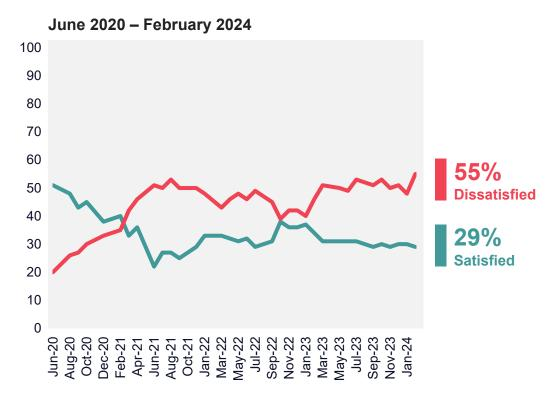
# **Keir Starmer: Satisfaction**

Are you satisfied or dissatisfied with the way Keir Starmer is doing his job as leader of the Labour Party?

#### February 2024



Base: 1,004 British adults 18+, 21-28 February 2024.

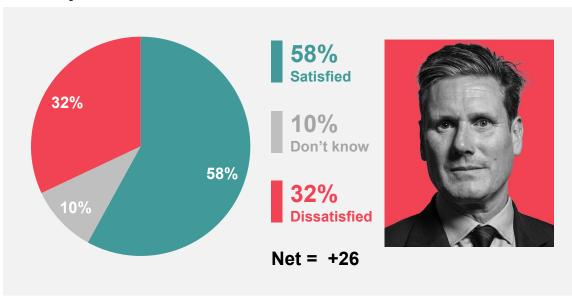




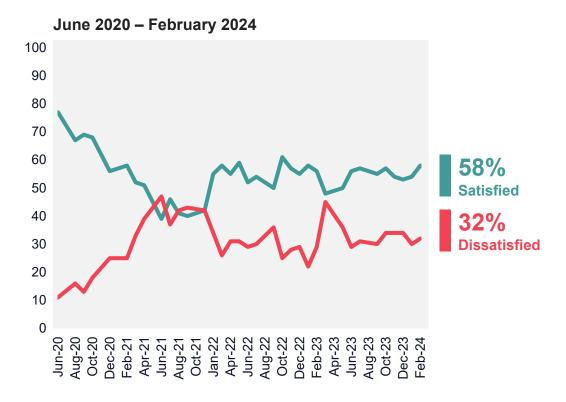
# **Keir Starmer: Satisfaction amongst Labour supporters**

Are you satisfied or dissatisfied with the way Keir Starmer is doing his job as leader of the Labour Party?

#### February 2024



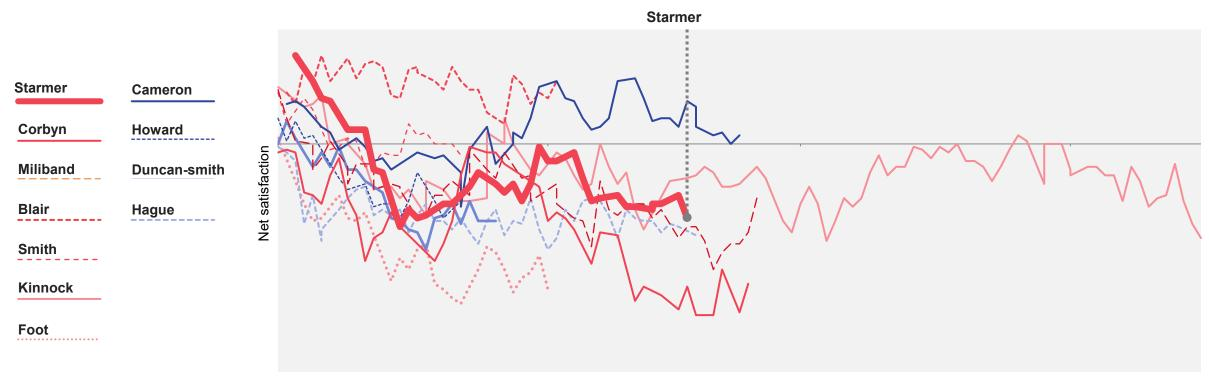
Base: 327 Labour Party supporters aged 18+, 21-28 February 2024





# **Net satisfaction with Opposition Leaders** (1980 – 2024)

How satisfied or dissatisfied are you with the way ... is doing his job as leader of the ... Party?



Number of months after becoming opposition leader

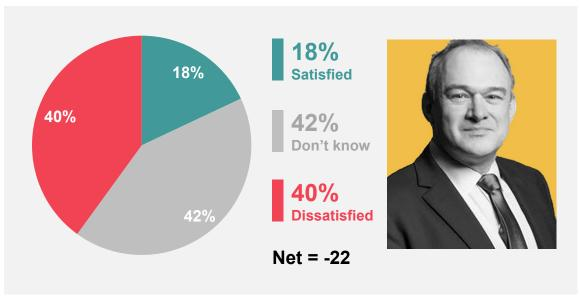
Note: Data collected prior to September 2008 was collected via face-to-face methodology; data collected from September 2008 was via telephone Base: c.1,000 British adults each month



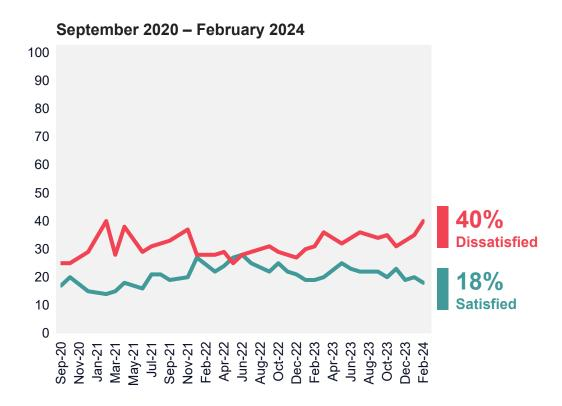
# **Ed Davey: Satisfaction**

Are you satisfied or dissatisfied with the way Ed Davey is doing his job as leader of the Liberal Democrats?

#### February 2024



Base: 1,004 British adults 18+, 21-28 February 2024.



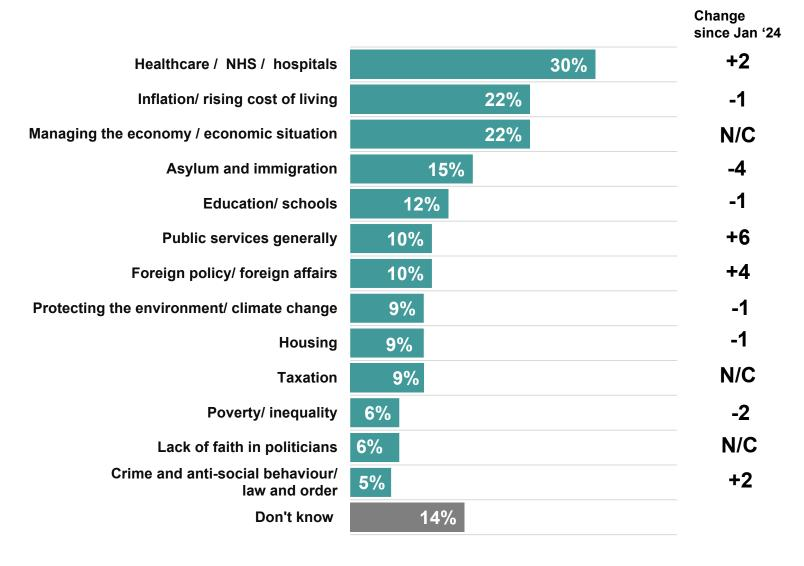




# Which issues will help decide your vote?

Looking ahead to the next General Election, which, if any, issues do you think will be very important to you in helping you decide which party to vote for?

© Ipsos | Ipsos Political Monitor | February 2024

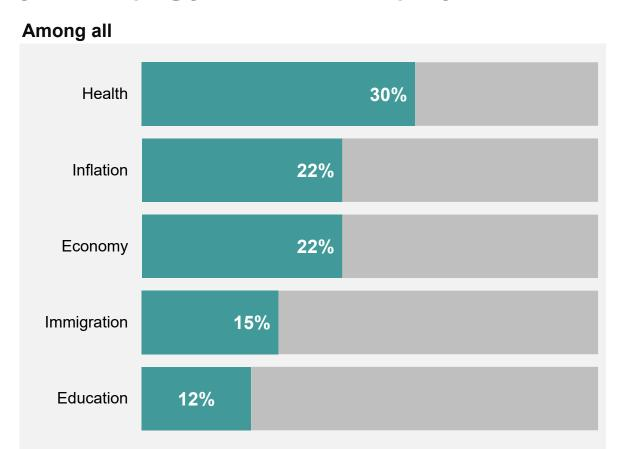


Base: 1,004 British adults 18+, 21-28 February 2024.. \*This chart only shows issues which were mentioned by at least 5%. For the full list of issues, please see the full data tables.

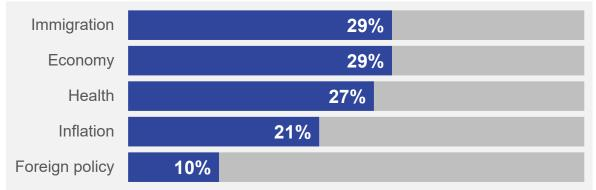


## Which issues will help decide your vote? Top five issues

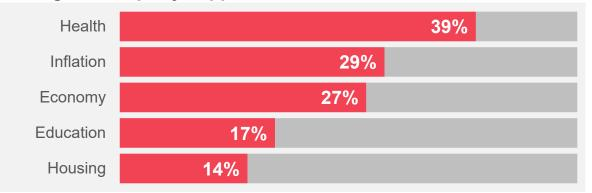
Looking ahead to the next General Election, which, if any, issues do you think will be very important to you in helping you decide which party to vote for?



#### **Among Conservative party supporters**



#### **Among Labour party supporters**



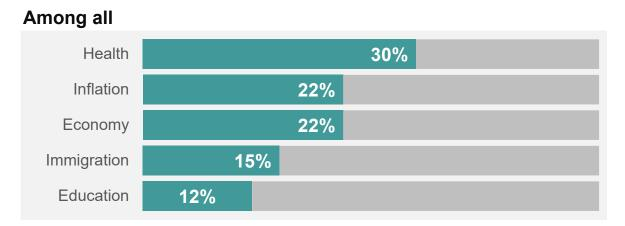
Base: 1,004 British adults 18+, 21-28 February 2024., including Conservative supporters (176), Labour supporters (327)

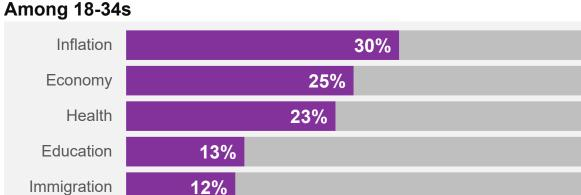


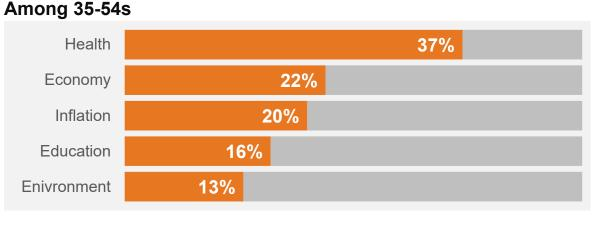
## Which issues will help decide your vote? Top five issues

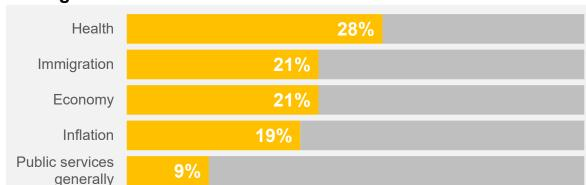
Looking ahead to the next General Election, which, if any, issues do you think will be very important to you in helping you decide which party to vote for?

Among 55+









Base: 1,004 British adults 18+, 21-28 February 2024, including 18-34 year olds (237), 35-54 (323), 55+ (444).



### Which issues will help decide your vote? Trend

Looking ahead to the next General Election, which, if any, issues do you think will be very important to you in helping you decide which party to vote for?

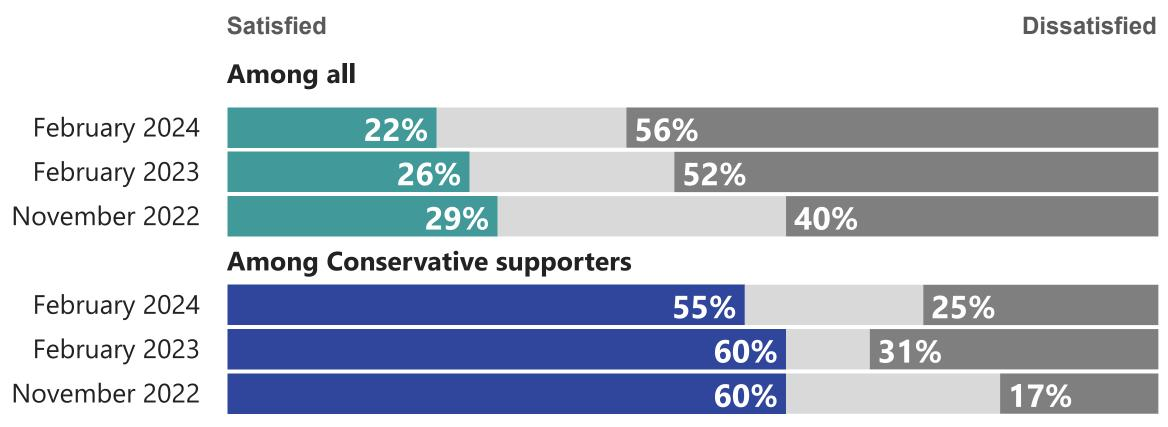
	June 2001	March 2010	Apr 2015	May 2017	Dec 2019	Jan 2024	Feb 2024
1st	Healthcare / NHS/ 50%	Managing the economy 32%	Healthcare / NHS 47%	Healthcare / NHS 43%	Europe /EU/ Brexit 55%	Healthcare / NHS 28%	Healthcare / NHS 30%
2nd	Education / schools 39%	Healthcare / NHS 26%	Managing the economy 35%	EU / Brexit 42%	Healthcare / NHS 52%	Inflation/ cost of living 23%	Inflation/ cost of living 22%
3rd	EU / Brexit 14%	Education / schools 23%	Education / schools 24%	Education / schools 22%	Education / schools 22%	Managing the economy 22%	Managing the economy 22%
4th	Taxation 11%	Asylum / immigration 14%	Asylum / Immigration 19%	Managing the economy 16%	Climate change 11%	Asylum and immigration 19%	Asylum and immigration 15%
5th	Managing the economy 7%	Taxation 12%	<b>Taxation</b> 16%	Asylum / immigration 12%	Managing the economy 10%	Education / schools 13%	Education / schools 12%

lpsos

Base: 1,004 British adults 18+, 21-28 February 2024. C 1,000 British Adults 18+ each wave.

### **Jeremy Hunt: Satisfaction**

Can you tell me whether you are satisfied or dissatisfied with the way Jeremy Hunt is doing his job as Chancellor of the Exchequer?

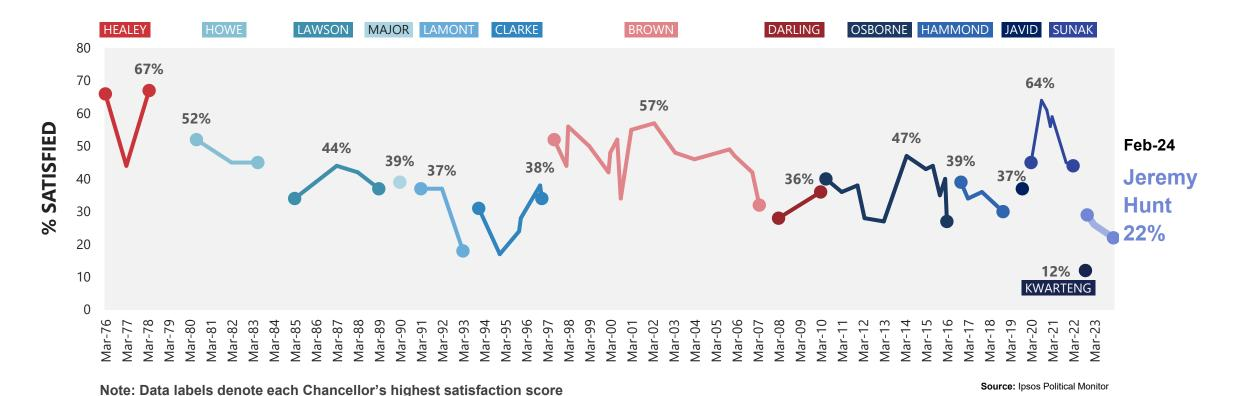


Base: 1,004 British adults 18+, 21-28 February 2024, including (176) Conservative supporters



## Satisfaction with the Chancellor of the Exchequer: 1976-2023

Can you tell me whether you are satisfied or dissatisfied with the way ... is doing his job as Chancellor of the Exchequer?

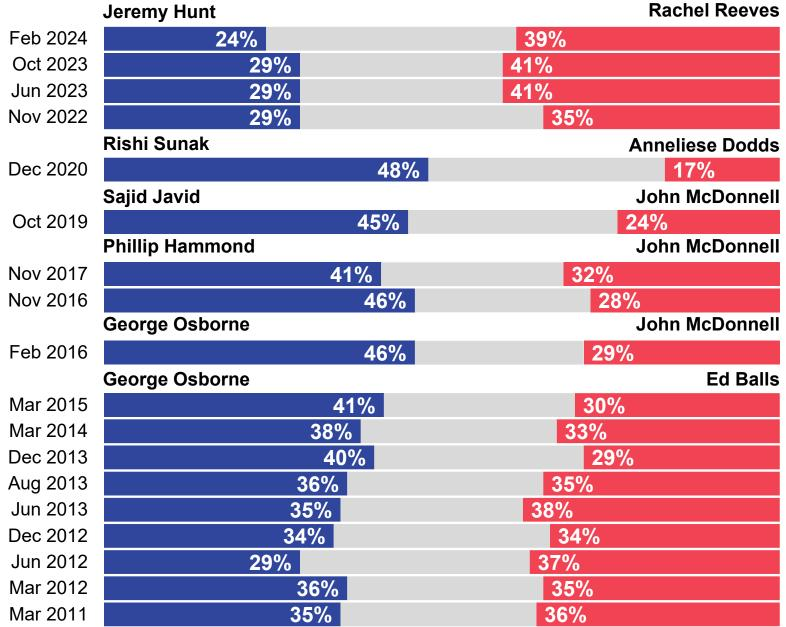


Base: c.1,000 British adults 18+ each month



# Most capable Chancellor: 2011-2023

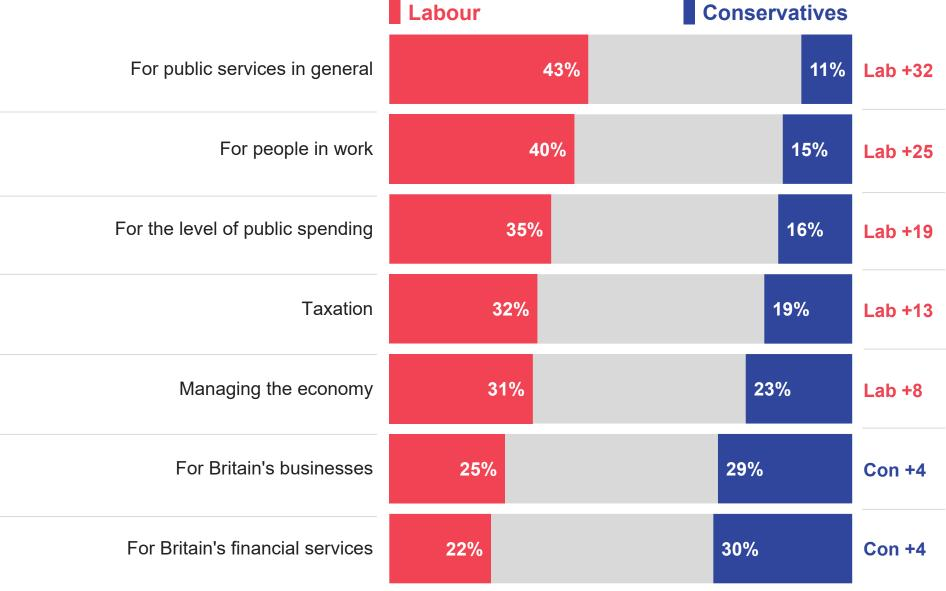
Who do you think would make the most capable Chancellor, the Conservative's Jeremy Hunt, or Labour's Rachel Reeves?





# Best party on key issues

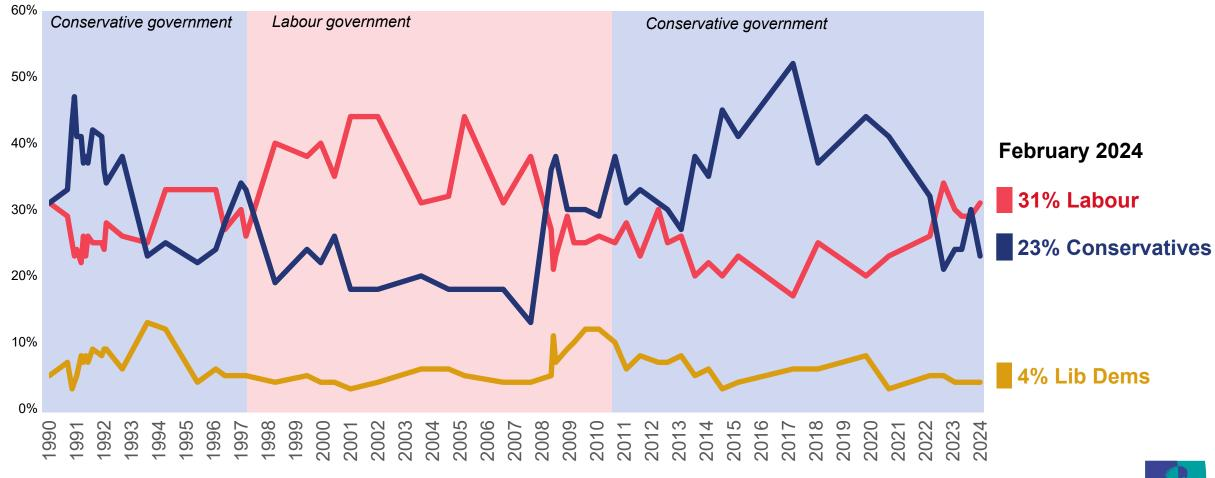
Which party do you think has the best policies on ... the Conservatives, Labour, Liberal Democrats, or some other party?





## Best party on managing the economy: 1990-2024

Which party do you think has the best policies on managing the economy, the Conservatives, Labour, Liberal Democrats or some other party?



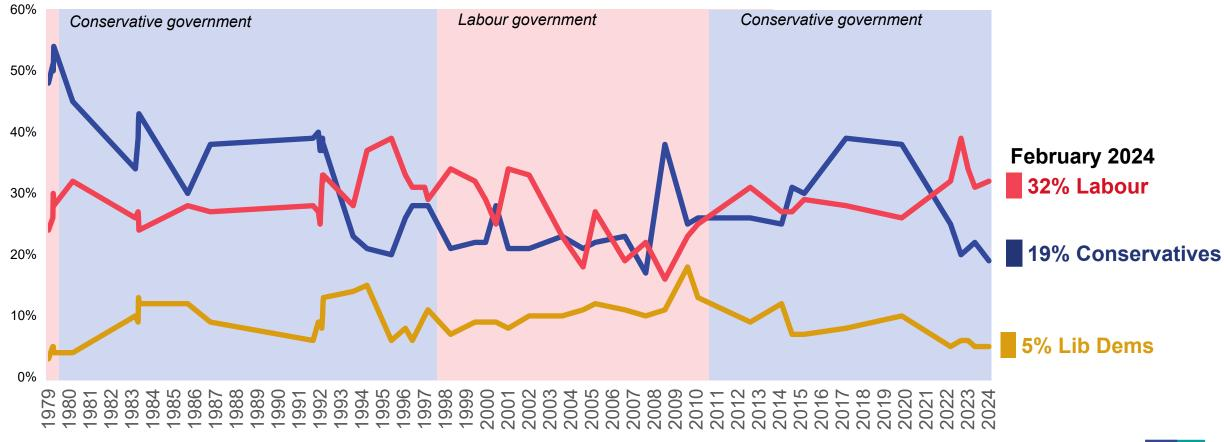
Latest wave base: 1,004 British adults 18+, 21-28 February 2024. c.1000 people asked each wave.

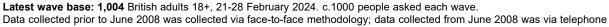
Data collected prior to June 2008 was collected via face-to-face methodology; data collected from June 2008 was via telephone



### Best party on taxation: 1979-2024

Which party do you think has the best policies on taxation, the Conservatives, Labour, Liberal Democrats or some other party?

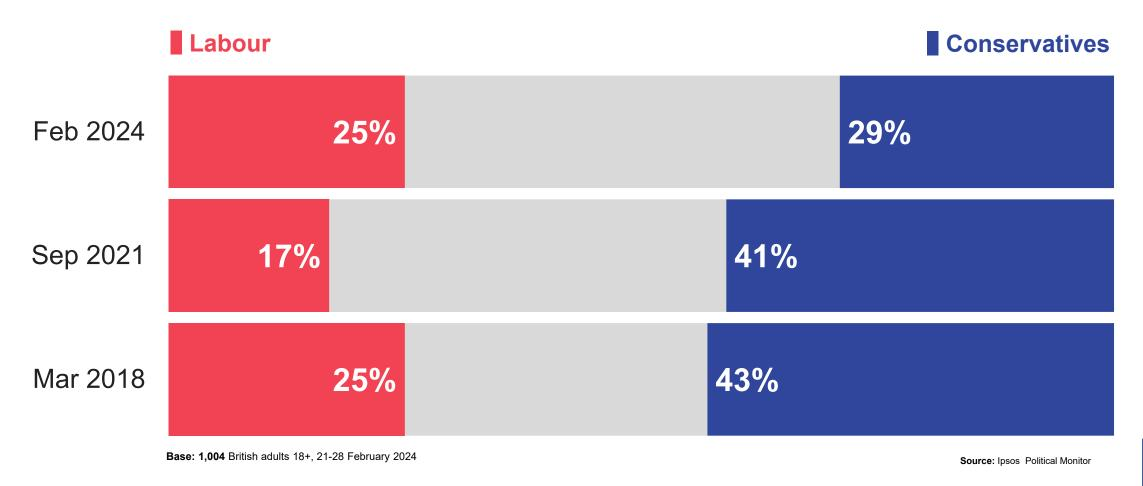






## Best party on for Britain's businesses: 2018-2024

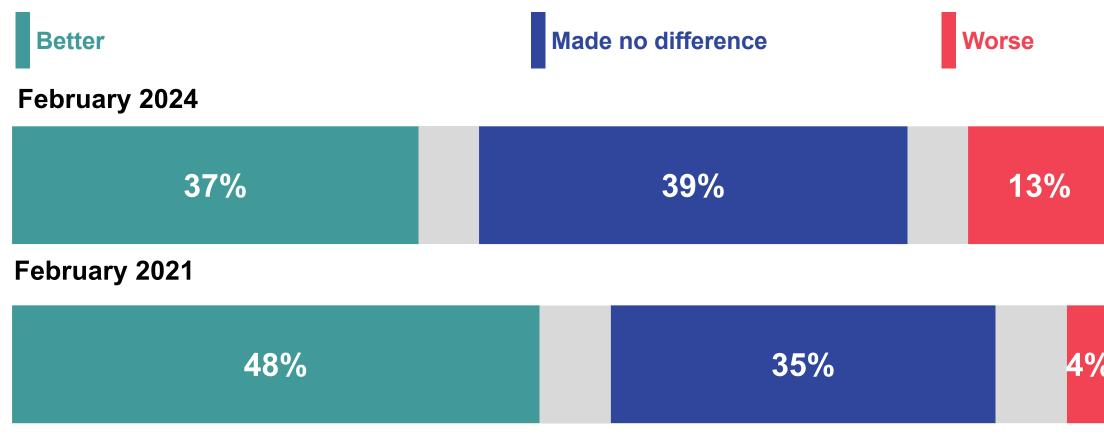
Which party do you think has the best policies on reducing the cost of living, the Conservatives, Labour, Liberal Democrats or some other party?





## Has Keir Starmer changed Labour for the better or worse?

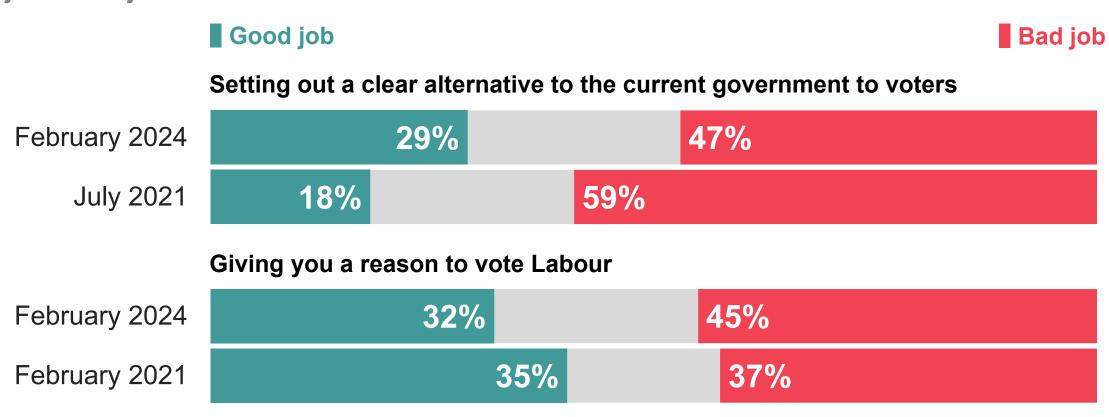
Taking everything into account, do you think that since he became leader Keir Starmer has changed the Labour Party for the better, for the worse, or has he made no difference?





### Keir Starmer's leadership

We would now like to ask you some questions about Keir Starmer's leadership of the Labour Party. Would you say that the Labour Party led by Keir Starmer has done a good job or bad job at...?





### **Keir Starmer: Decisive or indecisive?**

Would you describe Keir Starmer as decisive or indecisive?





## What do the party leaders stand for?

To what extent do you agree or disagree with the following statements?

I don't know what ... stands for



Disagree

#### **Keir Starmer**



#### Rishi Sunak

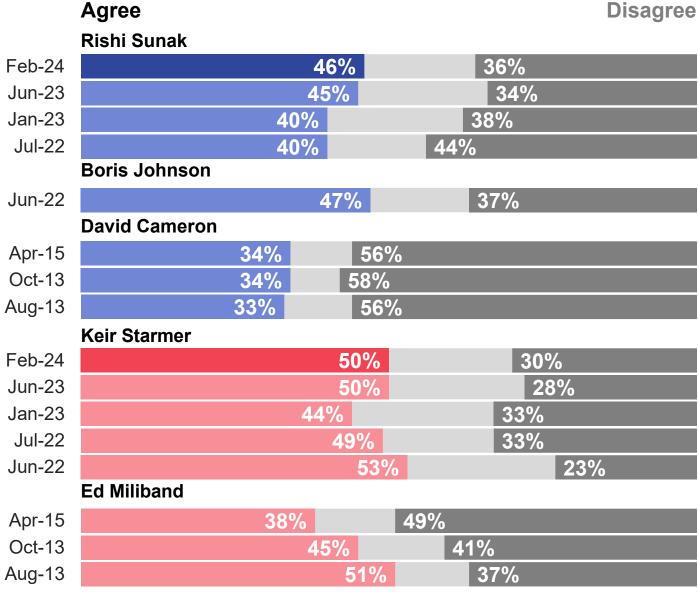




# What do the party leaders stand for? Trends

To what extent do you agree or disagree with the following statements?

I don't know what ... stands for





# psos

## February 2024 Political Monitor

#### For more information

Gideon Skinner
Research Director
gideon.skinner@ipsos.com

Keiran Pedley
Research Director
keiran.pedley@ipsos.com

Cameron Garrett
Research Manager
cameron.garrett@ipsos.com

Ben Roff Research Executive ben.roff@ipsos.com

