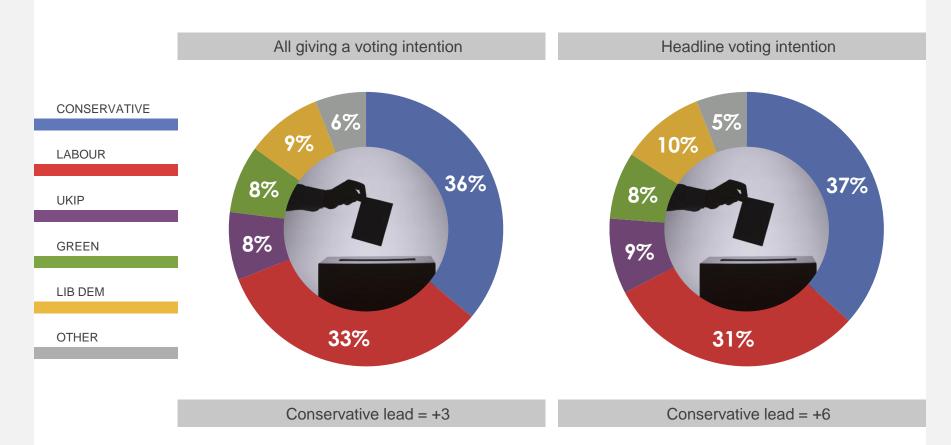


2015 VOTINGINTENTIONS



HOW WOULD YOU VOTE IF THERE WERE A GENERAL ELECTION TOMORROW?



Base Base: 1,026 British adults 18+, 18th –20th July 2015, all 9/10 certain to vote and always/usually/it depends vote in General Elections = 748 Headline voting intention is based on a method that would have given most accurate results in the 2015 GE; this is an interim measure whilst our internal review is carried out.

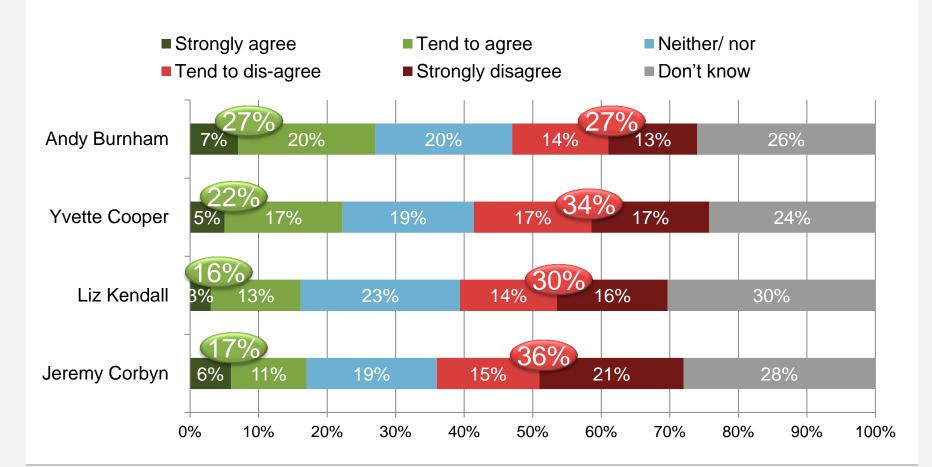


2015 FUTURE LEADERS?



Future Prime Ministers? – Labour contenders

ON BALANCE, DO YOU AGREE OR DISAGREE THAT... HAS WHAT IT TAKES TO BE A GOOD PRIME MINISTER

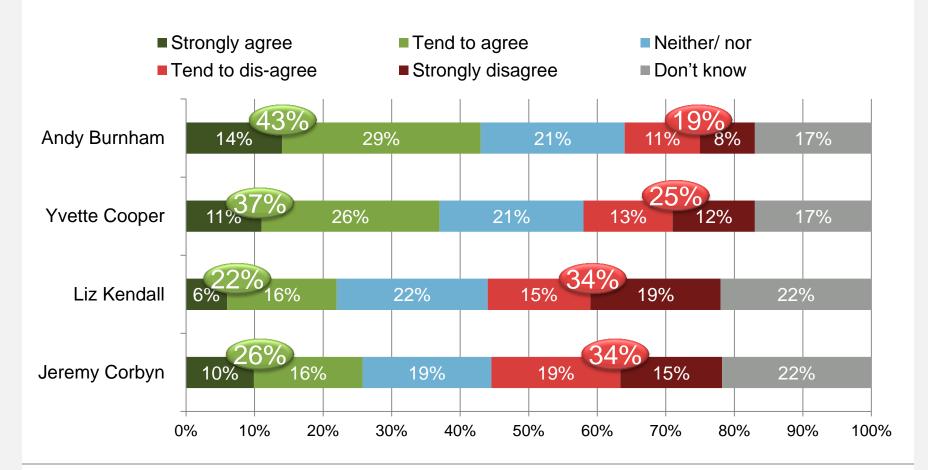


Base: 1,026 British adults 18+, 18th -20th July 2015



Future Prime Ministers? (among Labour Supporters)

ON BALANCE, DO YOU AGREE OR DISAGREE THAT... HAS WHAT IT TAKES TO BE A GOOD PRIME **MINISTER**



Base: 299 Labour supporters 18+, 18th -20th July 2015

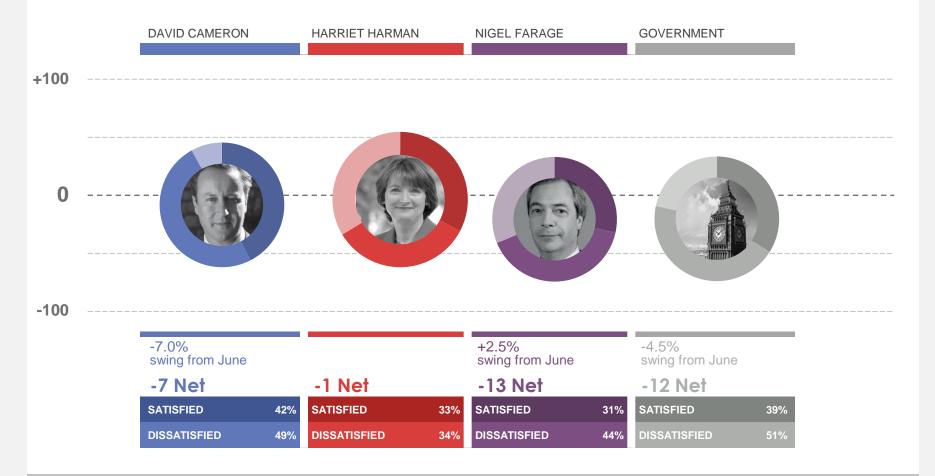


2015 SATISFACTION WITH THE GOVERNMENT AND PARTY LEADERS



HOW SATISFIED OR DISSATISFIED ARE YOU WITH THE WAY ... IS RUNNING THE COUNTRY / DOING HIS JOB AS PRIME MINISTER /ACTING LEADER OF THE LABOUR PARTY/LEADER OF UKIP?

8



Base: 1,026 British adults 18+, 18th –20th July 2015. Swing is calculated as the average of change in % "satisfied" and % "dissatisfied"

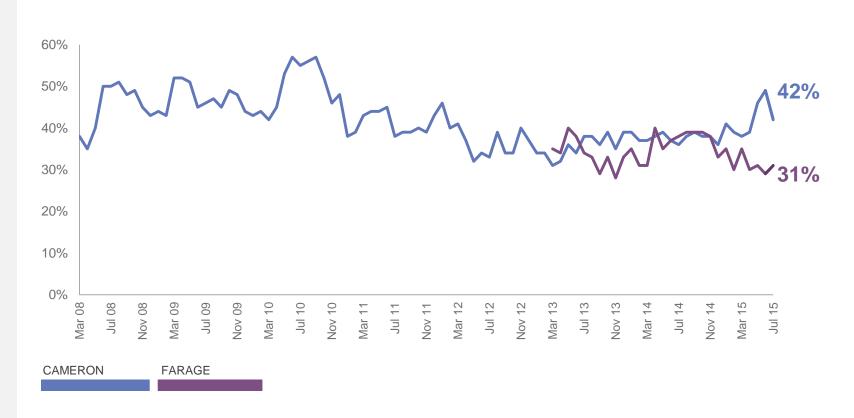


Satisfaction with Party leaders Feb '08 – July '15

HOW SATISFIED OR DISSATISFIED ARE YOU WITH THE WAY ... IS

9

RUNNING THE COUNTRY / DOING HIS JOB AS ... ?



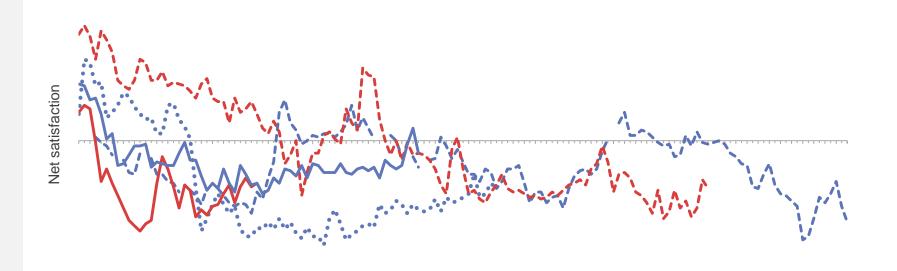
Base: c.1.026 British adults each month



HOW SATISFIED OR DISSATISFIED ARE YOU WITH THE WAY... IS DOING HIS / HER JOB

10

AS PRIME MINISTER?



Number of months from becoming Prime Minister

CAMERON BROWN MAJOR BLAIR THATCHER

Note: Data collected prior to February 2008 was collected via face-to-face methodology; data collected from February 2008 was via telephone

Base: c.1.026 British adults each month



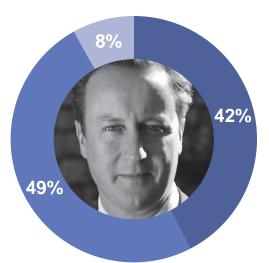
David Cameron (satisfaction)

ARE YOU SATISFIED OR DISSATISFIED WITH THE WAY DAVID CAMERON IS DOING HIS JOB

11

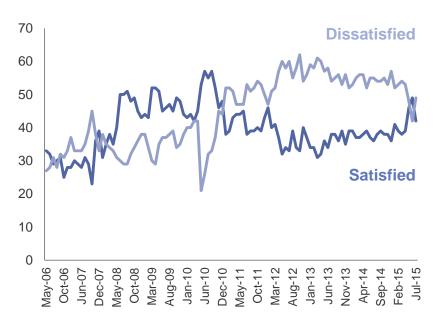
AS LEADER OF THE CONSERVATIVE PARTY/ AS PRIME MINISTER?

July 2015



SATISFIED	42%
DISSATISFIED	49%
DON'T KNOW	8%
Net = -7	

May 2006 - July 2015



Note: Data collected prior to February 2008 was collected via face-to-face methodology; data collected from February 2008 was via telephone

Base: 1,026 British adults 18+, 18th -20th July 2015



David Cameron (satisfaction among Tory supporters)

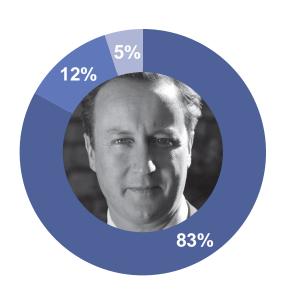
ARE YOU SATISFIED OR DISSATISFIED WITH THE WAY DAVID CAMERON IS DOING HIS JOB

12

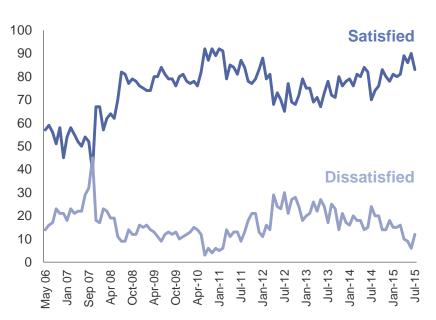
AS LEADER OF THE CONSERVATIVE PARTY/ AS PRIME MINISTER?

July 2015

May 2006 – July 2015



SATISFIED	83%
DISSATISFIED	12%
DON'T KNOW	5%
Net = +71	



Note: Data collected prior to February 2008 was collected via face-to-face methodology; data collected from February 2008 was via telephone

Base: 312 Conservative supporters 18+, 18th -20th July 2015



Harriet Harman (satisfaction)

ARE YOU SATISFIED OR DISSATISFIED WITH THE WAY HARRIET HARMAN IS DOING HER JOB

13

AS ACTING LEADER OF THE LABOUR PARTY?

July 2015

Labour supporters only



SATISFIED	33%
DISSATISFIED	34%
DON'T KNOW	34%
Net = -1	



SATISFIED	43%
DISSATISFIED	30%
DON'T KNOW	27%
Net = +13	

Base: 1,026 British adults; 299 Labour supporters 18+, 18th -20th July 2015



Nigel Farage (satisfaction)

ARE YOU SATISFIED OR DISSATISFIED WITH THE WAY NIGEL FARAGE IS DOING HIS JOB

14

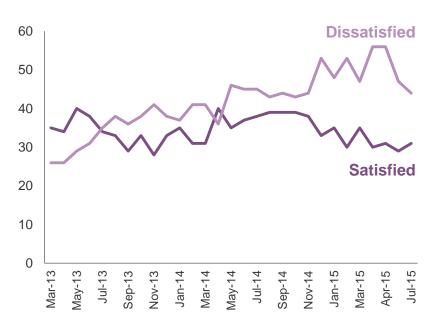
AS LEADER OF THE UNITED KINGDOM INDEPENDENCE PARTY?

July 2015



SATISFIED	31%
DISSATISFIED	44%
DON'T KNOW	25%
Net = -13	

March 2013 - July 2015



Base: 1,026 British adults 18+, 18th -20th July 2015



ARE YOU SATISFIED OR DISSATISFIED WITH THE WAY NIGEL FARAGE IS DOING HIS JOB

15

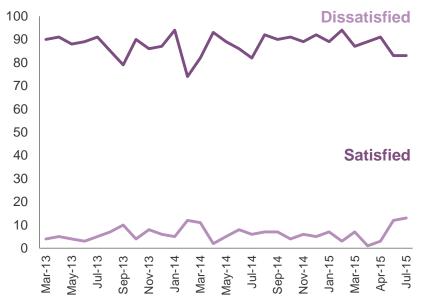
AS LEADER OF THE UNITED KINGDOM INDEPENDENCE PARTY?

July 2015



SATISFIED	83%
DISSATISFIED	13%
DON'T KNOW	3%
Net = +70	

March 2013 - July 2015



Base: 67 UKIP supporters 18+, 18th-20th July 2015



2015 ECONOMIC OPTIMISM



Economic Optimism Index

DO YOU THINK THAT THE GENERAL ECONOMIC CONDITION OF THE COUNTRY WILL

17

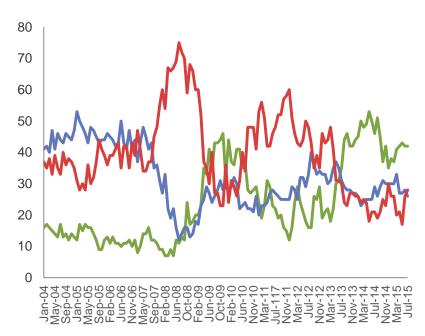
IMPROVE, STAY THE SAME OR GET WORSE OVER THE NEXT 12 MONTHS?

July 2015



IMPROVE	42%
STAY THE SAME	26%
GET WORSE	28%
DON'T KNOW	28% 4%

EOI = +14



Base: 1,026 British adults 18+, 18th -20th July 2015

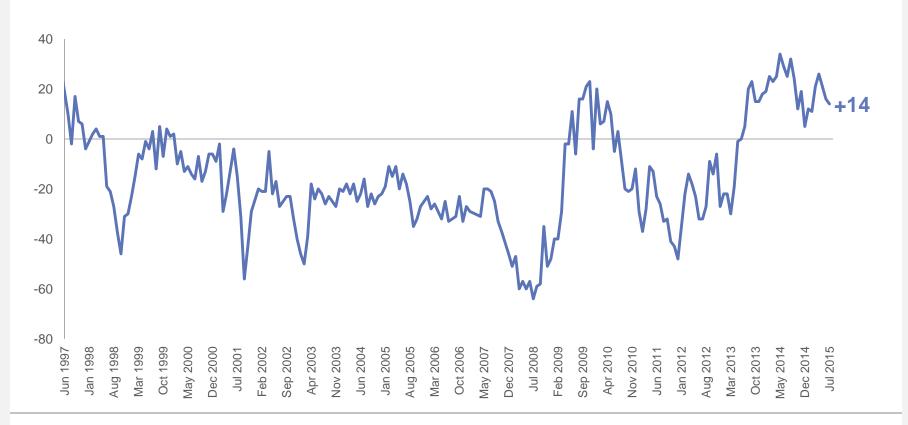


The Ipsos MORI Economic Optimism Index

DO YOU THINK THAT THE GENERAL ECONOMIC CONDITION OF THE COUNTRY WILL

18

IMPROVE, STAY THE SAME OR GET WORSE OVER THE NEXT 12 MONTHS?



Base: c.1.000 British adults each month



2015 FUTURE LEADERS?



Future Prime Ministers? – Conservative contenders

ON BALANCE, DO YOU AGREE OR DISAGREE THAT... HAS WHAT IT TAKES TO BE A GOOD PRIME MINISTER

Strongly agree Tend to agree Neither/ nor ■ Tend to dis-agree Strongly disagree ■ Don't know 52% **Boris Johnson** 11% 13% 19% 21% 6% 31% 23% 53% 20% George Osborne 7% 16% 15% 33% 8% 28% 42% 11% 21% 18% 17% Theresa May 7% 25%

53% Michael Gove 18% 18% 35% 16% 0% 10% 20% 30% 40% 50% 60% 70% 80% 90% 100%

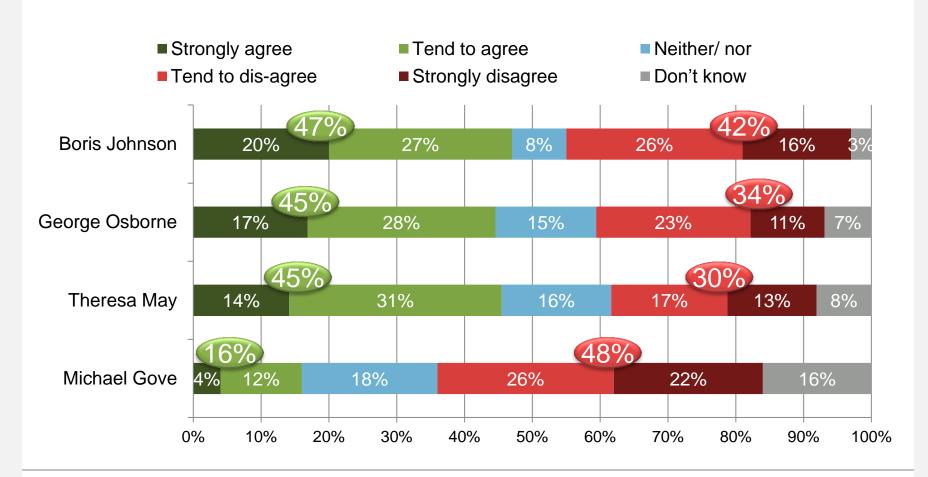
Base: 1,026 British adults 18+, 18th -20th July 2015



Future Prime Ministers? (among Conservative supporters)

ON BALANCE, DO YOU AGREE OR DISAGREE THAT... HAS WHAT IT TAKES TO BE A GOOD PRIME

21



Base: 312 Conservative supporters 18+, 18th -20th July 2015



2015 SUMMER BUDGET

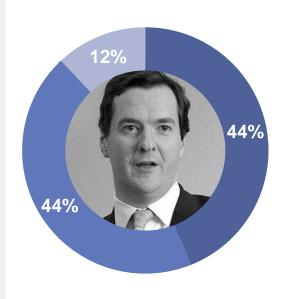


23

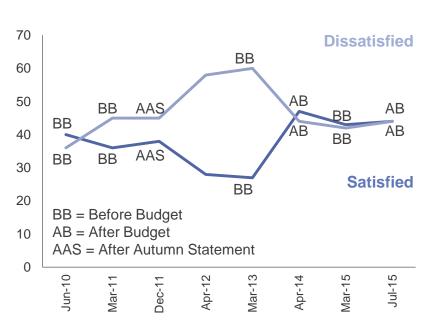
ARE YOU SATISFIED OR DISSATISFIED WITH THE WAY GEORGE OSBORNE IS DOING HIS JOB

AS CHANCELLOR OF THE EXCHEQUER?

July2015 June 2010 – July 2015



SATISFIED	44%
DISSATISFIED	44%
DON'T KNOW	12%
Net = 0	



Base: 1,026 British adults 18+, 18th -20th July 2015

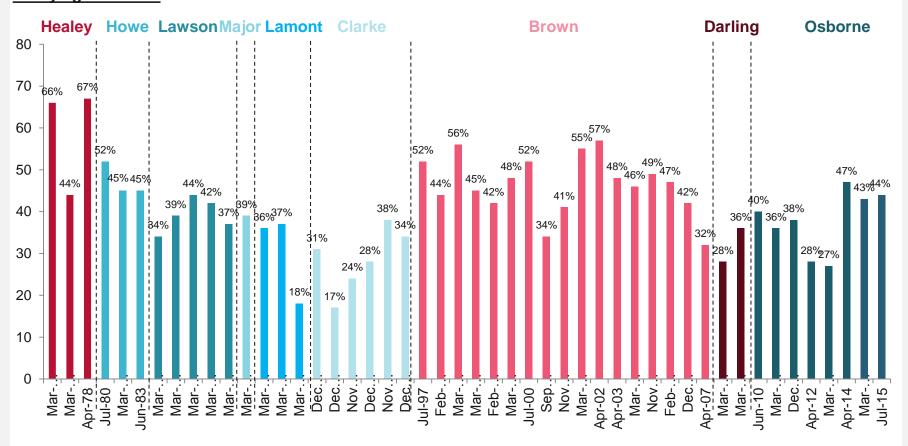


Satisfaction with chancellors – long term trend

ARE YOU SATISFIED OR DISSATISFIED WITH THE WAY XXX IS DOING HIS JOB AS CHANCELLOR OF THE EXCHEQUER?

24

% saying 'satisfied'



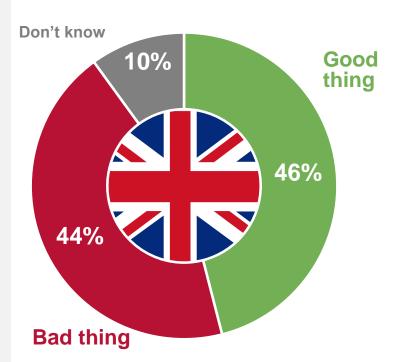
Base: c1,000 British adults aged 18+



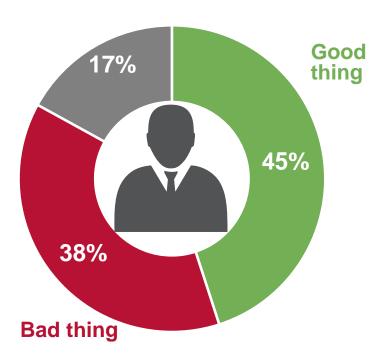
Summer Budget

AS YOU MAY KNOW, THE GOVERNMENT RECENTLY ANNOUNCED ITS SUMMER 2015 BUDGET LAST WEEK. FROM WHAT YOU KNOW OR HAVE HEARD, DO YOU THINK THE BUDGET PROPOSALS ARE A GOOD THING OR A BAD THING....?

...for the country



...for you personally



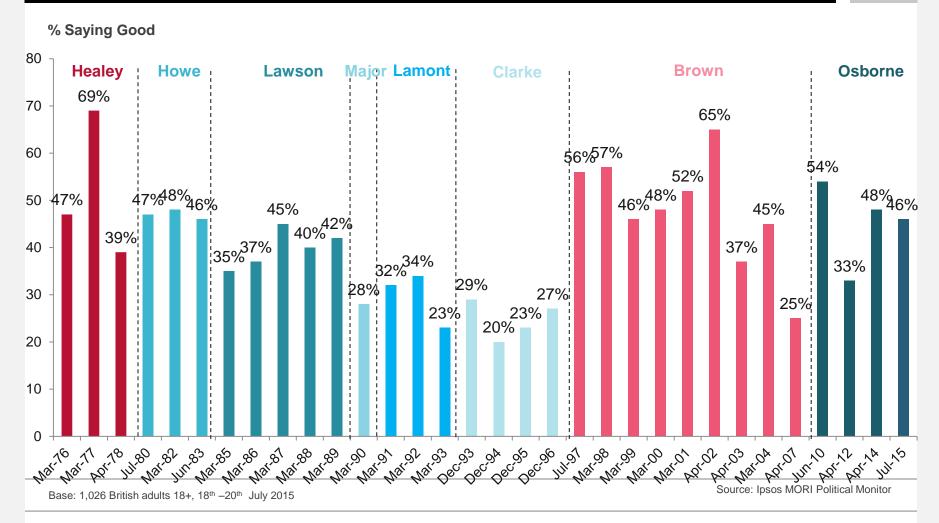
Base: 1,026 British adults 18+, 18th -20th July 2015



Is the 2015 budget seen as good for the country as previous ones?

AS YOU MAY KNOW, THE GOVERNMENT RECENTLY ANNOUNCED ITS SUMMER 2015 BUDGET LAST WEEK. FROM WHAT YOU KNOW OR HAVE HEARD, DO YOU THINK THE BUDGET PROPOSALS ARE A GOOD THING OR A BAD THING FOR THE COUNTRY?

26

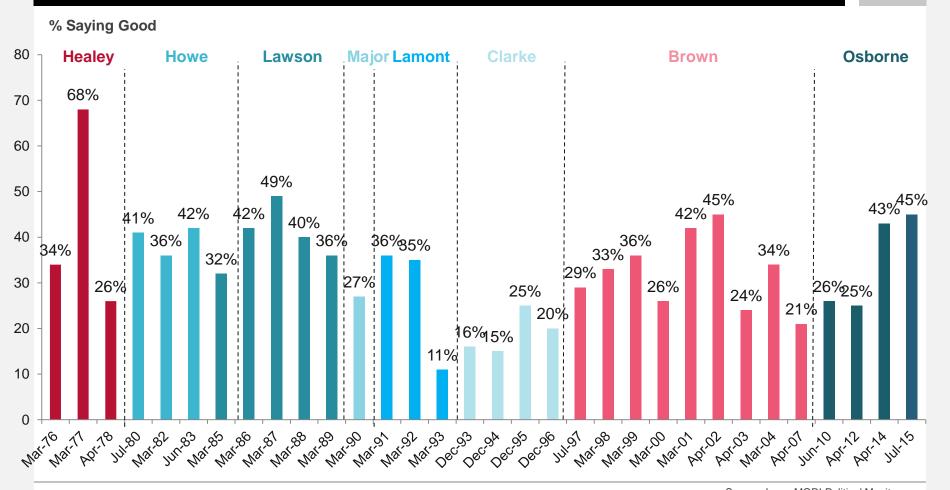




Is the 2015 budget seen as good for people personally as previous ones?

AS YOU MAY KNOW, THE GOVERNMENT ANNOUNCED ITS SUMMER 2015 BUDGET LAST WEEK. FROM WHAT YOU KNOW OR HAVE HEARD, DO YOU THINK THE BUDGET PROPOSALS ARE A GOOD THING OR A BAD THING FOR YOU PERSONALLY?

27



Base: 1,026 British adults 18+, 18th -20th July 2015



2015 AIRPORTS



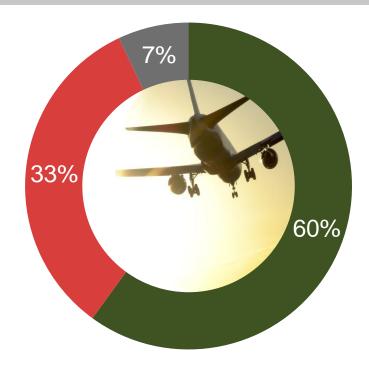
29

Support for increasing airport capacity

SOME PEOPLE SAY THAT BRITAIN'S AIRPORT CAPACITY SHOULD BE INCREASED IN THE NEXT FEW YEARS BY EITHER BUILDING A NEW AIRPORT OR EXPANDING EXISTING AIRPORTS. OTHER PEOPLE THINK IT SHOULD NOT BE INCREASED IN THE NEXT FEW YEARS. DO YOU THINK BRITAIN'S AIRPORT CAPACITY SHOULD OR SHOULD NOT BE INCREASED?

July 2015

- Britain's airport capacity should be increased
- Britain's airport capacity should not be increased
- Don't know



Base: 1,026 British adults 18+, 18th –20th July 2015 Source: Ipsos MORI

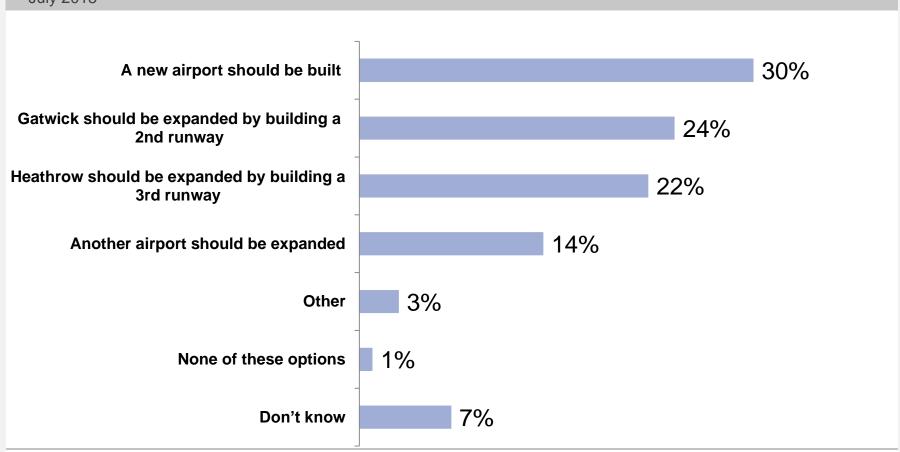


Airport expansion debate

AND WHICH ONE OF THE FOLLOWING DO YOU THINK IS THE BEST WAY OF INCREASING BRITAIN'S AIRPORT CAPACITY?

30

July 2015



Base: 635 saying airport capacity should be increased 18+, 18th -20th July 2015

Source: Ipsos MORI

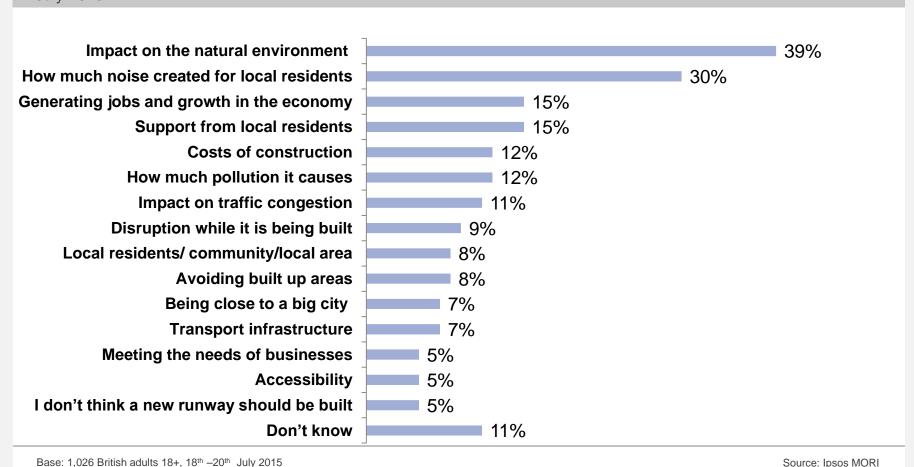


Considerations for new runway

WHEN DECIDING WHERE A NEW RUNWAY SHOULD BE BUILT, WHAT, IF ANY, ARE THE MOST IMPORTANT ISSUES THE GOVERNMENT SHOULD CONSIDER? WHAT ELSE?

31

July 2015



Base: 1,026 British adults 18+, 18th -20th July 2015

2015 CONSTITUTIONAL ISSUES



English votes For English laws

AS YOU MAY KNOW, SCOTLAND HAS ITS OWN PARLIAMENT WHICH MAKES DECISIONS ABOUT ISSUES SUCH AS HEALTH AND EDUCATION. THIS IS NOT THE CASE IN ENGLAND WHERE ALL ISSUES ARE DECIDED BY MPS FROM ACROSS THE UK IN THE HOUSE OF COMMONS.

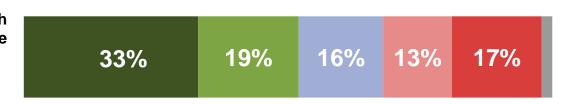
33

SPLIT SAMPLE BETWEEN STATEMENTS A AND B

TO WHAT EXTENT WOULD YOU SUPPORT OR OPPOSE SUCH A CHANGE? WOULD YOU.....

■ Strongly support ■ Tend to support ■ Neither support not oppose ■ Tend to oppose ■ Strongly oppose ■ Don't know

a) Some people think that Scottish MPs should not be allowed to vote in the House of Commons on issues that have no direct impact on people in Scotland



b) The Government has proposed that English MPs should be allowed a veto in the House of Commons on issues that only have an impact on people in England.



Base: A and B asked of half the sample. 513 British adults 18+, 18th -20th July 2015

Source: Ipsos MORI



