





INDEPENDENCE

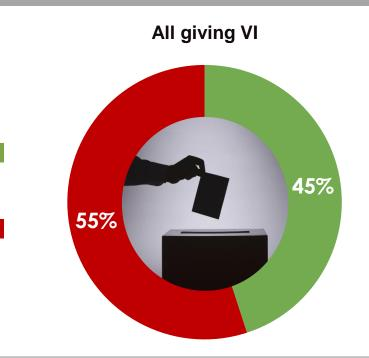


Support for independence (1)

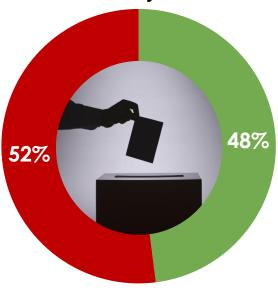


IF A REFERENDUM WERE HELD TOMORROW ABOUT SCOTLAND'S CONSTITUTIONAL FUTURE, HOW WOULD YOU VOTE IN RESPONSE TO THE FOLLOWING QUESTION:
SHOULD SCOTLAND BE AN INDEPENDENT COUNTRY?

ALL GIVING A VOTING INTENTION (VI)







Base: All giving voting intention = 914. All certain to vote = 831; Data collected among 1,000 Scottish adults 16+, $5^{th} - 11^{th}$ September 2016

Source: Ipsos MORI Scottish Public Opinion Monitor



YES

NO



1

IF A REFERENDUM WERE HELD TOMORROW ABOUT SCOTLAND'S CONSTITUTIONAL FUTURE, HOW WOULD YOU VOTE IN RESPONSE TO THE FOLLOWING QUESTION:
SHOULD SCOTLAND BE AN INDEPENDENT COUNTRY?

ALL RESPONDENTS

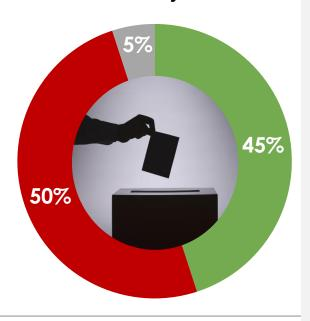
YES

NO



7% 41%

All certain/likely to vote



Base: All = 1,000. All certain to vote = 883; Data collected among 1,000 Scottish adults 16+, $5^{th} - 11^{th}$ September 2016

Source: Ipsos MORI Scottish Public Opinion Monitor




UNDECIDED/REFUSED



5

IF A REFERENDUM WERE HELD TOMORROW ABOUT SCOTLAND'S CONSTITUTIONAL FUTURE, HOW WOULD YOU VOTE IN RESPONSE TO THE FOLLOWING QUESTION: SHOULD SCOTLAND BE AN INDEPENDENT COUNTRY?

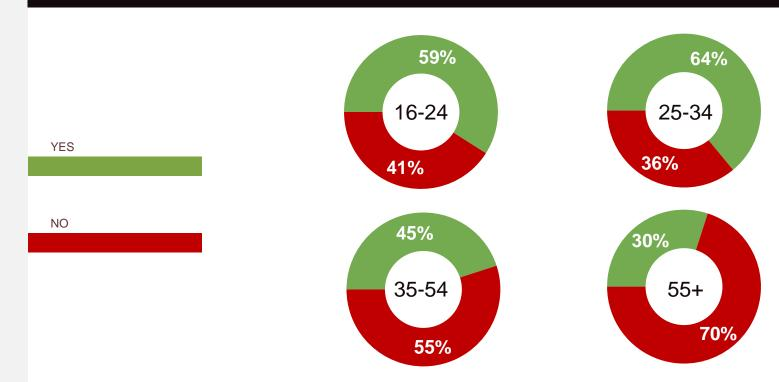


Base: All giving a voting intention = 914; Data collected among 1,000 Scottish adults 16+, $5^{th} - 11^{th}$ September 2016



ô

IF A REFERENDUM WERE HELD TOMORROW ABOUT SCOTLAND'S CONSTITUTIONAL FUTURE, HOW WOULD YOU VOTE IN RESPONSE TO THE FOLLOWING QUESTION: SHOULD SCOTLAND BE AN INDEPENDENT COUNTRY?



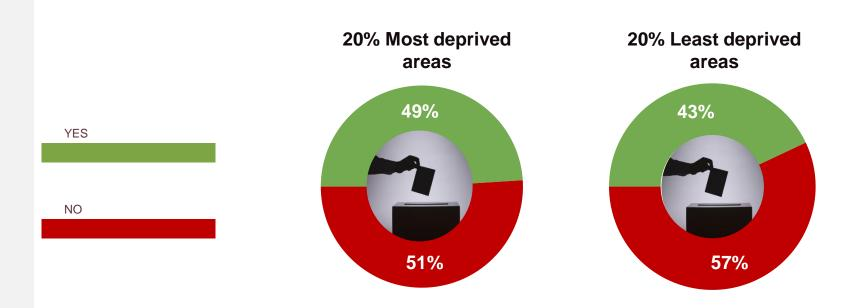
Base: All giving a voting intention = 914; Data collected among 1,000 Scottish adults 16+, 5th - 11th September 2016



Support by levels of deprivation



IF A REFERENDUM WERE HELD TOMORROW ABOUT SCOTLAND'S CONSTITUTIONAL FUTURE, HOW WOULD YOU VOTE IN RESPONSE TO THE FOLLOWING QUESTION:
SHOULD SCOTLAND BE AN INDEPENDENT COUNTRY?



Base: All giving a voting intention = 914; Data collected among 1,000 Scottish adults 16+, 5th - 11th September 2016

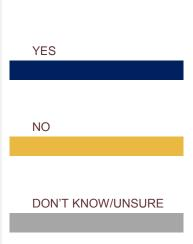


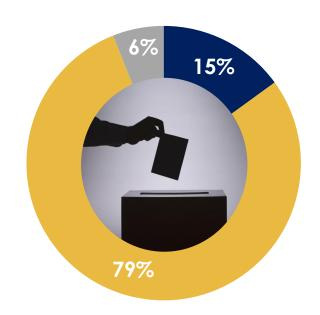
Did Brexit change your mind on independence?



8

AS YOU MAY KNOW, THE UK VOTED TO LEAVE THE EUROPEAN UNION IN A REFERENDUM HELD IN JUNE 2016. DID THIS EVENT CHANGE HOW YOU WOULD VOTE IN A FUTURE REFERENDUM ON SCOTTISH INDEPENDENCE OR NOT?





Base: 1,000 Scottish adults 16+, 5th - 11th September 2016

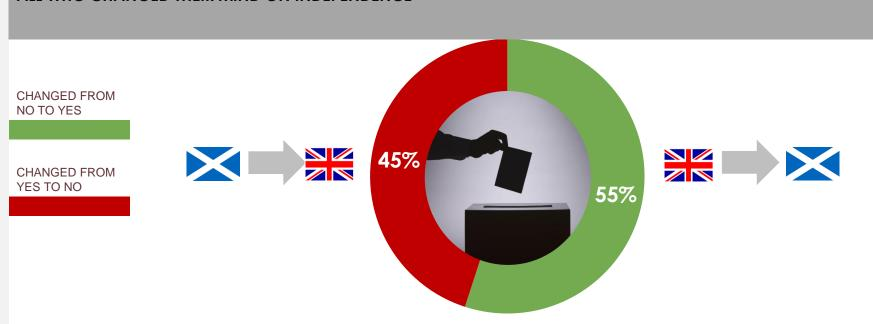




9

AS YOU MAY KNOW, THE UK VOTED TO LEAVE THE EUROPEAN UNION IN A REFERENDUM HELD IN JUNE 2016. DID THIS EVENT CHANGE HOW YOU WOULD VOTE IN A FUTURE REFERENDUM ON SCOTTISH INDEPENDENCE OR NOT?

ALL WHO CHANGED THEIR MIND ON INDEPENDENCE



Base: All who have changed their mind on independence = 141 Data collected among Scottish adults 16+, $5^{th} - 11^{th}$ September 2016

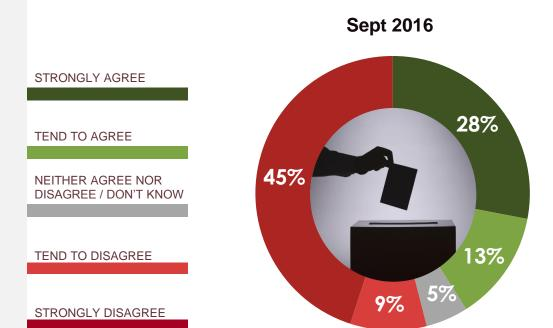


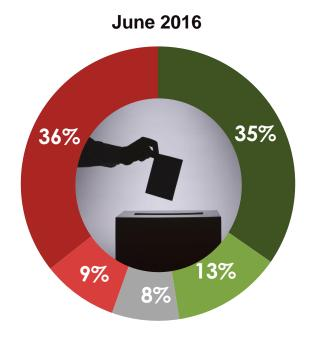
Support for Indyref2 being held has fallen



10

TO WHAT EXTENT DO YOU AGREE OR DISAGREE THAT THERE SHOULD BE ANOTHER REFERENDUM ON SCOTTISH INDEPENDENCE WITHIN THE NEXT TWO YEARS?





Base: September 2016 = 1,000; June 2016 = 1,000; Scottish adults 16+



'Yes' and 'No' voters are split on desire for Indyref2 Style News



TO WHAT EXTENT DO YOU AGREE OR DISAGREE THAT THERE SHOULD BE ANOTHER REFERENDUM ON SCOTTISH INDEPENDENCE WITHIN THE NEXT TWO YEARS?

YES AND NO VOTERS

STRONGLY AGREE

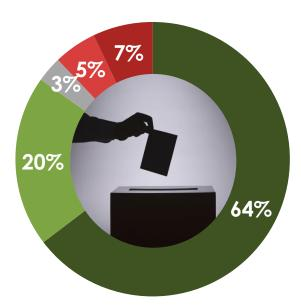
TEND TO AGREE

NEITHER AGREE NOR DISAGREE / DON'T KNOW

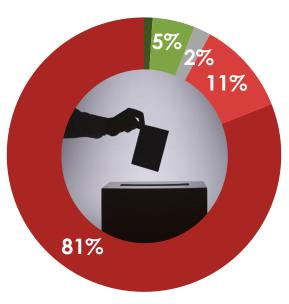
TEND TO DISAGREE

STRONGLY DISAGREE





No voters



Base: All Yes voters = 388; All No voters = 526; Scottish adults 16+, 5th - 11th September 2016





SATISFACTION WITH PARTY LEADERS

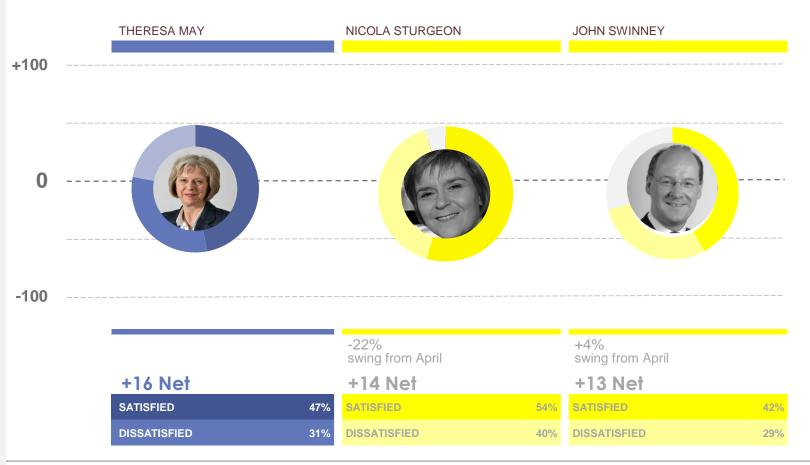


Satisfaction with Prime Minister, First Minister and Deputy First Minister



HOW SATISFIED OR DISSATISFIED ARE YOU WITH THE WAY ... IS RUNNING THE COUNTRY / DOING HIS/ HER JOB AS PRIME MINISTER / FIRST MINISTER/ DEPUTY FIRST MINISTER

13



Base: 1,000 Scottish adults 16+, 5th – 11th September 2016 Swing is calculated as the average of change in % "satisfied" and % "dissatisfied"

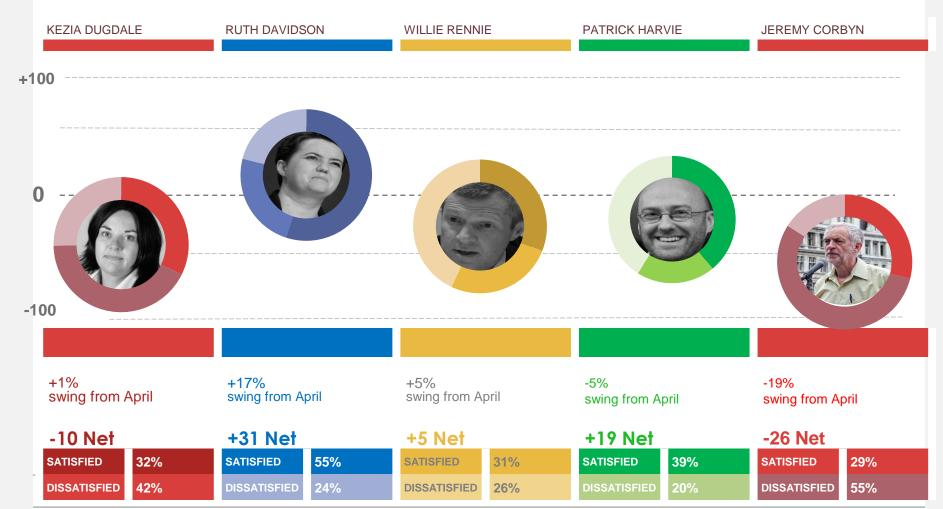




Satisfaction with Scottish party leaders

HOW SATISFIED OR DISSATISFIED ARE YOU WITH THE WAY ... IS DOING HIS/HER JOB AS LEADER OF THE XXXX PARTY?

14



Base: 1,000 Scottish adults 16+, 5th – 11th September 2016
Swing is calculated as the average of change in % "satisfied" and % "dissatisfied"

IDSOS MORI

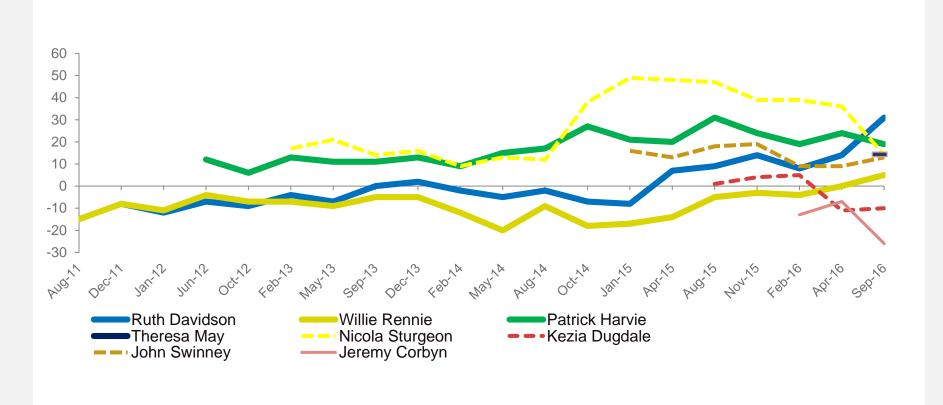




Net Satisfaction with party leaders trend

ARE YOU SATISFIED OR DISSATISFIED WITH THE WAY ... IS DOING HIS/HER JOB AS FIRST MINISTER/PRIME MINISTER/LEADER OF SCOTTISH LABOUR/THE SCOTTISH LIBERAL DEMOCRATS/THE SCOTTISH CONSERVATIVES?

15



Base: All . Data collected among c1,000 Scottish adults.





Technical details

This presents the topline results from Scotland.

Results are based on a survey of 1,000 respondents (adults aged 16+) conducted by telephone

Fieldwork dates: 5th – 11th September 2016

Data are weighted by: age, sex and working status using census data; tenure using SHS data; and public-private sector employment using Scottish Government Quarterly Public Sector Employment series data

Where results do not sum to 100%, this may be due to computer rounding, multiple responses, or the exclusion of "don't know" categories

Results are based on all respondents (1,000) unless otherwise stated.

Contact us:

Mark Diffley: mark.diffley@ipsos.com; 0131 220 5699

